

Rajshree Polypack Limited

MFG of Plastic Rigid Sheets & Thermoformed Packaging Products

Regd Office.: Unit No.503-504, Lodha Supremus, Road No. 22, Near New Passport Office, Wagle Estate, Thane (W) - 400604. India.

■ Tel. No.: + 91-22 25818200 | ™ Fax No.: + 91-22 25818250 | E-mail : info@formpack.co.in | √ website: www.rajshreepolypack.com

CIN: L25209MH2011PLC223089

To, Date: July 1, 2021

National Stock Exchange of India Limited, Exchange Plaza, C-1, Block G, Bandra Kurla Complex, Bandra (E), Mumbai - 400051

Symbol: RPPL

Dear Sir/Madam,

Sub: Investor Presentation for half and financial year ended March 31, 2021

Pursuant to Regulation 30 of Securities Exchange Board of India (Listing Obligations and Disclosure Requirements) Regulations, 2015, please find enclosed Investor Presentation dated July 1, 2021.

A copy of the said presentation is also hosted on the Company's website at www.rajshreepolypack.com.

This is for your information and record.

Thanking you,
Yours truly,
FOR RAJSHREE POLYPACK LIMITED

Mitali Rajendra Shah (Company Secretary & Compliance Officer)

Place: Thane Encl:-a/a

Unit I: Plot No. 32 & 33, Silver Industrial Estate, Bhimpore, Daman-396210 (U.T.) India.

Unit II: Plot No. 370/(2) & (3), Village-Kachigam, Vapi-Daman Road, Daman-396210 (U.T.) India.

Unit III: Survey No. 184/1 (39), Panchal Udyog Nagar, Village- Bhimpore, Nani Daman-396210 (U.T.) India.



RAJSHREE POLYPACK LIMITED



Investor Presentation FY 2020-21

SAFE HARBOR



This presentation and the accompanying slides (the "Presentation"), which have been prepared by Rajshree Polypack Limited (the "Company"), have been prepared solely for information purposes and do not constitute any offer, recommendation or invitation to purchase or subscribe for any securities, and shall not form the basis or be relied on in connection with any contract or binding commitment whatsoever. No offering of securities of the Company will be made except by means of a statutory offering document containing detailed information about the Company.

This Presentation has been prepared by the Company based on information and data which the Company considers reliable, but the Company makes no representation or warranty, express or implied, whatsoever, and no reliance shall be placed on, the truth, accuracy, completeness, fairness and reasonableness of the contents of this Presentation. This Presentation may not be all inclusive and may not contain all of the information that you may consider material. Any liability in respect of the contents of, or any omission from, this Presentation is expressly excluded.

This presentation contains certain forward-looking statements concerning the Company's future business prospects and business profitability, which are subject to a number of risks and uncertainties and the actual results could materially differ from those in such forward-looking statements. The risks and uncertainties relating to these statements include, but are not limited to, risks and uncertainties regarding fluctuations in earnings, our ability to manage growth, competition (both domestic and international), economic growth in India and abroad, ability to attract and retain highly skilled professionals, time and cost overruns on contracts, our ability to manage our international operations, government policies and actions regulations, interest and other fiscal costs generally prevailing in the economy. The Company does not undertake to make any announcement incase any of these forward-looking statements become materially incorrect in future or update any forward-looking statements made from time to time by or on behalf of the Company.

Company Overview



Business Overview

With almost 2 decades of experience in plastic packaging industry, we are one of the leaders in manufacturing of Rigid Plastic Sheets and Thermoformed Packaging Products

- ❖ 3 manufacturing facilities at Daman, Equipped with state-of-the-art machinery with annual extrusion capacity of over 14,200 MT and thermoforming capacity of over 7,220 MT with more than 135 products
- Products range includes packaging for dairy industry, food and beverages, bakery and confectionaries, trays for sweet and snacks, punnets for fruits and vegetables, electronic packaging, etc.
- Strive to ensure excellent shelf visibility with various decorations/design options like printing and sleeving
- In rigid packaging we offer sheets of PP/APET/GPET/HIPS, which are sold for 'form filled sealed' (FFS) application, for box making & vacuum forming applications
- ❖ First in the Industry in India to manufacture Rigid Barrier Packaging Products with completely integrated facility under one roof using state-of-the-art European Machinery
- **Section** BRC certified for **Global Standards for Packaging and packaging Materials**

Financial Snapshot

(₹ Lakhs)

					(\ Lakiis)
Fiscals	2021	2020	2019	2018	2017
Turnover	12,707.22	12,571.98	12,501.37	11,232.73	9,506.03
Y-O-Y Growth	1.08%	0.56%	11.29%	18.16%	0.03%
EBITDA	2,038.11	1,996.82	2,116.99	2,119.00	2,145.59
EBITDA Mgn	16.04%	15.88%	16.93%	18.86%	22.57%
PAT	881.86	926.00	1,050.93	955.77	826.40
PAT Mgn	6.94%	7.37%	8.41%	8.51%	8.69%

Annual capacity

Fiscals	2021	2020	2019	2018	2017
Extrusion (in MT)	10,200*	10,200	10,200	10,200	10,200
Thermoforming (in MT)	5,220*	5,220	4,320	4,320	4,320
Printing (pieces in Lakhs)	6,200	6,200	6,200	5,148	5,148
Sleeving (pieces in Lakhs)	1,275	1,275	1,275	1,275	825

^{*} Company has added additional capacities (extrusion 4,000 MTPA and thermoforming 2,000 MTPA) for commencement of product trials in March 2021. However, commercial production commenced in June 2021

Business Evolution



First in India to Successfully manufacture Rigid Barrier Products, with Packaging integrated facility under one roof, for enhanced shelf life of food products using state-ofthe-art European technology

2021

Converted to **Public Limited** Company

2017

 Converted Pvt Ltd Co.

 Co-developed packaging for prominent beverage manufacturers

2013

confectionery brands

Commenced commercial

with Factory Unit - II

Co-developed packaging

operations in Daman

for one of the major

2018

○ Crossed ₹100 Crores in turnover

Raised ~₹39 Crores through IPO and Pre-IPO with Shares listed on NSE EMERGE

2011

2012

Commenced commercial operations in with Daman Factory Unit – I

2004

Incorporated

firm

as partnership

2003

Received Equity Investment Wifag Holding

Daman Factory Unit - III Crossed installed capacity of 10,000 MT per annum for

sheet extrusion

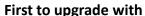
from Polytype AG, Switzerland

2016 Commenced

commercial operations in with

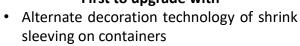
Technology Upgradation





- sleeving on containers
- Fully automated 8-colour printing machine in dry offset with Swiss technology in the Indian market
- High-tech extrusion machines for plastic rigid sheets with Italian technology
- machine with German technology

2011 - 2015



- Completely integrated solution under one roof i. e. Extrusion, Forming, Printing, Sleeving
- 3-Station fully automated vacuum forming



2016 - 2020

Maintaining thrust for technology with

- · Fully automated sleeving machine with indigenous technology
- Obtained CIPET approval for Bio-**Degradable PLA Products**
- Obtained License from CPCB for production of compostable Products
- Setting up of Solar panels at Unit II with installed capacity of 135 KW

2021 - onwards

Focused on remaining first with

- Successful commencement of manufacturing of Rigid Barrier Packaging Products, with integrated facility under one roof, for enhanced shelf life of food products using state-of-the-art European technology
- In advance stage of consolidation and modernization of Unit I & Unit III

2004 - 2010

technology in the Indian market

One of the early ones to introduce

• 6-Colour printing in dry offset in Indian

thermoforming

automated

machines with German technology

Fully automated 6-colour printing

machine in dry offset with Swiss

market

• Fully

Products



Our business and products

Packaging is a vital communicator with the consumer as it plays major role in giving a distinctive look and preserving the flavors and hygiene of the products while also protecting the contents

- o Rigid plastic packaging products (along with lids) in various shapes and sizes.
- o Diversified range of products that cater to the dairy, beverages, food, FMCG, QSR, retail, pharmaceuticals and the electronics sector
- We produce rigid plastic sheets of PP / APET / GPET and HIPS, which are sold for 'form filled sealed' (FFS) application, for box making and for vacuum forming applications
- We are ready to produce environment friendly packaging products
- o Barrier Packaging Products for enhanced shelf life of food





Plastic Rigid Sheets



End Use

- FFS Form, Filled, Sealed Application
- Electronic Packaging
- Textile Packaging
- Displays
- Stationary Packaging
- Industrial Packaging
- Pharmaceutical Packaging

















Rigid Packaging Products



End Use

- Yoghurt
- Ice Cream, Butters and Spreads
- Juice & Beverages Packing
- Bakery, Chocolate and Confectionery
- Online Food Delivery

















Barrier Packaging Products



End Use

- Ethnic Sweets
- Snacks
- o Pet Food
- Ready-to-Eat Meal
- Dry Fruits
- Fruits & Vegetable
- Baby Food
- Dairy Products

















Our Esteemed Customers









































































Financial Analysis



Profit & Loss Statement

(₹ Lakhs)

Fiscals	H2FY21	H1FY21	H2FY21 vs. H1FY21	H2FY20	H2FY21 vs. H2FY20	FY21	FY20	Y-o-Y
Revenue from operations	7,672.52	5,034.70	52.39%	5,799.67	32.29%	12,707.22	12,571.98	1.08%
Operating Profit	1,637.74	1,213.08	35.01%	1,244.42	31.61%	2,850.82	2,775.76	2.70%
Operating Profit Margin %	21.35%	24.09%		21.46%		22.43%	22.08%	
EBIDTA	1,205.09	833.02	44.67%	804.93	49.71%	2,038.11	1,996.82	2.07%
EBIDTA Margin %	15.71%	16.55%		13.88%		16.04%	15.88%	
PAT	532.19	349.67	52.20%	366.30	45.29%	881.86	926.00	-4.77%
PAT Margin %	6.94%	6.95%		6.32%		6.94%	7.37%	
Earning Per Shares (EPS) (₹)	4.74	3.11	52.20%	3.26	45.29%	7.85	8.24	-4.77%

Financial Analysis

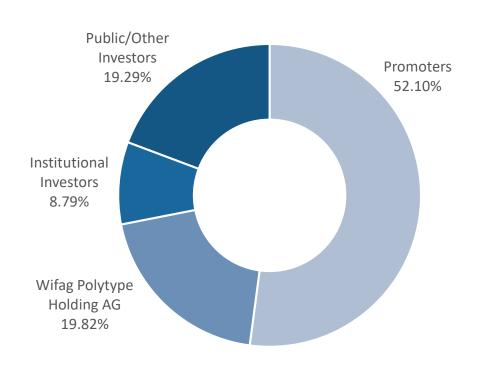


Balance Sheet

(₹ Lakhs)

Fiscals	FY21	FY20	FY19	FY18
Shareholders' Funds	10,813.94	10,044.42	9,186.14	4,698.44
Long-term borrowings	213.92	194.54	730.81	1,384.88
Non-current Liabilities	540.64	467.80	1,091.87	1,820.60
Fixed Assets (Gross)	12,675.65	8,231.24	7,395.67	6,868.24
Fixed Assets (Net)	8,293.68	4,566.17	4,436.70	4,462.81
Other Non-current Assets	168.58	208.90	213.16	395.97
Operational Working Capital	3,410.33	2,650.14	2,408.91	2,021.14
Net working capital (Exc cash and bank balance)	123.37*	2,658.98	2,113.19	1,331.00
Cash and Bank Balance	2,534.34**	2,680.34	3,496.69	329.26

Shareholding Pattern – 31st Mar 2021



^{*} Includes creditors for capital goods amounting to ₹ 2,185.81 lakhs (covering ₹2,112.18 lakhs to whom letter of credit has been issued)

^{**} Includes FD balance of ₹2,154.00 lakhs pledged with bank against Letter of credit issued to creditors for capital goods

Operational Analysis



Sales



H1 FY 20

H2 FY 20

■ Plastic Rigid Sheet ■ Others

H1 FY 21

H2 FY 21

0%

H1 FY 19

H2 FY 19

■ Thermoformed products

Ratio Analysis

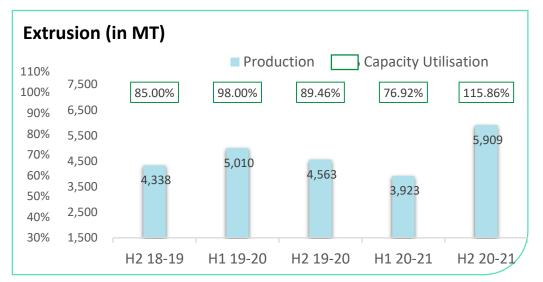
Fiscals	FY21	FY20	FY19	FY18
Debtors Turnover (Days)	78.75	66.22	60.65	66.44
Creditors Turnover (Days)	58.55	43.29	43.92	58.48
Fixed Assets To Turnover (X)	1.52*	2.72	2.82	2.52
Inventory Turnover (Days)	96.37	60.77	60.47	57.11
Debt Equity Ratio	0.15	0.08	0.16	0.44
Debt EBITDA Ratio	0.82	0.42	0.71	0.97
Interest Coverage Ratio	13.17	9.19	7.62	6.64

^{*} Seen lower due to capitalization of expansion project in March 2021

Operational Analysis



Capacity Utilization



Production

80.40%

249

H2 19-20

96.45%

299

H1 19-20

Printing (pieces in Mn)

75.16%

233

H2 18-19

375

300

225

150

75

100%

90%

80%

70%

60%

50%

40%

30%



Capacity Utilisation

97.05%

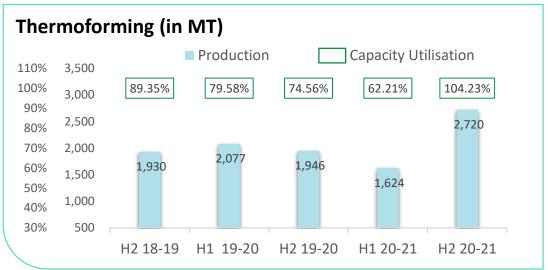
301

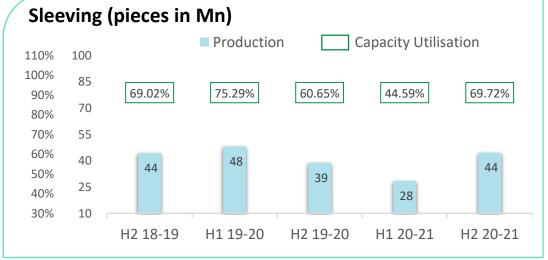
H2 20-21

54.30%

168

H1 20-21





Capital Investment



Fixed Assets - FY21

(₹ Lakhs)

Fiscals	Unit II (Extension)	Others	Total	
Leasehold Property	629.21	-	629.21	
Plant And Machinery	3,502.26	54.49	3,556.75	
Other Assets	107.58	150.87	258.45	
Total	4,239.05	205.36	4,444.41	

Sources of Funds - FY21

(₹ Lakhs)

Sources of Funds	Unit II (Extension)	Others	Total
IPO Proceeds	3,175.44	-	3,175.44
Internal Accruals	1,063.61	205.36	1,268.97
Grand Total	4,239.05	205.36	4,444.41

On-going Project

(₹ Lakhs)

Consolidation and	
Modernization of Unit I	~1,500.00
and Unit III	

Sources of Funds

Sources of Funds	₹ Lakhs	
Term Loan from Banks	1,100.00	
Internal Accruals	~400.00	
Grand Total	~1500.00	

Latest Developments







Product Development

- Successfully developed barrier trays for Ready-to-Eat meals for one of the top industrial houses in India
- Successfully developed Rigid sheets for MAP and Retort application
- Introduced ~15 new products of different designs for snacks, bakeries and sweet segments



Capacity Expansion

- Implementation of Unit II (extension) complete. Commercial production commenced from June 2021
- Consolidation & modernization of Unit I & Unit III in progress; Expected to be complete by Jan 2022
 - Will help in reducing cost of manufacturing
 - Capacity enhancement by ~15% of current combined capacity of Unit I and Unit III



Sustainability

Tied-up with Rapidue Technologies Private Limited for waste collection & recycling and meeting Extended Producer's Responsibility requirements

Infrastructure





EXTRUSION

THERMOFORMING

PRINTING & SLEEVING














Factory Units



Plot No. 370/2(3), near PSL, Vapi Road, Village Kachigam, Daman-**Factory Unit II** 396 210 Survey No. 37/2, Plot No. 32 and 33, Survey no. 370/2(2), near PSL, **Factory Unit II** Silver Industrial Estate, Village **Factory Unit I** Vapi Road, Village Kachigam, (Extension) Bhimpore, Daman- 396 210 Daman- 396 210 Survey no. 860 (26/3/P8) and 781 Survey No. 184/1 (39), Panchal (26/3/P6), Village Manda, Sarigam, Factory Unit I (new) **Factory Unit III** Industrial Estate, Village Umbergaon, Valsad, Gujarat – 396 (Under Development) Bhimpore, Daman - 396 210 155


Factory Unit II (Extension) - Daman
















Factory Unit I (New) (Under Development) - Sarigam











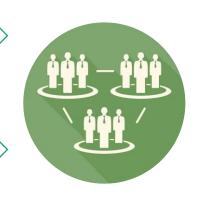
Commitment to Environment



Manufacturing facility well equipped to produce PLA and Compostable products as per market demand

Increasing focus on environment friendly recyclable products

Installed solar panels with initial capacity of 135 KW as first step towards renewable energy



Tied-up with Rapidue Technologies Private Limited for waste collection & recycling and meeting Extended Producer's Responsibility requirements

Board of Directors





Mr. Ramswaroop Thard - Chairman & Managing Director

- Bachelors of Engineering, Pune University having experience of 24+ years in plastic industry
- Plays pivotal role in strategy, business development, sales and finance



Mr. Naresh Thard – Joint Managing Director

- Experience of 22+ years in plastic industry with strong technical strength in packaging domain
- Instrumental in growth of the Company since inception with focus on manufacturing, marketing and support functions



Mr. Anand Sajjankumar Rungta – Executive Director

 Bachelors of Commerce with experience of 8+ years in manufacturing, trading, import and export, textile, transportation, commission agency of plastic items and other products



Mr. Alain Berset - Non-Executive Nominee Director

 Mechanical Engineer from E'ole d'ingénieurs de Fribourg, MBA from Haute Ecole de Gestion de Fribourg & Bern having experience of 23+ years



Mr. Praveen Bhatia - Non-Executive Independent Director

 Chartered Accountant with experience of 26+ years in issue management, merger & amalgamations, foreign collaborations, project consultation, loan syndication, audit, taxation and investment advisory



Mr. Pradeep Kumar Gupta – Non-Executive Independent Director

 Mechanical Engineer & PGD - Industrial Management, Operations Research having 39+ years of experience in Plant Operations, Business & Market Development and Client Relationship Management



Mr. Rajesh Murarka - Non-Executive Independent Director

 Chartered Accountant with experience of 25+ years in debt syndication, debt structuring/ re-structuring and debt advisory services



Mrs. Sangeeta Sarin - Non-Executive Independent Director

 MBA, YWCA Delhi; PGD in Insurance Management, Pondicherry University; Diploma in Scientific Vaastu Consultancy, Design Gurukul – Delhi. Has 21+ years of experience

Key Managerial Personnel





Mr. Arun Bhalerao – Product and Business Development Head

- M. Sc., Polymer Technology, having 40+ years of experience in Packaging Industry
- Area of expertise include R&D, production, product development, business development & marketing



Mr. Pradeep Kumar – Marketing and Sales Head

- PG-PPT and GDP from CIPET, having 26+ years of experience in field of packaging, operations and business development
- Has served many Companies across pharmaceuticals and food industry including Cadbury, General mills & Park-Davis/ Pfizer



Mr. RS Nair - HR and Administration Head

 Masters in HRM having 26+ years of experience in office administration and HR across industries including pharmaceuticals, polymer, paper and plastic



Mr. Sunil Sharma - Chief Financial Officer

- Looks after accounting and financial matters of the Company
- Has 16+ years of experience in fields of finance & accounting, administration, planning & execution and marketing



Ms. Mitali Shah – Company Secretary and Compliance Officer

- Member of Institute of Company Secretaries of India
- Associated with RPPL since Jan'18, having ~4 years of experience in corporate laws compliance

Board of Advisors





Mr. V Balaji, Technical Advisor

- Aged 63 years, has 42+ years of experience across printing, lamination and cast PP film industry
- Carries hands-on technical knowledge of all kinds of Flat tube laminate
- Has also worked on production of barrier PE films (Nylon EVOH, Nylon PE and EVOH PE), used for non foil tube laminates in various thickness namely from 275 to 400 Mic

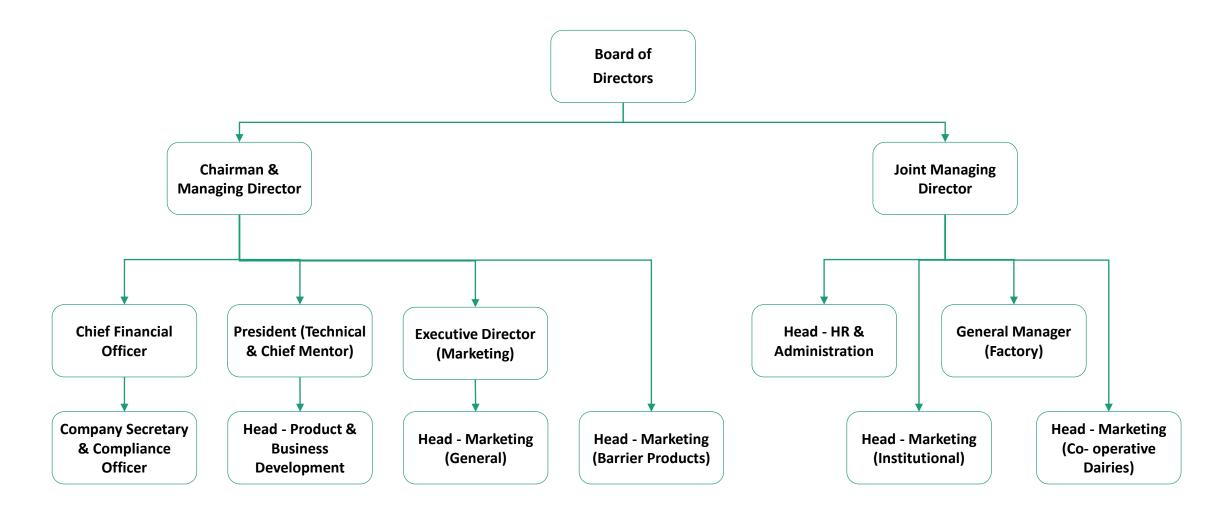


CA Saurabh Agarwal, Strategic Advisor

- Seasoned professional with over 17 years of experience across business verticals including planning and implementing innovative strategies
- Though a finance professional, his area of expertise covers all aspects of business activity be it marketing, admin, HR etc which play a vital role in success of any business enterprise

Management Organization Structure





Our Strengths



Strategically Located Manufacturing Units

Efficient Working capital management

Experienced management team

Relatively insulated against seasonality

Strong customer relationships with various industry players

resources management with strict quality control standards

Efficient infrastructure and

STRENGTHS

Consistent track record of organic growth

Product innovation and Development

Adaptation to new technologies

Industry Overview



Global Industry

- Global rigid plastic packaging market, estimated at USD 228.7 billion in 2020, is projected to grow to USD 313.5 billion by 2027 at a CAGR of 4.6% during 2020 - 2027
- In volume terms, global rigid plastic packaging consumption is projected at 58.6 MMT in 2019 and is forecast to grow during 2019–2024 at an annual rate of 3.5% to 69.8 MMT
- Global Food and Beverages market is expected to grow from \$5,838.8 billion in 2020 to \$6,196.15 billion in 2021 at a CAGR of 6.1% and is forecast to reach \$8,163.61 billion by 2025. Rigid packaging plays a key role in food and beverage industry as these packaging materials provide longer shelf life to food products
- Asia Pacific led the market with a revenue share of over 42% in 2020. Asia Pacific dominates the global rigid plastic packaging market

Indian Industry

- Market size of the country's packaging industry is expected to touch \$204.81 billion by FY25 on account of rising population and income levels
- India rigid plastic packaging market stood at around \$7.7 billion in 2018 and is projected to grow at CAGR of 10.8% to reach \$14.4 billion by 2024
- According to the Indian Institute of Packaging (IIP), the packaging consumption in India has increased by 200% in the past decade,
 rising from 4.3 kg per person per annum (pppa) to 8.6 kg pppa





Contact Info

Rajshree Polypack Limited

Registered Address:

#503-504, Lodha Supremus, Building No.1

5th Floor, Road No. 22, Near New Passport Office, Wagle Estate, Thane (W) – 400 604. India

Corporate Address:

#502, Lodha Supremus, Building No.1, 5th Floor, Road No. 22, Near New Passport Office, Wagle Estate, Thane (W) – 400 604. India

Board: +91-22 2581 8200 **Fax:** +91-22 2581 8250

Email: info@formpack.co.in marketing@formpack.co.in