P. E. Analytics Limited

(Formerly known as P.E. Analytics Private Limited) Reg office: D-4, Commercial Complex, Paschimi Marg, Vasant Vihar, New Delhi-110057, India CIN: L70102DL2008PLC172384, Tel: 91-11-26152801, Fax: 91-11-26152800, <u>www.propequity.in</u> PROPEQUITY CREATING INVESTOR INTELLIGENCE

The Manager-Listing National stock Exchange of India Limited Exchange Plaza, Plot No.C-1, G-Block Bandra Kurla Complex, Bandra (East) Mumbai-400051 Symbol-PROPEQUITY 18.08.2022

Dear Sir,

Sub: Announcement under Regulation 30 of Securities and Exchange Board of India (Listing obligations and disclosure requirements) regulations, 2015.

In accordance with the Regulation 30 of SEBI (Listing Obligations and Disclosure Requirements) Regulations 2015, we enclose herewith Investor Presentation - Key Highlights (Quarter 1st April 2022 – 30^{th} June 2022) released by the company. Further, pursuant to regulation 46 of SEBI (Listing Obligations and Disclosure Requirements), the aforesaid information is also available on the website of the company i.e www.propequity.in.

This is for your information and records.

Thanking you, For **P. E. ANALYTICS LIMITED**



Encl: Investor Presentation



PROPEQUITY CREATING INVESTOR INTELLIGENCE

Presented by

P.E. Analytics Ltd.

Month: August 2022

Investo Presenteion

Q1 2022 (01st April 2022 to 30th June 2022)



Samir Jasuja Founder & CEO





About Us

Our Motto: Creating Investor Intelligence



PropEquity: A Real-Estate Data Analytics Platform

P.E.Analytics Ltd: India's Largest and Most **Comprehensive Business Intelligence company for** real estate, using cutting edge technology

- it's subsidary.
- 44 Indian cities.
- and Developers.

• The company provides real estate data, analytics, market research reports on its platform for a yearly subscription fees.

• The company has a total of **200+ employees** on its rolls, including

• Over 168 months of catalogued month-on-month data across

• Key Clients: Real Estate PE Funds, REITs, Banks, Financial Institutions, NBFCs, Equity Research Firms, Construction Industry

• Over 70 Cr of investments have been made in data and technology over the years, we continue to invest over 6 Cr a year in keeping our data, analytics and technology updated.

Our Services

Catering to Business to Business Customers



Real Estate Bussiness Intelligence

Subscription-based data analytics platform to aid in decision making process


Research & Consulting

Customized Research: Development of Feasibility Studies, Demand Assessment, Financial Models, Project Benchmarking

Collatoral Risk

Management

Retail Valuation Services, Project Monitoring, Approved Project Finance, Construction Delays, Builders Track Record, Market & RiskAnalysis









Our Clientele

- Private Equity Funds, Real Estate Developers, REITs, Banks, Financial Institutions, Construction Industry Players, NBFCs, Mortgage Lenders
- 150+ Clients (80% Retention)







Integrity and good conduct are central to our culture and approach to risk management. We aim to comply with both the spirit and letter of the tax law.

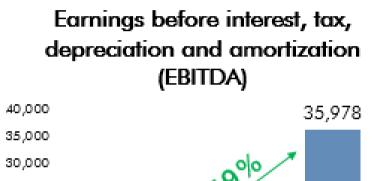
Key Highlights Q1 2021 to Q1 2022 (Y-o-Y basis)

50,000 44.306 45,000 40,000 35.506 35,000 25% É 30,000 c 25,000 Ē 20,000 15,000 10,000 5,000 0 April 21 to 30 June 2021 April'22 to June'22

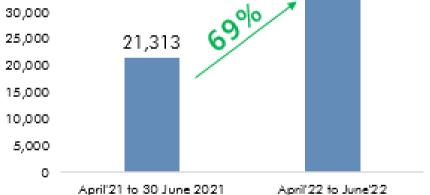
Website subscriptions (A)

Professional services (B)





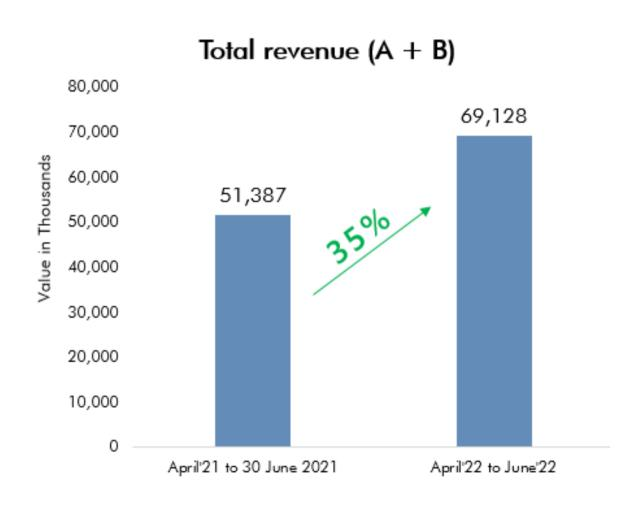
Ð



Profit before tax



*Approximate Consolidated Numbers of P.E Analytics Ltd. And it's subsidiary PropEdge Valuations Pvt. Ltd.



Key Highlights Q4 2021 to Q1 2022 (Q-o-Q basis)

Website subscriptions (A) 45,000 44,306 44,500 43,771 ds 44,000 Thousa 43,500 1% 43,000 Value in 42,500 42,000 41,500 41,000 40,500 40,000 Jan'22 to 31 Mar 2022 April'22 to June'22

Professional services (B) 24,000 22,469 22,000 Thousands る。 19,670 20,000 6 18,000 .⊆ 16,000 Value 14,000 12,000 10,000 Jan'22 to 31 Mar 2022 April'22 to June'22

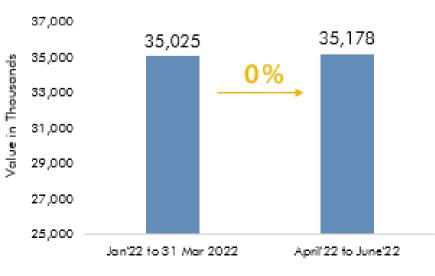
depreciation and amortization (EBITDA) 38,000 36,052 35,978 36,000 0% 34,000 32,000 30,000 28,000 26,000 24,000 22,000

Jan'22 to 31 Mar 2022

20,000

Profit before tax

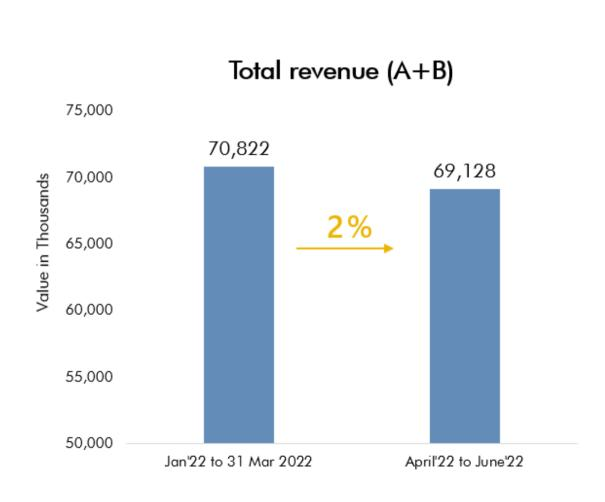
April 22 to June 22




Earnings before interest, tax,



*Approximate Consolidated Numbers of P.E Analytics Ltd. And it's subsidiary PropEdge Valuations Pvt. Ltd.







country.

For media inquiries contact us at info@propequity.in


Media and Press Room


We publish quarterly research reports on the real estate scenario of Tier 1 and Tier 2 cities across the



Published Research Reports

Media Reports in Q1 2022





03.

Tier II Residential Overview Tier 02 Cities FY '17 - FY'21 (April'17 to March'22)




01.

Residential Real Estate Tier 01 Cities Q2 2022 (April'22 to June'22)



02.

Segment Wise Report (AML) Tier 01 Cities Q2 2022 (April'22 to June'22)





• Acquired 20 new clients in the subscription business. • Acquired 4 new clients in the Valuation Business • Enhanced the team across various departments • Shortly launcing AVM and Private Valuations (B2C) for top 8 tier-1 cities across India







—

Contact us for More

Questions? Comments? Concerns? Contact us to discuss anything you'd like, or simply drop a mail. We always welcome the opportunity for feedback.



Phone +**91 98101 11697** Email info@pro

info@propequity.in

Website www.propequity.in