

पावरग्रिड ऊँचाहार ट्रांसिमशन लिमिटेड

POWERGRID UNCHAHAR TRANSMISSION LIMITED

CC/PUTL COS/Stock Exchanges/16

November 14, 2021

То

Listing Department
National Stock Exchange of India Limited
Exchange Plaza, C-1, Block G
Bandra Kurla Complex
Bandra (E), Mumbai – 400 051
Symbol: PGINVIT

Listing Department
BSE Limited
20th Floor, P. J. Towers
Dalal Street, Mumbai – 400 001
Scrip Code:543290 (PGINVIT)
Company Code:12436

Subject: <u>Half-yearly Report of POWERGRID Infrastructure Investment Trust</u> ("PGInvIT") for the period ended September 30, 2021

Dear Sir/Madam,

In terms of the Regulation 23 of the SEBI (Infrastructure Investment Trusts) Regulations, 2014, as amended or supplemented, enclosed please find the Half-yearly Report of POWERGRID Infrastructure Investment Trust("PGInvIT") for the period ended September 30, 2021. Kindly take the same on record please.

Thanking You,

Yours faithfully,

For POWERGRID Unchahar Transmission Limited (as Investment Manager of POWERGRID Infrastructure Investment Trust)

Anjana Luthra

Company Secretary & Compliance Officer

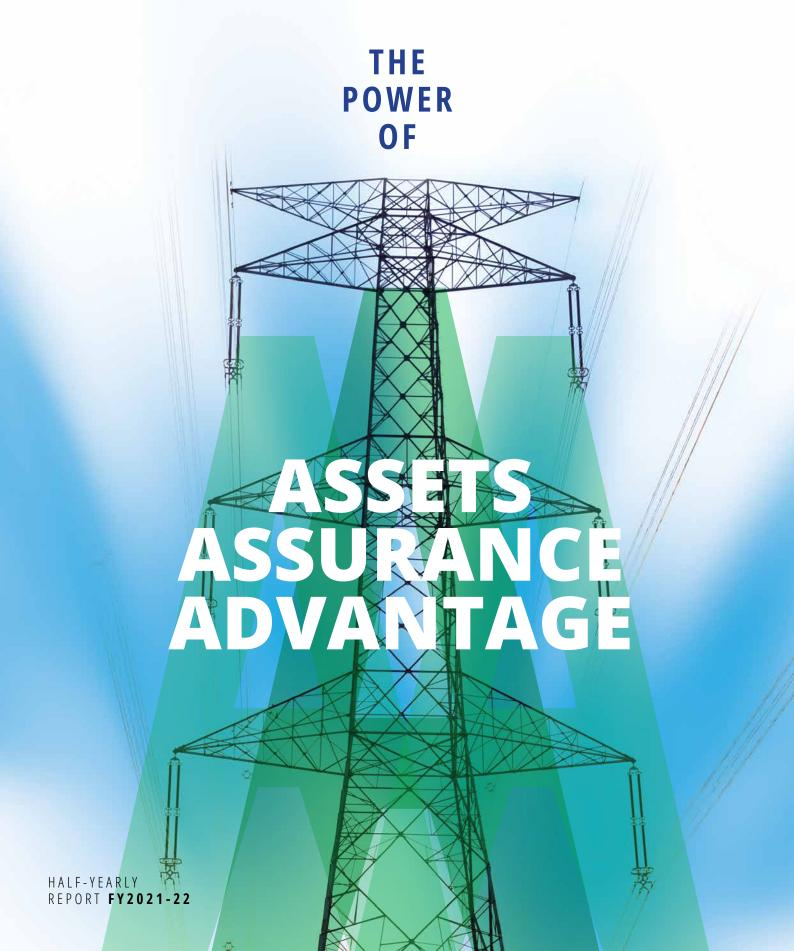
Encl: As above.

CC:

IDBI Trusteeship Services Limited Asian Building, Ground Floor, 17, R. Kamani Marg, Ballard Estate, Mumbai – 400 001.







Contents

CORPORATE OVERVIEW

Introduction

- **04** Sponsor's Message
- **05** PGInvIT India's First Infrastructure Investment Trust by a Maharatna CPSE
- **06** PGInvIT IPO At a Glance
- **08** A Compelling Investment Thesis

About Us

- 12 About PGInvIT
- 13 Our Trusted and Experienced Stakeholders
- **16** Chairman's Message to the Unitholders
- **17** Our Esteemed Board
- 18 Key Personnel
- **19** Our Business Strategies

Our Asset Portfolio

- **22** Overview of Initial Portfolio Assets
- 23 Profiling our Assets

Performance During the Period

- 30 CEO's Review
- **31** Ensuring a Stable and Resilient Performance

Growth Enablers

- **34** Growth Opportunities in Power Sector
- **36** Well-placed to Capitalise on Asset Monetisation by Sponsor

STATUTORY REPORTS

- 39 Mandatory Disclosures
- 43 Corporate Governance Report

FINANCIAL STATEMENTS

45 Financial Statements

The renewable energy (RE) generation and power demand is all set to see sustained growth over the foreseeable future in a rapidly growing Indian economy. The Government of India's (GoI) thrust on energy access to all citizens with focus on green energy, increasing share of electricity in total energy consumption and on improving the financial and operational performance of the distribution sector are driving this. The ₹ 111 trillion National Infrastructure Pipeline for FY 2020-25, where power sector has a share of about

where power sector has a share of about 20%, provides further growth impetus. Investments in power transmission are critical for supporting this growth in electricity sector.

The Gol has undertaken multiple initiatives to kickstart a cycle of investment. Gol's emphasis on brownfield asset monetisation for investment led growth saw emergence of innovative financial instruments, such as infrastructure investment trusts (InvIT) along with creating an enabling regulatory and taxation framework to channelise global financial capital. It recently launched National Monetisation Pipeline (NMP), which runs co-terminus with the NIP, and is based on the philosophy of "Creation through Monetisation". The NMP envisages monetisation of operational infrastructure assets of central ministries and public sector entities, worth ₹ 6 trillion over a four-year period ending FY 2024-25, including ₹ 452 billion from power transmission.

POWERGRID Infrastructure Investment Trust (PGInvIT), set up by Power Grid Corporation of India Limited (POWERGRID), a Maharatna CPSE (Central Public Sector Enterprise) and India's largest transmission player, is an initiative in this direction. It is the first InvIT sponsored by any CPSE/Government entity and provides additional avenue for long-term investors. We endeavour to own, construct, operate, maintain and invest as an infrastructure investment trust, in power projects and power transmission assets in India. Our initial portfolio encompasses five fully operational and revenue-generating assets housed in 5 SPVs, with a sound operational track record and high availability.

Implemented under the Tariff-Based Competitive Bidding (TBCB) mechanism and operated on Build-Own-Operate-Maintain (BOOM) basis, our assets come with a contract period of 35 years, with regulatory provisions for extension. By virtue of the transmission charges being fixed, this availability-based tariff structure offers the benefit of consistency and stability in the cash flows of these assets. It also provides the assurance for long-term visibility owing to minimal risk from regulatory reset of transmission charges.

We are proud of our strong lineage and support from our Sponsor, POWERGRID, who is also our Project Manager. Their backing and a large pipeline of TBCB assets provides both assurance and advantage to us.

Our zero-debt status, positions us to acquire new assets for growth without substantially diluting unitholders' interest, and in the process leverage India's quantum growth opportunity in the infrastructure segment. Our strong foundation built around a world-class Sponsor, an experienced Investment Manager, consistent and stable cash flows, strong financial position, established regulatory framework provide us the competitive strengths. Our business strategies, structured around a focussed business model with operational efficiency to enhance returns, while capitalising on value accretive growth through acquisitions and maintaining an efficient capital structure, are aimed at providing consistent, stable and visible returns to our unitholders.

At PGInvIT, we are poised to deliver the Value Proposition of Consistency, Stability and Visibility, riding on

THE POWER OF AAA

ASSETS

- 5 fully-operational and revenue-generating Inter-State Transmission System (ISTS) assets across five states with no development risk
- Sound and consistent operational track record with high availability

ASSURANCE

- Backing of world's third largest transmission utility as Sponsor and Project Manager
- TBCB assets on Build-Own-Operate-Maintain basis with a contract period of 35 years

ADVANTAGE

- Availability-based tariff pursuant to long-term Transmission Service Agreement (TSAs) – high visibility on cash flows
- Large pool of Sponsor's assets and debt funded acquisition strategy



POWERGRID Infrastructure Investment Trust



Sponsor's Message



It gives me immense pleasure to reach out to you through the first half-yearly report of PGInvIT, sponsored by POWERGRID, a Maharatna CPSU.

Dear Unitholders,

It gives me immense pleasure to reach out to you through the first half-yearly report of PGInvIT, sponsored by POWERGRID, a Maharatna CPSU.

Govt. of India is committed to pursue asset monetization and asset recycling for investment led growth and has created an enabling regulatory and taxation framework. POWERGRID is happy to have contributed to this initiative of the Government of India through PGInvIT which is the first InvIT sponsored by any Government entity. We are grateful to all the investors in the PGInvIT for the confidence reposed in brand 'POWERGRID' and making the largest InvIT IPO in the Indian capital markets a grand success.

We hold the faith reposed by the investors in POWERGRID as a sacred trust, and assure that as the Sponsor and Project Manager, we are fully behind the PGInvIT in value creation for the investors.

We look forward to our engagement with you in building a new, vibrant and sustainable India.

Sincerely yours,

K. Sreekant

Chairman & Managing Director

Power Grid Corporation of India Limited

01-38 > **CORPORATE OVERVIEW**

STATUTORY REPORTS

FINANCIAL STATEMENTS

Half Yearly Report 2021-22

PGInvIT – India's First Infrastructure Investment **Trust by a Maharatna CPSE**

We are an InvIT set up by Power Grid Corporation of India Limited, a Maharatna CPSE under Ministry of Power, Gol, to own, construct, operate, maintain and invest as an infrastructure investment trust, in power and power transmission assets in India.

We believe that we are well positioned to take advantage of the growth potential in India's power transmission industry, given our financial position, support from POWERGRID (our Sponsor) and the enabling regulatory framework for power transmission in India.

We intend to achieve stable and sustainable distributions for our Unitholders by focussing on owning power transmission assets with long-term Transmission Service Agreement (TSA), low operating risks, and consistent and stable cash flows.

OUR VISION



A focussed business model with productive and operational efficiency to enhance returns



Capitalising on value accretive growth through acquisitions and non-transmission revenues



Optimising transmission assets through an efficient

KEY HIGHLIGHTS

Enterprise Value*

₹ 100.75 billion 3,698.59 ckm

Total network length across 11 transmission lines

6,630 MVA

Total transformation capacity of 3 substations

AAA Rated

By ICRA, CARE and CRISIL

1,955.66 km

Optical ground wire

Average residual life of Transmission Service Agreements (TSAs)

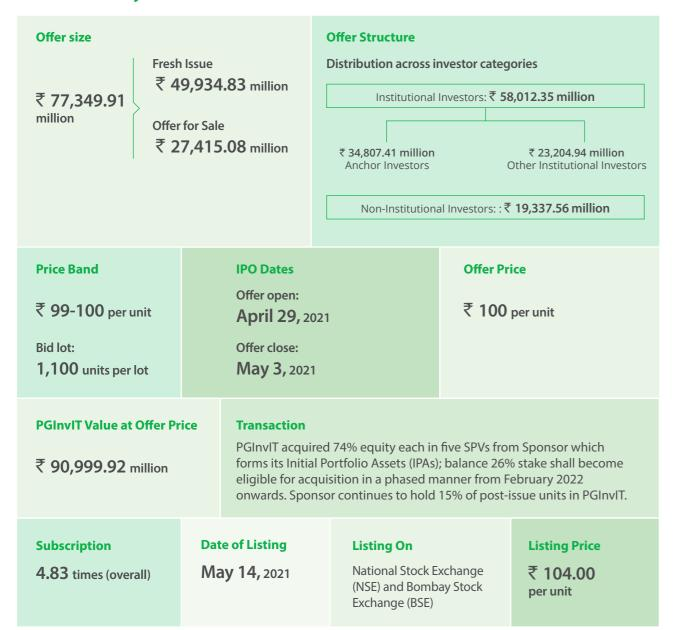
^{*}as per Independent Valuer Report as of Sept. 30, 2021

PGInvIT IPO - At a Glance

Executing India's largest InvIT IPO, and first from Government of India entity, despite the challenges


Despite challenges around the second wave of the pandemic, we successfully raised funds through the IPO route, which has augmented our financial position and will facilitate us in creating long-term value for all the stakeholders, including our unitholders.

Offer Summary



Unitholding Pattern on Allotment

Category	Unitholding (Nos.)	Unitholding (%)
Sponsor (POWERGRID)	13,65,00,100	15
Public		
Institutions	58,01,23,500	63.75
■ Non-Institutions	19,33,75,600	21.25
Total Public	77,34,99,100	85
Grand Total	90,99,99,200	100





A Compelling Investment Thesis



STRONG LINEAGE AND SUPPORT FROM POWERGRID (OUR SPONSOR AND PROJECT MANAGER)

POWERGRID's three-plus decades of experience and expertise in power transmission and its success in the TBCB mechanism provides us significant competitive advantage. Occupying a key position in the government's plans for developing India's power sector and having accorded the Maharatna status, it enjoys strategic and operational flexibility and enhanced financial autonomy to take investment decisions. POWERGRID has been carrying out O&M of the IPAs since their respective CODs, thus we stand to benefit from their O&M expertise. Their obligation to own minimum 15% of InvIT units for a period of three years also ensures their continued interest in the Trust.



STRONG FINANCIAL POSITION

We have no consolidated borrowings and deferred payments net of cash and cash equivalents, providing us headroom to finance business growth without diluting Unitholders' interest.

AAA ratings from ICRA, CARE and CRISIL validate our balance sheet strength and opportunity to avail debt at low cost.



CONSISTENT AND STABLE CASH FLOWS SUPPORTED BY AN ESTABLISHED REGULATORY FRAMEWORK

Indian power transmission segment is well regulated with an established framework, which provides significant risk mitigation provisions such as availability-based payment structure, minimal counterparty risk and strong payment security mechanism. Apart from these, each of our asset has been contracted for a long-term TSA of 35 years and also earn incentives on achieving higher than targeted availability. Long residual life and perpetual ownership of assets provide visibility for stable, consistent and predictable cash flows.



PROVEN OPERATIONAL AND FINANCIAL PERFORMANCE TRACK RECORD

Our Project Manager has adopted best practices in O&M for managing the assets and each of our assets have consistently operated at higher than target availability of 98%, generating steady revenue. These power transmission assets are charactrised by low operating risk and O&M expenditure.



CRITICAL NATURE OF POWER TRANSMISSION INFRASTRUCTURE

Power sector is identified by the Gol as strategic and critical sector. Power transmission assets operate as vital links in the power supply value chain for smooth and uninterrupted power flow across and within states. Such projects are capital intensive, complex and linear in nature. Our transmission assets, are predominantly located in challenging terrains where developing alternate lines is difficult, thus giving competitive advantage to capitalise on the opportunities arising from increasing power transmission capacity.



GROWTH DRIVERS

India's transmission sector grew at a CAGR of greater than 5% between FY 2016-21. Factors like growing power demand, government support, renewable-led capacity addition, cross-border linkages and adoption of new technologies for renewable energy integration are likely to drive its growth, providing opportunities to acquire new assets. Our Sponsor also has a strong pipeline of TBCB projects and has been assigned targets by the GoI to monetise its assets, annually. PGInvIT, as a ready vehicle set up by the Sponsor, stands to benefit as a preferred route of monetisation, considering shorter expected turnaround time with its existing pool of investors.



SKILLED AND EXPERIENCED INVESTMENT MANAGER HAVING STRONG CORPORATE GOVERNANCE PHILOSOPHY

Our Investment Manager, POWERGRID Unchahar Transmission Limited (PUTL), has strong management and operational experience in power transmission. Being managed by qualified personnel having an average of 23+ years of experience, we expect to benefit from their skills and experience in taking investment decisions and financially managing the assets. Their robust corporate governance framework and policies for related party transactions, distribution and borrowings, ensures protection of interest of the Trust and its unitholders.



POWERGRID Infrastructure Investment Trust



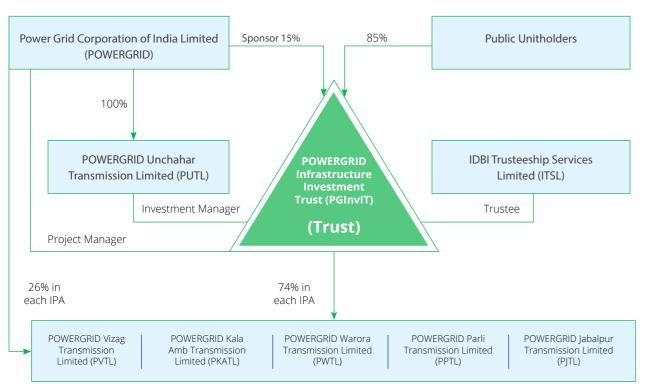
About PGInvIT

At a Glance

PGInvIT was set up as a Trust under Indian Trusts Act, 1882 on September 14, 2020 and was registered as an infrastructure investment trust by SEBI on January 7, 2021, under the InvIT Regulations.

Pursuant to the highly successful initial public offering (IPO) of PGInvIT in April 2021, we acquired 74% stake each in five fully operational power transmission SPVs (special purpose vehicles), from our Sponsor, POWERGRID. These SPVs implemented under the TBCB mechanism form our IPAs, and earn fixed tariffs pursuant to long-term TSAs as well as incentives on maintaining an availability over 98%.

PGInvIT Structure



Initial Portfolio Assets (IPAs)

The IPAs shall distribute at least 90% of each of their Net Distributable Cash Flows (NDCF) to the Trust.

The IPAs shall distribute at least 90% of the Distributable Income to the Unitholders at least once every quarter. The first distribution will be made within six months from the date of listing and trading of units.

01-38 > **CORPORATE OVERVIEW**

STATUTORY REPORTS

FINANCIAL STATEMENTS

Half Yearly Report 2021-22

Our Trusted and Experienced Stakeholders

The Trust has one of India's most experienced and reputed Sponsor and Project Manager, and experienced Investment Manager and Trustee. We intend to leverage their expertise to consistently deliver returns as well as ensure the interest of the unitholders.

Sponsor and Project Manager POWER GRID CORPORATION OF INDIA LIMITED (POWERGRID)

POWERGRID is a Maharatna central public sector enterprise and the largest transmission company in India. It is listed on exchanges, the NSE and the BSE. It is engaged in planning, designing, financing, constructing, operating, and maintaining power transmission projects across India and also undertakes operations in the telecom infrastructure sector. It provides transmission and distribution consultancy services with footprints across 21 countries.

POWERGRID has government-appointed directors with rich industry and management experience, key industry relationships and professional qualifications. Its management team has a strong technical and financial knowledge of the transmission business. This has contributed to a successful track record of negotiating, structuring and financing investments in power transmission assets and managing them.

POWERGRID's operational expertise and experience provides significant competitive advantage and will helps us set new benchmarks, improve efficiency and maintain strong industry relationships.

3rd largest1

Transmission utility globally

3rd largest²

Central Public Sector Enterprise in India

>85%

share in India's cumulative inter-regional power transfer capacity

Fastest growing³

electric utility in Asia Pacific Rim region for 8 successive years

POWERGRID Stock part of BSE SENSEX and NSE50 and various ESG indices

Largest

transmission company in India

>85%

share in transmission charges for Inter State Transmission System for FY 2020

Highest

market share in Inter State Transmission System projects under TBCB mechanism

Only³

electric company to feature in Top 50 Fastest Growing Energy Companies List since 2014

51.34%

Gol Shareholding

¹As of October 25, 2019 according to the World Bank ²As of March 31, 2020 as per DPE (Gol) PE Survey 2019-20 ³According to Platts Top 250 Global Energy Company Rankings

Certifications

- PAS 99:2012 Integrated Management System
- > ISO 9001:2015 Quality **Management System**
- > ISO 14001:2015 Environment **Management System**
- Safety Management System

> ISO 45001:2018

Occupational Health and

- SA 8000:2014 Social **Accountability Standard**
- > ISO 50001:2018 Energy **Management System**
- ISO 27001:2013 Information Security Management System

Our Sponsor's Footprint and Performance

170,724 ckm 1,330 Transmission Lines

Operational TBCB projects

Investment Manager

454,350 MVA

262 Substations

10

99.78%

Availability of Transmission System during FY2020-21

Under construction TBCB projects (7 ISTS; 1 InSTS) other than the (7 ISTS and 3 InSTS)

30+ years

Experience in establishment and O&M of power transmission systems

As on September 30, 2021

8

ROLE AND RESPONSIBILITY

AS SPONSOR



- Set up the InvIT
- Execute Trust Deed with Trustee

AS PROJECT MANAGER

Enter into a Project Implementation and Management Agreement to operate, maintain and manage PGInvIT Assets



Implementation, development, routine operation and maintenance (O&M) and preventive maintenance of IPAs along with providing required tools and plants

Billing and collection, administrative function, procurement, legal support, regulatory support and engineering services

rectification works

Provide emergency restoration system on demand, subject to availability

Comply with environmental regulations and standards

Ensure a safe and healthy working environment with socially acceptable practices

Note: The roles and responsibility are indicative. Detailed role and responsibilities are in accordance with applicable InvIT Regulations and are indicated in the Final Offer Document of PGInvIT. Note: There has been no change in the Sponsor and Project Manager during the period

INVESTMENT MANAGER

POWERGRID Unchahar Transmission Limited (PUTL)

PUTL is a wholly-owned subsidiary of POWERGRID. Engaged in the power transmission business since FY 2013-14, it has relevant experience having constructed and currently operating a transmission system.

ROLE AND RESPONSIBILITY

Enter Into Investment Management Agreement

- > Managing the Trust and the Initial Portfolio Assets
- Setting strategic direction, including in relation to future acquisitions, divestment, or enhancement of assets
- > Coordinating with Trustee for various operations

- > Conducting business efficiently in the
- > Maintaining proper books of accounts, documents and records and ensuring audits

Note: There has been no change in the Investment Manager during the period

Note: The roles and responsibility are indicative. Detailed role and responsibilities are in accordance with applicable InvIT Regulations and are

indicated in the Final Offer Document of PGInvIT

best interest of

the Unitholders

TRUSTEE

FINANCIAL STATEMENTS

IDBI Trusteeship Services Limited

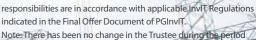
IDBI Trusteeship Services Limited is a trusteeship company registered with SEBI as a debenture trustee under the Securities and Exchange Board of India (Debenture Trustees) Regulations, 1993, since February 14, 2017. It is jointly promoted by IDBI Bank Limited, Life Insurance Corporation and General Insurance Corporation. It provides trusteeship services to corporates across diverse industries, domestic and foreign banks and financial institutions.

ROLE AND RESPONSIBILITY

Execute Trust Deed with Sponsor

- Ensuring that business activities and investment policies comply with the provisions of the InvIT Regulations, including distribution of dividend and voting
- > Appointing Investment Manager and Project Manager in accordance with the **InvIT Regulations** and applicable law
- Monitoring the activities of Investment Manager (in terms of the Investment Management Agreement) and Project Manager (in terms of the Project Implementation and Management Agreement)
- Provide SEBI and stock exchanges, such information as sought by them

Note: The roles and responsibility are indicative. Detailed role and responsibilities are in accordance with applicable InvIT Regulations and are indicated in the Final Offer Document of PGInvIT.





Chairman's Message to the Unitholders



Our Valued Unitholders,

I am delighted to present to you the first half-yearly report of PGInvIT.

PGInvIT is the country's first publicly listed InvIT by a Govt. of India entity. I take pride in stating that we offer a unique value proposition of AAA (Assets, Assurance and Advantage) to investors providing consistent, stable and visible returns to unitholders on a long term basis.

THE POWER OF AAA

We own five TBCB Assets housed under five Special Purpose Vehicles (SPVs) in five states, with 11 transmission lines of 3,698.59 ckm and three substations having 6,630 MVA of aggregate transformation capacity.

Powered by fully operational and revenue generating transmission Assets having sound operational track record with high availability. Assurance in the form of backing of India's largest and the world's 3rd largest transmission company, POWERGRID, as its Sponsor as well as its Project Manager, and 35 years contract period under TBCB mechanism. Advantage of Availability based tariffs and large pool of Sponsor's TBCB assets and debt funded acquisition strategy, PGInvIT aims to provide consistent, stable and visible returns to its unitholders.

INVESTORS' VALUE PROPOSITION

As per the InvIT Regulations, we aim to distribute at least 90% of the net cash available for distribution to our unitholders at least once every quarter in every financial

year. For the half year ended September 30, 2021 we have announced our first such distribution of ₹ 4.50 per unit.

Moving ahead, we would continue to focus on creating long-term value to maximise returns to unitholders.

Maintaining high operational efficiency and best-in-class maintenance of our existing assets, by leveraging expertise of our Sponsor and Project Manager, will remain important enablers to increase revenues and to extend life of assets.

We also look forward for value-accretive growth through acquisition of balance 26% stake of the Sponsor in the existing SPVs progressively and through new acquisitions. We see a robust pipeline of Sponsor's transmission assets under TBCB which would be taken up for monetisation, going forward in line with targets provided under the National Monetisation Pipeline. We are also exploring acquisition of additional revenues that have been approved by CERC for three of our SPVs and on which, currently, Sponsor has a right. The focus will be on efficiently allocating the capital towards these acquisitions in the interest of unitholders.

With visible cash flows, long-term nature of assets, support of key stakeholders, and healthy credit rating, we are confident of making periodic distributions to our unitholders. We will continue to base our growth on the pillars of our solid foundation, strong corporate governance philosophy and a resilient business model.

With these strategies in place, we will continue providing consistent, stable and visible returns to our unitholders.

THANKING GOVERNMENT OF INDIA

We thank Gol for enabling this investment vehicle that can provide stable returns to investors and also enable infrastructure investment cycle. The recent changes by SEBI to reduce the trading lot to one unit, like equity, has facilitated wider participation of retail investors giving them an opportunity to benefit from the stable returns envisaged through this investment instrument and participate in the progress of the country.

Having taken our first step on this journey, we look forward to creating an enduring power transmission investment opportunity for investors seeking predictable returns.

I would like to thank colleagues on the Board of Investment Manager for their continued guidance and support, which has been invaluable considering the novelty of InvITs in Indian capital markets.

Thank you for being a part of PGInvIT story.

Yours Sincerely,

SEEMA GUPTA

Chairman

Our Esteemed Board



SEEMA GUPTANon-Executive Chairperson

She holds a degree in engineering from Delhi College of Engineering and a post graduate diploma in management from Institute of Management Technology (IMT), Ghaziabad. She has over 36 years of experience in the power sector, including 7 years in NTPC. She handled multi-disciplinary functions like commercial, international business, corporate planning, corporate monitoring group and central transmission utility in the POWERGRID (Sponsor). She also holds the position of Director (Operations) in the Sponsor and previously, was its executive director (Northern Region-I). She was conferred with special commendation award for Outstanding Woman Manager in Public Sector Enterprise by Honorable President of India.



M. N. VENKATESAN
Independent Director

FINANCIAL STATEMENTS

He holds a bachelor of commerce degree (B. Com) and is a practicing Chartered Accountant (CA) specialising in management and financial consultancy. He has over 36 years of experience as a chartered accountant, including as the statutory central auditor of large public sector banks. He has previously served on the board of Indian Overseas Bank. Presently, he is a senior partner of M.R. Narain and Co., Chartered Accountants, Chennai.



SUNIL KUMAR SHARMA¹

Independent Director

He holds a Bachelor's degree in engineering (B.Tech) and Master of Business Administration (MBA) degree from Bangalore University. He has over four decades of professional experience during which he steered the development and execution of large defence projects and complex information technology based national e-governance projects like electronic voting machine, biometrics for national population register and smart cards. He was previously the chairman and managing director of Bharat Electronics Limited.

¹Ceased to be an independent director w.e.f July 23, 2021



ASHOK KUMAR SINGHAL

Non-Executive Director

He holds a B. Tech degree (electrical) and a post graduate diploma in management from IMT, Ghaziabad. He has over 34 years of experience in the power transmission sector. He has worked with POWERGRID (the Sponsor) and has extensive experience in engineering, corporate planning, finance related matters, project monitoring and the Tariff-Based Competitive Bidding process. He also holds the position of executive director in POWERGRID.

Key Personnel



PURSHOTTAM AGARWAL

Chief Executive Officer

- > 27 years of experience in finance and accounts including corporate accounts, budgeting, fund raising from capital markets and enterprise resource planning systems
- B. Com and Chartered Accountant

Other Key Personnel

SANJAY SHARMA

AMIT GARG

Chief Financial Officer

resource planning

> B. Com from Delhi University

Management, New Delhi

> 24 years of experience in corporate

investment appraisals, financial

budgets, resource mobilisation,

and a post graduate diploma in

business management from the

Institute of Integrated Learning in

concurrence, formulation of capital

tariff-based bidding and enterprise

accounts, corporate banking,

Senior General Manager

- > 28 years of experience in commercial, regulatory, contracts management, telecom marketing, funding, corporate planning and strategy, capital market issuances and investor relations
- > B. Tech (electrical) from Govind Ballabh Pant University of Agriculture and Technology, Pantnagar, and was awarded the vice chancellor's gold medal for being the best graduating student

GYANESHWAR PRASAD PAYASI¹

Senior General Manager

- > 26 years of experience
- > B. Tech (electrical) from Awadhesh Pratap Singh University, Rewa, a master's degree in power system engineering from University of Roorkee (now IIT Roorkee) and a post graduate diploma in management (PGDM) from Management Development Institute, Gurgaon
- Worked with POWERGRID in multiple areas of the power transmission including O&M, project implementation / engineering / monitoring / environment and social management, OPGW projects, load despatch and control, IT, SCADA and energy management system, rural electrification, consultancy business, TBCB and commercial and regulatory

¹Ceased to be a key personnel w.e.f. Sept. 6, 2021

AMIT BHARGAVA

Senior General Manager

- > 25 years of experience in public procurement and contractual management in the power transmission sector for projects through multilateral funding and buyer's credit, consultancy project for DEWA, Bangladesh, projects developed through PPP mode and commercial and regulatory
- > B. Tech (electrical) from Banaras Hindu University

HARIHARA RATH

Deputy General Manager

- 15 years of experience in Indian power transmission and distribution sectors
- Worked with POWERGRID in finance, taxation, initial public offering and follow-on public offering, handling investors services cell and ERP systems
- > Bachelor's degree in science and law and MBA from **Utkal University**
- > CMA from the Institute of Cost Accountants of India

ANJANA LUTHRA

Company Secretary & Compliance Officer

- > 19 years of experience in corporate secretarial and legal functions including statutory compliances, formation of new ventures, corporate governance, mergers and takeovers, regulatory liaising, financial planning and funds management, structuring of commercial contracts, loan agreements and other transaction specific agreements, intellectual property rights and litigation
- > B. Com (honours) degree and a bachelor of laws degree from Delhi University and a qualified company secretary and a member of the Institute of Company Secretaries of India

Our Business Strategies

At PGInvIT, we intend to achieve stable distributions for our Unitholders by focussing on owning power transmission assets with long-term TSAs, low operating risks, and consistent and stable cash flows. We aim to achieve long-term and sustainable growth by making investments in stable and revenue-generating power transmission assets. We believe that with our business strategies, we should be able to provide Consistent, Stable and Visible returns to our unitholders.

Key Strategies and their Core Pillars



FOCUSSED BUSINESS MODEL WITH PRODUCTIVE AND **OPERATIONAL EFFICIENCY**

- > Leveraging our Sponsor's and Investment Manager's industry knowledge and experience, including O&M practices
- > Maintaining high transmission availability
- > Deploying prudent asset management practices and incorporating new and efficient technologies and services into operations
- > Modernising infrastructure and O&M practices through increased automation and digitisation
- > Following industry best practices in the areas of performance, corporate governance, management, employee training, quality control, environment and safety

Improved operating efficiency and business performance

Maximising incentive revenue and **Optimising operating costs**

Increase in revenue generation

Extension in life of existing assets

Enhanced efficiency of capital expenditure



CAPITALISE ON VALUE ACCRETIVE GROWTH THROUGH

- Capitalising on opportunities to acquire power transmission projects especially from Sponsor which has requisite approvals from the Gol to monetise its other TBCB subsidiaries through the InvIT route and is well-positioned to capitalise on the industry growth opportunities
- Exploring avenues of generating revenue from non-transmission sources, including by leasing of optical ground wire

Increase in long-term, regular and predictable cash flows

Enhance returns to Unitholders

Potential for long-term capital growth

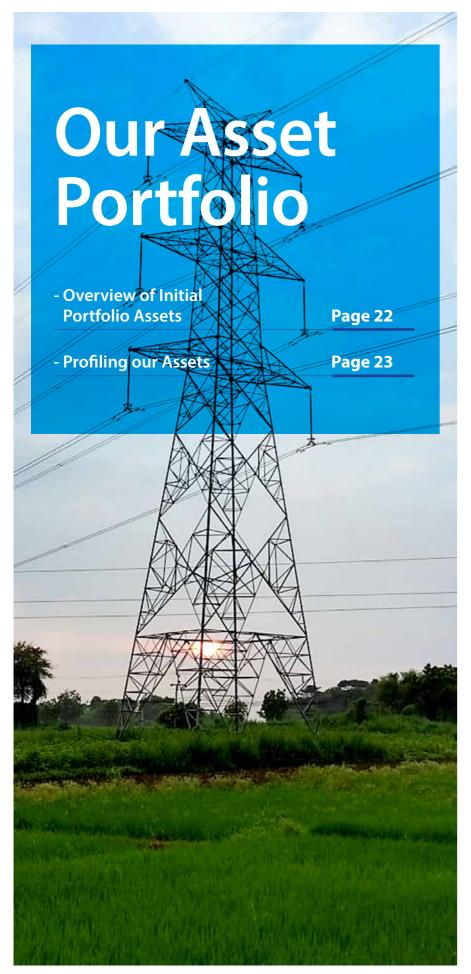
Diversification in revenue sources



OPTIMISATION OF TRANSMISSION OF ASSETS THROUGH EFFICIENT CAPITAL STRUCTURE

- > Maintaining an optimal and varied portfolio of transmission assets
- > Maintaining efficient capital structure
- > Employing appropriate financing policies and diversifying sources of financing
- > Consider raising debt capital from both private and public markets for growth opportunities

Optimised overall cost of capital Improved Balance Sheet strength





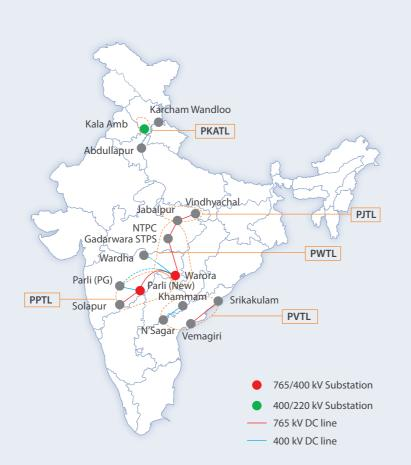






Overview of Initial Portfolio Assets

Our Initial Portfolio Assets comprise five power transmission projects that have been consistently operating at high availability, thereby earning steady transmission charges and incentives. These include grid strengthening links, generation-linked assets, and assets linked with inter-regional power flow covering five demand and supply-centric states. We are focussed on maintaining and optimising the performance of these assets.

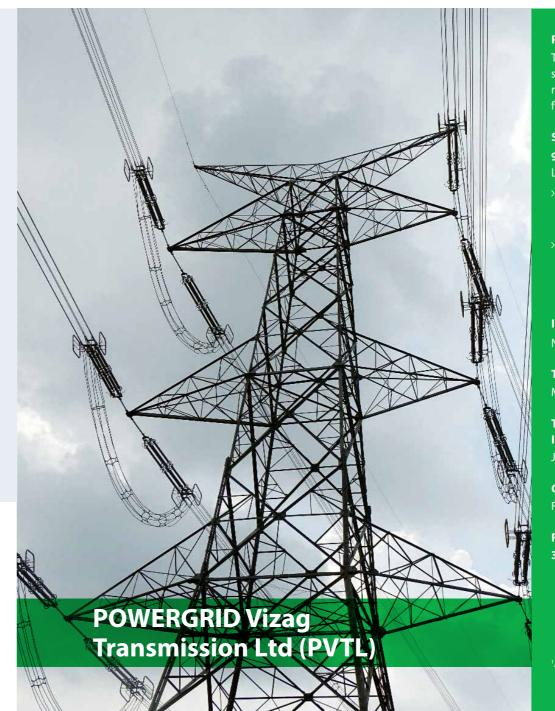


Note: Map not to scale

SPV	POWERGRID Vizag Transmission Limited (PVTL)	POWERGRID Kala Amb Transmission Limited (PKATL)	POWERGRID Parli Transmission Limited (PPTL)	POWERGRID Warora Transmission Limited (PWTL)	POWERGRID Jabalpur Transmission Limited (PJTL)
Location	Andhra Pradesh and Telangana	Himachal Pradesh	Maharashtra	Madhya Pradesh and Maharashtra	Madhya Pradesh
Line Length (ckm)	956.84	2.47	966.12	1,028.11	745.05
Transformation Capacity (MVA)	-	630	3,000	3,000	-
Remaining TSA Life (years)	30.33	30.78	31.68	31.78	32.25
Revenues in H1 FY 2022 (₹ million)*	1,137.43	273.26	1,299.07*	1,452.92#	963.88
% contribution to H1FY 2021-22 revenues	22.19 %	5.33 %	25.34 %	28.34 %	18.80 %
Stake acquired			74%		

^{*}Pertains to the period from May 13, 2021 to September 30, 2021

Profiling our Assets



PROJECT DETAILS

Transmission system for system strengthening in the southern region of India for import of power from the eastern region of India

SPECIFICATION

956.84 ckm

Length of transmission lines

- 765 kV double circuit line of 668 ckm from Srikakulam to Vemagiri in Andhra Pradesh (AP)
- 400 kV double circuit line of 288.84 ckm from Khammam (Telangana) to Nagarjuna Sagar (AP)

INCORPORATION DATE

November 30, 2011

TSA DATE

May 14, 2013

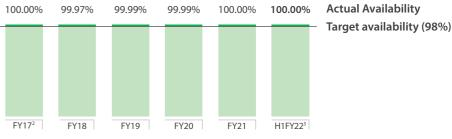
TRANSMISSION LICENCE ISSUE DATE

January 8, 2014

COMMERCIAL OPERATION DATEFebruary 1, 2017

REMAINING TSA TENURE 30.33 years¹

¹As on September 30, 2021



²February-March 2017 ³Under approval by RPCs

^{*}Revenue includes ₹ 35.26 million and ₹ 48.34 million, consequent to the order dated January 29, 2021 & January 25, 2021, passed by CERC for PPTL and PWTL respectively for providing relief due to change in law. However, the amount, when realised, shall be transferred to the Sponsor (net of any taxes and expenses) in terms of the respective share purchase agreements.



PROJECT DETAILS

Transmission system for Northern Region System Strengthening Scheme NRSS - XXXI (Part A)

SPECIFICATION

2.47 ckm
 of transmission line comprising
 LILO of 400 kV D/C Karcham
 Wangtoo-Abdullapur transmission
 line at Kala Amb (Himachal Pradesh)

substation (on M/C towers)

630 MVA400/220 kV GISsubstation at Kala Amb

40% series
 compensation on 400 kV D/C line
 from Karcham Wangtoo to Kala Amb

INCORPORATION DATE

July 29, 2013

TSA DATE

January 2, 2014

TRANSMISSION LICENCE ISSUE DATE

September 4, 2014

COMMERCIAL OPERATION DATE

July 12, 2017

REMAINING TSA TENURE

30.78 years¹

¹As on September 30, 2021



PROJECT DETAILS

Transmission system associated with Gadarwara STPS (2x800 MW) of NTPC (Part-B)

SPECIFICATION

966.12 ckm

length of transmission line

- > 765 kV double circuit line of 693.70 ckm from Warora to Parli
- 765kV double circuit line of 235.92 ckm from Parli to
- > 400 kV double circuit line of 36.50 ckm from Parli (New) to Parli (PG)

3,000 MVA

765/400 kV substation in Parli

INCORPORATION DATE

luly 30, 2014

TSA DATE

ebruary 9, 2015

TRANSMISSION LICENCE ISSUE DATE

ıly 10, 2015

COMMERCIAL OPERATION DATE

ine 4, 2018

REMAINING TSA TENURE

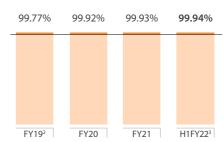
31.68 years¹

As on Santambar 30, 20°



ONGOING DEVELOPMENT

PKATL is in the process of installing a 1x125 MVAr, 420 kV bus reactor at Kala Amb. This work has been allotted to PKATL by Government of India under the regulated tariff mechanism basis, wherein tariff would be governed by applicable CERC regulations.



²June 2018-March 2019 ³Under approval by RPCs Actual Availability
Target availability (98%)

PROJECT DETAILS

Transmission system associated with Gadarwara STPS (2x800 MW) of NTPC (Part-A)

SPECIFICATION

1,028.11 ckm

length of transmission line

- > 765 kV double circuit line of 204.47 ckm from Gadarwara to Jabalpur in Madhya Pradesh (MP), including interim arrangement
- 765kV double circuit line of 627.35 Warora (Maharashtra)
- Two 400 kV double circuit lines comprising LILO of both circuits of 400 kV D/C Wardha-Parli (PG) line aggregating 196.29 ckm from LILO point of 400 kV D/C Quad Wardha-Parli transmission line to Warora pooling station

3,000 MVA

765/400 kV substation in Warora

INCORPORATION DATE

August 5, 2014

TSA DATE

February 9, 2015

TRANSMISSION LICENCE ISSUE DATE

August 5, 2015

COMMERCIAL OPERATION DATE July 10, 2018

REMAINING TSA TENURE 31.78 years¹



PROJECT DETAILS

Transmission system strengthening associated with Vindhyachal-V

SPECIFICATION

745.05 ckm

765 kV double circuit line from Vindhyachal to Jabalpur in Madhya Pradesh

INCORPORATION DATE

August 14, 2014

TSA DATE

November 19, 2014

TRANSMISSION LICENCE **ISSUE DATE**

June 15, 2015

COMMERCIAL OPERATION DATE

January 1, 2019

REMAINING TSA TENURE

32.25 years¹

¹As on September 30, 2021



Actual Availability Target availability (98%)





Actual Availability Target availability (98%)

²January 2019-March 2019 ³Under approval by RPCs



POWERGRID Infrastructure Investment Trust



CEO's Review



As a result of operational excellence, the InvIT assets generated a total income of ₹ 5,225.38 million and an Net Distributable Cash Flows (NDCF) of ₹ 4,338 million at the SPVs.

Dear Unitholders,

It is a pleasure to share our performance for the first six months period April 2021 to September 2021. The period witnessed a deadly second wave of COVID-19 pandemic in India which significantly impacted the healthcare and macro-economy and the overall morale of the nation. Yet, despite the pandemic, we launched the IPO of PGInvIT which was highly successful and undertook India's first asset monetisation through InvIT by a government entity. On the operations front, we ensured high operational efficiency of our five assets, delivering a stable and secure performance. Our operational performance highlights a strong underlying business, quality of our assets, and the advantage of having an experienced Project Manager.

PERFORMANCE HIGHLIGHTS FOR H1FY2021-22

During the period H1FY2021-22, we successfully completed all regulatory requirements to launch the IPO and listed our Trust on the Indian stock exchanges. The date of listing, May 14, 2021, has been etched as a historical moment for PGInvIT and our Sponsor, POWERGRID. The IPO evinced good interest from domestic and global investors including global pension funds, seeking stable returns. The Trust debuted at ₹ 104.00, i.e. at 4% premium over an issue price of ₹ 100 per unit. I thank all our unitholders for the overwhelming response to our IPO and for believing in our business. On September 30, 2021, it closed at ₹ 120.46 per unit on the NSE, giving a return of about 20% on our Offer Price.

With Project Manager's thrust on efficient, safe and secure operations, our transmission assets achieved high average availability, in the range of 99.91% to 100%, during the period ended September 30, 2021.

As a result of operational excellence, the InvIT assets generated a total income of ₹ 5,225.38 million and an Net Distributable Cash Flows (NDCF) of ₹ 4,338 million at the SPVs. The NDCF at the Trust level after deducting for all expenses was ₹ 4,096.21 million. 100% of the NDCF has been approved for distribution, amounting to a dividend of ₹ 4.50 per unit.

FOCUS ON LONG-TERM, STABLE GROWTH

Supported by efficient operations of assets and achieving high availability, we aim to make stable distributions and create long-term value to maximise returns to the unitholders.

We express our gratitude to our investors for their trust and support in PGInvIT. We remain committed and focussed on value creation for our unitholders, as we look forward to a stable and sustainable future.

With the strength of an excellent team, we will make great strides in our journey ahead.

Warm Regards,

PURSHOTTAM AGARWAL

Chief Executive Officer

01-38 > **CORPORATE OVERVIEW**

STATUTORY REPORTS


FINANCIAL STATEMENTS

Ensuring a Stable and Resilient Performance

Efficient operations and maintenance of our assets is critical to our performance. During H1FY2021-22, we continued to ensure this through our experienced Project Manager's operating procedures and benchmarked processes. This enabled us to deliver stable operational and financial performance and value to our unitholders.

Operational metrics

Average Availability of SPVs during April 2021-September 2021 - 99.91 to 100% amidst pandemic challenges



> Routine O&M

> Preventive maintenance

> In-house maintenance

> Safety Drills

> Trainings for O&M teams

Accident Free **Operations**

Financial metrics

Half Year ended September 30, 2021

₹ 5,225.38 million

Total income

₹ 319.73 million

Operating expenses

₹ 4,096.21 million

Net distributable cash flows

₹ 4.50

Distribution per unit

Delivering Stable Returns

₹ **120.46***

₹ 1,09,618.50 million*

20.46%

Price on September 30, 2021

Market Capitalisation on September 30, 2021

Returns on offer price of ₹ 100

^{*} Under approval by RPCs

^{*}Based on NSE closing price



Growth Opportunities in Power Sector

Upfront investment in creating a strong and reliable power transmission network in India is a prerequisite to grid scale renewable integration, power evacuation, cross-border linkages, spur demand and ensure better quality and higher reliability of power. The government is promoting the infrastructure investment trust route to unlock value from operational assets and free up long-term capital for further investments.

India power scenario

Electricity, a major source of energy in India, is a critical infrastructure for its socio-economic development and energy security. With rising energy demand to support a growing economy and urbanisation, its share in India's total energy demand is expected to increase from 14% in FY 2014 to 26% by 2040, resulting in per capita power consumption rising from 1,616 kWh to 2,924 kWh. Renewable energy sector which is growing in significance is expected to play a bigger role in achieving energy security and is poised for a quantum jump to about 450 GW by 2030 from the present levels of 101.5 GW (September 2021).

Peak power and energy deficits have considerably reduced over the years, helped by power generation, capacity addition, investments in transmission systems and creation of a synchronised national grid, 'One Nation - One Grid - One Frequency', leading to a vibrant electricity power market.

The cross-border interconnections have also helped in optimal utilisation of resources in the entire region and are facilitating co-operation among the neighbouring countries.

Peak demand has been growing as it touched 204 GW during the first six months of FY 2022 (as against 190 GW in FY 2020-21 and 183GW in FY 2019-20). This has been driven by thrust on universal access to electricity (24x7 Power For All), capacity addition, augmentation of national grid, and strengthening of the distribution system through initiatives such as IPDS and DDGJY.

The desired targets for RE capacity addition and per capita consumptions will need greater investments in the transmission sector.

Power transmission in India

Transmission sector plays a vital role in the power system value chain. India's transmission system has expanded at a significant pace driven by growing demand, connecting the generating stations including integration of Renewable Energy (RE) sources from the RE rich states.

During FY 2016-21, the transmission lines have grown at a CAGR of >5% and transformation capacity at > 9% leading to increased cross-country power flow, optimal utilisation of resources and creation of a vibrant electricity market in India, which too has grown at >9% during the period.

The country's investment plan for National Infrastructure Pipeline (NIP) and renewable energy capacity target of 450 GW by FY 2030, offer enormous growth opportunities for addition of transmission capacity both at interstate and inter-state levels.

The NIP envisages a capital investment of ₹ 3 trillion in power transmission during FY 2020-25, which includes about ₹ 1.9 trillion by the States. The Government is also evaluating harnessing the solar potential in the Leh Ladakh region of Northern most part of India which has one of the world's highest solar intensity. Further, transmission systems in RE rich areas of Gujarat and Rajasthan are also under finalisation.

Recently, the Government has announced a major shift in the policy with regard to transmission planning through the Electricity (Transmission System Planning, Development and Recovery of Inter-State Transmission Charges) Rules 2021 to the electricity transmission network across the country. shall be made in such a way that the lack of availability of the different regions and the transmission system shall, as far as possible, to be planned and developed matching with growth of generation and load and while doing the planning, care shall be taken that there is no wasteful investment".

Large scale investments in power transmission bode well for PGInvIT as it would enhance the pool of transmission assets available for acquisition.

NIP'S VISION 2025 FOR POWER

- > 24/7 clean and affordable power for all
- > Total capacity of 583 GW (Renewable 39%)
- > Reduction in share of Thermal; Increase in Renewable Energy
- > Renewable share in consumption to increase to ~20%
- > Per capita consumption 1,616 units
- > Promotion of grid storage and offshore wind energy
- > Reforms in distribution
- > Electric vehicle charging infrastructure

Source: National Infrastructure Pipeline

National Monetisation Pipeline

Transmission sector is also an important part in the



Well-placed to Capitalise on Asset Monetisation by Sponsor

We are focussed on the Indian market, where we believe there is a significant opportunity for growth, especially from our Sponsor, who has a strong pipeline of transmission assets acquired under the TBCB route along with requisite approval from Government of India to monetise them through InvIT. The Gol's National Monetisation Pipeline has set a cumulative target of ₹ 452 billion of monetisation by Sponsor.

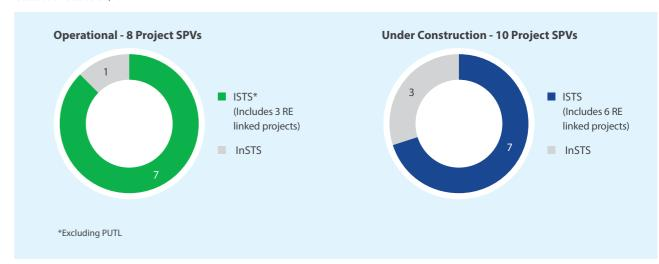
We, as a ready investment vehicle set up by the Sponsor, stand to be benefited as a preferred route of monetisation, considering the expected shorter turnaround time for achieving the targeted monetisation with an existing pool of investors.

Our current zero-debt status and strong balance sheet position supported by highest domestic credit ratings provide adequate headroom for debt funding to acquire potential assets and to drive value creation without substantial dilution to Unitholders.



Sponsor portfolio of TBCB assets

Status as on October 31, 2021



Strong Balance sheet of PGInvIT

0%

Debt to InvIT Asset Value ratio, well within 49% permissible.

Provides headroom to raise debt.

AAA Rating

Outlook

In the current financial year, we intend to acquire POWERGRID's remaining 26% stake in one of the SPVs, POWERGRID Vizag Transmission Ltd., which is completing 5 years of its commercial operations in January, 2022.

Further, we are also evaluating the acquisition of additional revenues accruing to three of the SPVs, namely PPTL, PWTL and PJTL, which have been approved by the CERC under change in law, and on which the Sponsor has a right. Based on respective CERC orders, the additional annual transmission charges, on account of change in the law, are 3.445% for PWTL and 2.787% for PPTL. In case of PJTL, CERC has approved cost escalation subject to prudence check by LTTCs. If approved, this would increase the annual transmission charges for PJTL, by about 5.89% as per the TSA conditions.

CONTACT PERSON

POWERGRID Infrastructure Investment Trust

Compliance Officer - Anjana Luthra Plot No. 2, Sector-29 Gurgaon 122 001 Email: investors@pginvit.in

Tel: +91 124 282 3177 Fax: +91 124 282 3180 Website: www.pginvit.in

REGISTRAR AND TRANSFER AGENT

KFin Technologies Private Limited Selenium Tower-B, Plot No. 31 & 32, Gachibowli, Financial District, Nanakramguda, Serilingampally, Hyderabad - 500032, Telangana

Phone: 040-67162222 Fax: 040-23431551

Mandatory Disclosures

Details of revenue during the period, project-wise from the underlying projects

₹ in million

Particulars	From May 13, 2021 to
	September 30, 2021
PVTL	1,137.43
PKATL	273.26
PPTL	1,299.07*
PWTL	1,452.92*
PJTL	963.88

FINANCIAL STATEMENTS

Brief summary of the valuation as per full valuation report as at the end of the year

As per Securities and Exchange Board of India (Infrastructure Investment Trust), Regulations, 2014 (InvIT Regulations), the Trust is required to carry out independent valuation for its assets. RBSA Valuation Advisors LLP, has carried out a half yearly valuation for each of the 5 SPVs as an independent valuer.

Valuation Approach

All five SPVs are TBCB projects allotted under Build Own Operate and Maintain(BOOM) Model. The independent valuation of SPVs has been determined by the independent valuer using the Free cash flow to firm method under Discounted Cash Flow ('DCF") approach. The Enterprise value has been computed by discounting the free cash flows over the forecast period until the end of the life of the project and terminal value at the end of the forecast period using an appropriate Weighted Average Cost of Capital ("WACC").

The valuation summary of the specified SPVs is as follows:

Particulars	September 30, 2021		December 31, 2020 (Included in Final Offer Document)	
	Enterprise Value (₹ in million)	WACC (%)	Enterprise Value (₹ in million)	WACC (%)
PVTL	22,331.4	7.8%	23,136.1	7.8%
PKATL	4,405.1	7.5%	4,535.2	7.6%
PPTL	25,071.1	7.6%	25,976.4	7.7%
PWTL	28,325.7	7.6%	29,036.8	7.7%
PJTL	20,614.0	7.6%	21,163.0	7.6%
Total	100,747.3		103,847.5	

Details of changes during the year pertaining to

a) Addition and divestment of assets including the identity of the buyers or sellers, purchase or sale prices and brief details of valuation for such transactions

No addition and divestment of assets has been made after the initial public offering of the Trust.

b) Valuation of assets and NAV (as per the full valuation reports)

Refer annexures for details regarding valuation of assets and Pg. no. 67 of this report for details of NAV.

c) Borrowings or repayment of borrowings (standalone and consolidated)

No external borrowing at Consolidated level.

d) Credit Rating

The Trust was rated CARE AAA (Is); Provisional [ICRA] AAA (Stable), and Provisional CCR AAA/Stable by CARE Ratings Limited, ICRA Limited, and CRISIL Ratings Limited, respectively at the IPO stage.

During the period under review, the provisional ratings by ICRA Limited and CRISIL Ratings Limited have been converted into final ratings.

^{*}Revenue includes ₹ 35.26 million and ₹ 48.34 million, consequent to the order dated January 29, 2021 & January 25, 2021, passed by CERC for PPTL and PWTL respectively for providing relief due to change in law. However, the amount, when realized, shall be transferred to the Sponsor (net of any taxes and expenses) in terms of the respective share purchase agreements.



e) Sponsor, Investment Manager, Trustee, valuer, directors of the Trustee or Investment Manager or sponsor, etc.

There is no change in the Sponsor, Investment Manager, Trustee and Valuer. Changes in the directors of Sponsor, Investment Manager and Trustee are given hereunder:

Particulars	Name of the Entity	Directors of the Entity
Sponsor	POWERGRID	Shri. Sunil Kumar Sharma has ceased to be the director on the board w.e.f July 23, 2021.
Investment Manager	PUTL	Shri. Sunil Kumar Sharma has ceased to be the director on the board of IM w.e.f July 23, 2021.
Trustee	IDBI Trusteeship Services Ltd.	Shri. Satyajit Tripathy has ceased to be a director on the Board w.e.f. Sept. 17, 2021. Ms. Jayashree Ranade has been appointed as director on Board w.e.f. Sept. 20, 2021.

Clauses in trust deed, investment management agreement or any other agreement entered into pertaining to activities of InvIT

Except otherwise specified, during the period under review, there were no changes in trust deed and agreements entered into.

g) Any regulatory changes that has impacted or may impact cash flows of the underlying projects

Except otherwise specified, during the period under review, there were no regulatory changes that has impacted or may impact cash flows of the underlying projects.

h) Change in material contracts or any new risk in performance of any contract pertaining to the InvIT

Except otherwise specified, during the period under review, there were no changes in material contracts or any new risk in performance of any contract pertaining to the Trust.

i) Any legal proceedings which may have significant bearing on the activities or revenues or cash flows of the InvIT

Except otherwise specified in this report or its Annexures, during the period under review, there were no legal proceedings which may have significant bearing on the activities or revenues or cash flows of the Trust.

j) Any other material changes during the year

Except otherwise specified, during the period under review, there were no material changes during the year

Revenue of the InvIT for the last 5 years, project-wise

Being the first year of operations, Revenue of the PGInvIT for the last 5 years is not available.

Update on development of under-construction projects, if any

There are no under-construction projects under the Trust.

- Details of outstanding borrowings and deferred payments of InvIT including any credit rating(s), debt
 maturity profile, gearing ratios of the InvIT on a consolidated and standalone basis as at the end of the yearNo external borrowing at Consolidated level.
- The total operating expenses of the InvIT along with detailed break-up, including all fees and charges paid to the Investment Manager and any other parties, if any during the year

₹ in million

	Circumon
Particulars	13 May'21 to September'21
Repairs and maintenance of Transmission assets	123.72
Insurance expenses	78.41
Investment Manager fees	67.27
Project Manager fees	16.77
Valuation expenses	0.00
Trustee fees	0.35
Payment to auditors	0.20

₹ in million

Particulars	13 May'21 to September'21
Other expenses	32.72
Depreciation expense	1,176.84
Employee benefits expense	0.29
Impairment of property, plant & equipment and Goodwill	3,530.73
Finance costs	0.00
Total	5027.30

 Past performance of the InvIT with respect to unit price, distributions made and yield for the last 5 years, as applicable

Being the first year of operations, data for last 5 years is not available.

• Unit price quoted on the exchange at the beginning and end of the period, the highest and lowest unit price and the average daily volume traded during the financial year

Units of the Trust were listed on May 14, 2021 on BSE and NSE at ₹ 104.00. Total volume of trade at approximately 208.57 million Units. This translated to an average daily traded volume of approximately 1.08 million units during the period.

The Trust announced DPU of INR 4.5/unit for the period ended September 30, 2021.

Particulars	NSE	BSE
Price Information		
Unit Price at the beginning of the period (May 14, 2021)-closing price	102.99	102.98
Unit Price at the ending of the period (September 30, 2021)-closing price	120.46	120.53
Highest Unit Price	125.15	125.00
Lowest Unit Price	102.75	102.84
Volume Information		
Average Daily Volume Traded during the period (in Thousands)	2,019.67	130.55
Total Average Daily Volume Traded (on both BSE and NSE) (in Thousands)	1,075.	.11

• Details of all related party transactions during the year, value of which exceeds five per cent. of value of the InvIT (Assets)

Related Party Transactions are disclosed as part of Financial Statements.

Details of the monies lent by the the Trust to the SPVs:

₹ in million

Particulars	Opening Balance as on May 13, 2021	Loan given during the period	Loan repaid during the period	Closing Balance as on September 30, 2021
PVTL	-	7,839.88	-	7,839.88
PKATL	-	1,860.00	-	1,860.00
PPTL	-	13,005.00	-	13,005.00
PWTL	-	15,400.00	-	15,400.00
PJTL	-	11,829.95	-	11,829.95

Details of issue and buyback of units during the year, if any

Pursuant to the IPO of the PGInvIT, 909,999,200 units were issued to the unit holders.

Buyback of Units:

During the period under review there was no buy back of any securities by the Trust.

• Brief details of material and price sensitive information

Except otherwise specified or disclosed to the Exchange from time to time, during the period under review, there were no material changes, events or material and price sensitive information to be disclosed for the Trust.

Brief details of material litigations and regulatory actions-

Except otherwise specified in this report or its annexures, there are no material litigation and actions by regulatory authorities currently pending against the Trust, the Sponsor and the Project Manager, the Investment Manager, or any of their Associates and the Trustee. For the Trust, Investment Manager and for Sponsor or Project Manager, outstanding cases and/or regulatory action which involve an amount exceeding INR 700.89 million, INR 10.80 million and INR 19,335.50 million (being 5% of the total consolidated revenue or consolidated networth of the respective entity, whichever is lower) have been considered material, respectively for the review period.

Regulatory - Except otherwise specified, during the period under review, there were no regulatory changes that has impacted or may impact the underlying projects.

Risk factors

The Trust constantly monitor the risks associated with its business and adequate steps are taken to mitigate these risks. Major risks are as follows:

A. Financial health of Customer

Delay in payment of billed transmission charges by customers to the CTU under sharing regulations may affect the cash flows and results of operations.

B. Ability to operate and maintain target availability

Inability of Project Manager to ensure operate and maintain our power transmission projects to achieve prescribed availability may adversely impact the cash flows.

C. Distributions to our Unitholders

Inability to make distributions as per investor expectations or anticipation could materially and adversely affect the market price of our Units

D. Increase in Costs

The transmission charges under TSAs are largely fixed. Increase in O&M costs due to factors beyond our control could adversely impact profitability.

E. Growth

Highly competitive environment of power transmission sector and increased competitive pressure could adversely affect the ability of the Investment Manager to execute the growth strategy.

F. Unforeseen Events

Any force majeure event rendering our project inoperable and not covered by insurance or TSA can adversely impact the results of operations and cash flows.

G. Control of Government of India

There is no assurance that the Investment Manager Board will at all times be in compliance with the requirements for board constitution under the InvIT Regulations.

H. Novel Coronavirus ("COVID-19")

We cannot predict the effect any event like epidemics, pandemics such as Covid-19, weather conditions, natural disasters, etc. will have on our business, prospects, financial condition, results of operations, cash flows, future operations and performance.

Note: Detailed risk factors are provided in the Final Offer Document.

FINANCIAL STATEMENTS

Corporate Governance Report

OUR GOVERNANCE STRUCTURE AND PHILOSOPHY

POWERGRID Unchahar Transmission Limited is the Investment Manager of the Trust and has been designated as such pursuant to the Investment Management Agreement dated December 18, 2020. The Investment Manager has been appointed by the Trustee and is responsible for day-to-day management and administration of InvIT Assets and making investment decisions with respect to the underlying assets or projects of the Trust, including any further investment or divestment of its assets, in accordance with InvIT Regulations and the Investment Management Agreement entered into in relation to the Trust.

The Investment Manager's Corporate Governance pillars include its Board of Directors, its key personnel, led by a Chief Executive Offer, Committees of the Board and a Corporate Governance Framework comprising Code of Conduct and various policies in relation to the Trust. The Corporate Governance Framework is detailed in the Final Offer Document dated May 6, 2021 related with the PGInvIT IPO.

BOARD OF DIRECTORS

Detailed information about the members of the Board of Directors of the Investment Manager has been brought out elsewhere in this Report and is also available on the Trust's website. The collective experience of the directors of the Investment Manager covers a broad range of commercial experience, particularly experience in infrastructure sector (including the applicable sub-sector), investment management or advisory and financial matters.

BOARD COMMITTEES

The Investment Manager has constituted following Committees, in relation to the Trust, as disclosed in PGInvIT's Final Offer Document dated May 6, 2021.

i) Investment Committee

The terms of reference of the Investment Committee inter alia include reviewing the investment decisions with respect to the underlying assets or projects of the Trust from the Sponsor, including any further investments or divestments to ensure protection of the interest of unitholders; undertaking all functions in relation to protection of Unitholders' interests including reviewing agreements or transactions in this regard; approving proposals in relation to acquisition of assets, further issue of units; overseeing activities of the Project Manager; and formulating any policy for the Investment Manager as necessary.

ii) Audit Committee

The terms of reference of the Audit Committee inter alia include examination of the financial statement of Investment Manager and the auditors' report thereon;

providing recommendations to the Board for various activities like proposed distributions, appointment/ remuneration of the statutory auditors of the Trust including approving payments to them; overseeing the Trust's financial reporting process and disclosure of its financial information; reviewing the annual financial statements and auditor's report thereon, periodic financial statements; approval of transactions of the Trust with related parties; scrutinising loans and investments of the Trust; reviewing all valuation reports, evaluating financial controls and risk management systems of the Trust, reviewing the adequacy of the internal control systems of the Trust; activities related to internal auditors; reviewing the findings of any internal investigations in relation to the Trust, into matters where there is suspected fraud or irregularity or a failure of internal control systems of a material nature and reporting the matter to the Board.

iii) Stakeholders' Relationship Committee

The terms of reference of the Stakeholders' Relationship Committee inter alia includes resolving grievances of the Unitholders, including complaints related to the transfer of Units, non-receipt of annual report and non-receipt of declared distributions; review of any litigation related to Unitholders' grievances; update Unitholders on acquisition / sale of assets by the Trust and any change in the capital structure of the SPVs; reporting specific material litigation related to Unitholders' grievances to the IM Board; and approve the report on investor grievances to be submitted to the Trustee.

In addition, the Investment Manager has also constituted a Corporate Social Responsibility Committee. The responsibilities of the CSR Committee inter alia includes formulating and recommending to the IM Board, a corporate social responsibility policy ("CSR Policy"); reviewing the amount of expenditure to be incurred on the activities to be undertaken by the Investment Manager, to monitor CSR policy on an ongoing basis.

POLICIES

The Investment Manager, has adopted following policies in relation to the Trust.

Distribution Policy

The Investment Manager has adopted the Distribution Policy as disclosed in Final Offer Document to ensure proper and timely distribution of Distributable Income of the Trust. The Distributable Income of the Trust is calculated in accordance with the Distribution Policy, InvIT Regulations and any circular, notification or guidelines issued thereunder. In line with the Distribution Policy, the InvIT Assets shall distribute not less than 90% of each of their net distributable cash flows to the Trust and the Trust shall distribute at least 90% of the Distributable

Income to the Unitholders. Distribution shall be declared and made not less than once every quarter except for the first distribution.

Unpublished Price Sensitive Information (UPSI) Policy

The Investment Manager has adopted the UPSI Policy, as disclosed in Final Offer Document, to ensure that the Trust complies with applicable law, including the InvIT Regulations or such other Indian laws, regulations, rules or guidelines prohibiting insider trading and governing disclosure of material, unpublished price sensitive information.

Code of Conduct

The Investment Manager has adopted a Code of Conduct in relation to the Trust, as disclosed in Final Offer Document. The Trust and the Parties to the Trust shall comply with the Code at all times, in accordance with the InvIT Regulations.

Borrowing Policy

The Investment Manager has adopted the Borrowing Policy in relation to the Trust as disclosed in Final Offer Document to ensure that all funds borrowed in relation to the Trust are in compliance with the InvIT Regulations.

Policy on appointment of the auditor and valuer of the Trust

The Investment Manager has adopted the appointment policy, as disclosed in Final Offer Document, for appointment of auditor and valuer to the Trust in accordance with the InvIT Regulations.

Policy for Determining Materiality of Information for Periodic Disclosures of the Trust

The Investment Manager has adopted the Materiality of Information Policy outlining the process and procedures for determining materiality of information in relation to periodic disclosures on the Trust's website, to the stock exchanges and to all stakeholders at large, in relation to the Trust.

Policy on Related Party Transactions

The Investment Manager has adopted the Policy on Related Party Transactions as disclosed in Final Offer Document to regulate the transactions of the Trust with its related parties based on the laws and regulations applicable to the Trust and best practices to ensure proper approval, supervision and reporting of the transactions between the Trust and its related parties.

The policies are available on the website of PGInvIT.

Statement of Standalone Assets and Liabilities

as at September 30, 2021

	₹ in million
Particulars	As at September 30, 2021
ASSETS	
Non-current assets	
(a) Property, Plant and Equipment	-
(b) Capital work-in-progress	-
(c) Other Intangible assets	-
(d) Financial Assets	
(i) Investments	39,606.87
(ii) Loans	49,934.83
(iii) Other non-current financial assets	-
(e) Other non-current assets	4.15
	89,545.85
Current assets	
(a) Inventories	-
(b) Financial Assets	
(i) Trade receivables	-
(ii) Cash and cash equivalents	4,096.32
(iii) Loans	-
(iv) Other current financial assets	-
(c) Other current assets	-
	4,096.32
Total Assets	93,642.17
EQUITY AND LIABILITIES	
Equity	
(a) Unit Capital	90,999.92
(b) Other Equity	2,642.14
	93,642.06
Liabilities	
Non-current Liabilities	
(a) Financial Liabilities	
i) Borrowings	-
(b) Deferred Tax Liabilities(Net)	-
(c) Other Non-current Liabilities	-
	-
Current liabilities	
(a) Financial Liabilities	
(i) Borrowings	-
(ii) Lease Liability	-
(iii) Trade payables	
(a) total outstanding dues of micro enterprises and small enterprises	-
(b) total outstanding dues of creditors other than micro enterprises and small enterprises.	-
(iv) Other current financial liability	-
(b) Other Current Liabilities	-
(c) Provisions	0.11
(d) Current Tax Liabilities (Net)	_
	0.11
Total Equity and Liabilities	93,642.17

Being the first year of operation of the InvIT, comparative information for the immediately preceding half year as well as for the corresponding half year in the immediately preceding financial year are not available.



Statement of Standalone Un-audited Financial Results

for the half year ended September 30, 2021

₹ in million

		₹ in million
	Particulars	For the half year ended September 30, 2021
ī	INCOME	
	Revenue From Operations	4,168.06
	Other Income	0.11
	Total Income (I)	4,168.17
П	EXPENSES	
	Investment manager fees	67.27
	Project manager fees	-
	Trustee fee	0.35
	Payment to Auditor	
	- Statutory Audit Fees	-
	- Other Services (Including Tax Audit & Certifications)	0.05
	Valuation Expenses	-
	Employee benefits expense	-
	Finance costs	-
	Depreciation and amortization expense	-
	Impairment of Investment in Subsidiaries	1,458.22
	Other expenses	0.09
	Total expenses (II)	1,525.98
Ш	Profit/(loss) before tax (I-II)	2,642.19
IV	Tax expense:	
	Current tax – Current Year	0.05
	– Earlier Years	-
	Deferred tax	-
	Total tax expenses (IV)	0.05
V	Profit for the period after tax (III-IV)	2,642.14
VI	Other Comprehensive Income	
	A Items that will not be reclassified to profit or loss (net of tax)	-
	B Items that will be reclassified to profit or loss(net of tax)	-
	Total Other Comprehensive Income for the period (VI)	-
VII	Total Comprehensive Income for the period (V+VI)	2,642.14
VIII	Earnings per Unit	
	(1) Basic (in ₹)	3.66
	(2) Diluted (in ₹)	3.66
		•

Being the first year of operation of the InvIT, comparative information for the immediately preceding half year as well as for the corresponding half year in the immediately preceding financial year are not available.

47

Notes:

1. The above unaudited Standalone interim financial results for the half year ended September 30, 2021 have been reviewed and approved by the Board of Directors of POWERGRID Unchahar Transmission Limited ('Investment Manager') at its meeting held on November 09, 2021.

45-68 >

FINANCIAL STATEMENTS

- 2. The unaudited standalone interim financial information comprises of the Statement of Profit and Loss and notes thereon of POWERGRID Infrastructure Investment Trust ("PGInvIT"/"Trust"), for the half year ended September 30, 2021 ("Interim Financial Information"). The Interim Financial Information has been prepared in accordance with recognition and measurement principles of Indian Accounting Standard 34 Interim Financial Reporting (Ind AS 34), notified under the Companies (Indian Accounting Standards) Rules, 2015, as amended, prescribed under Section 133 of the Companies Act 2013 ("Ind AS") read with SEBI (Infrastructure Investment Trusts) Regulations, 2014 and the circulars issued thereunder ("InvIT Regulations"). However, it is not a complete or condensed set of financial statements under Ind AS 34 since it omits various disclosures required by Ind AS 34 as the requirement of preparing financial information is primarily governed by the InvIT Regulations.
- 3. POWERGRID Infrastructure Investment Trust (the "Trust") has paid the consideration for acquisition of 74% equity share capital of POWERGRID Vizag Transmission Limited ('PVTL'), POWERGRID Kala Amb Transmission Limited ('PKATL'), POWERGRID Parli Transmission Limited ('PPTL'), POWERGRID Warora Transmission Limited ('PWTL') and POWERGRID Jabalpur Transmission Limited ('PJTL') from Power Grid Corporation of India Limited on May 13, 2021 pursuant to separate share purchase agreements.
- 4. Revenue from operations comprises of interest income on loans to subsidiaries and dividend from subsidiaries.
- 5. The Subsidiaries are mainly engaged in the business of transmission of electricity and earns revenue pursuant to the long-term transmission service agreements (TSAs) with designated Inter-state customers. In addition, maintaining the availability of the assets in excess of 98% gives the subsidiaries the right to claim incentives under the respective TSAs. Due to the continuing COVID-19 pandemic, various lockdowns were declared by the Central/ State Governments/ Local Authorities from time to time. However, as per the Government of India guidelines, power transmission units and services falls under the category of essential services and were exempted from the said lockdown. The Group has considered various internal and external information available up to the date of approval of Financial Results and there has been no material impact of COVID-19 pandemic on the operations of the Subsidiaries for the Half year ended 30th September 2021.
- 6. Pursuant to the Investment Management Agreement dated December 18, 2020, Investment Manager fees is aggregate of
 - a. ₹72,500,000 per annum, in relation to the initial SPVs; and
 - b. 0.10% of the aggregate Gross Block of all Holding Companies and SPVs acquired by the InvIT after the execution of this agreement.

Further, the management fee set out above shall be subject to escalation on an annual basis at the rate of 6.75% of the management fee for the previous year. Any applicable taxes, cess or charges, as the case may be, shall be in addition to the management fee.

During the period, Trust has not acquired any assets other than initial SPVs.

Investment Manager Fees includes ₹ 24.38 million for the period from December 18, 2020 to March 31, 2021.

- 7. The carrying amounts of the Investment in subsidiaries have been impaired for the period ended on September 30, 2021 based upon the valuation done by an external independent valuation expert.
- 8. The Trust is rated as "CCR AAA/Stable" from CRISIL, "ICRA AAA/Stable" from ICRA and "CARE AAA(Is)/Stable" from CARE.



Additional Disclosures as required by paragraph 6 of Annexure A to the SEBI Circular No. CIR/IMD/DF/127/2016

A) Statement of Net Distributable Cash Flows (NDCFs) of PGInvIT

₹ in million

	₹ in million
Particulars	For the half year ended on September 30, 2021
Cash flows received from Portfolio Assets in the form of interest/accrued interest/ additional interest	2,797.03
Add: Cash flows received from Portfolio Assets in the form of dividend	1,371.03
Add: Cash flows/ Proceeds from the Portfolio Assets towards the repayment of the debt issued to the Portfolio Assets by the Trust	-
Add: Cash Flow / Proceeds from the Portfolio Assets for a capital reduction by way of a buy back or any other means as permitted, subject to applicable law	-
Add: Cash Flow / Proceeds from the sale of the Portfolio Assets not distributed pursuant to an earlier plan to reinvest, or if such proceeds are not intended to be invested subsequently	-
Less: Costs/retentions associated with sale of the Portfolio Assets	
(a) Related debts settled or due to be settled from sale proceeds of Portfolio Assets	
(b) Transaction costs paid on sale of the assets of the Portfolio Assets; and	
(c) Capital gains taxes on sale of assets/shares in Portfolio Assets/other investments	-
Add: Any other income accruing at the Trust level and not captured above, including but not limited to interest/return on surplus cash invested by the Trust	0.11
Total cash inflow at the InvIT level (A)	4,168.17
Less: Any payment of fees, interest and expenses incurred at the Trust level, including but not limited to the fees of the Investment Manager, Trustee, Auditor, Valuer, Credit Rating Agency	-67.65
Less: Reimbursement of expenses in relation to the Initial Public Issue of units of the Trust, if any	-
Less: Repayment of external debt (principal), net of any debt raised by refinancing of existing debt or/and any new debt raised	-
Less: Net cash set aside to comply with DSRA under loan agreements, if any.	-
Less: Income tax (if applicable) at the standalone Trust level and payment of other statutory dues	-4.20
Less: Proceeds reinvested or planned to be reinvested as per Regulation 18(7)(a) of the InvIT Regulations	-
Less: Amount invested in any of the Portfolio Assets for service of debt or interest	-
Less: Any provision or reserve deemed necessary by the Investment Manager for expenses which may be due in the intervening period till next proposed distribution, but for which there may not be commensurate amounts available by the date such expenses become due.	-
Add: Net proceeds from fresh issuance of units by the Trust	-
Add/Less: Any other adjustment to be undertaken by the IM Board to ensure that there is no double counting of the same item for the above calculations	-0.11
Total cash outflow/retention at the InvIT level (B)	-71.96
Net Distributable Cash Flows (C) = (A+B)	4,096.21

Statements of Earning per Unit

STATUTORY REPORTS

Basic EPU amounts are calculated by dividing the profit for the year/period attributable to Unit holders by the weighted average number of units outstanding during the year/period.

Diluted EPU amounts are calculated by dividing the profit attributable to unit holders by the weighted average number of units outstanding during the period plus the weighted average number of units that would be issued on conversion of all the dilutive potential units into unit capital.

The following reflects the profit and unit data used in the basic and diluted EPU computation:

Particulars	For the half year ended on September 30, 2021	
Profit after tax for calculating basic and diluted EPU (₹ in million)	2,642.14	
Weighted average number of units in calculating basic and diluted EPU (No. in million)	722.31	
Earnings Per Unit		
Basic (Rupees/unit)	3.66	
Diluted (Rupees/unit)	3.66	

Contingent Liabilities

There are no contingent Liabilities at Trust Level

Statement of Capital Commitments

There are no capital commitments at Trust Level



Related party disclosures of POWERGRID Infrastructure Investment Trust

(A) Disclosure as per Ind AS 24 - "Related Party Disclosures"

(a) Subsidiaries

Name of entity	Place of business/ country of incorporation	Proportion of Ownership Interest as at September 30, 2021
POWERGRID Vizag Transmission Limited	India	74%
POWERGRID Kala Amb Transmission Limited	India	74%
POWERGRID Parli Transmission Limited	India	74%
POWERGRID Warora Transmission Limited	India	74%
POWERGRID Jabalpur Transmission Limited	India	74%

(b) Other related parties

Name of entity	Place of business/country of incorporation	Relationship with Trust
Power Grid Corporation of India Limited	India	Sponsor and Project Manager /
		Entity with significant influence

(B) Disclosure as per Regulation 2(1)(zv) of the InvIT Regulations

(a) Parties to Trust

Name of entity	Place of business/country of incorporation	Relationship with Trust
Power Grid Corporation of India Limited	India	Sponsor and Project Manager
POWERGRID Unchahar	India	Investment Manager
Transmission Limited		
IDBI Trusteeship Services Limited	India	Trustee

(b) Promoters of the parties to Trust specified in (a) above

Name of entity	Promoter
Power Grid Corporation of India Limited	Government of India
POWERGRID Unchahar Transmission Limited	Power Grid Corporation of India Limited
IDBI Trusteeship Services Limited	IDBI Bank Limited
	Life Insurance Corporation
	General Insurance Corporation

(C) Directors of the parties to Trust specified in (a) above

(i) Directors of Power Grid Corporation of India Limited:

Shri K. Sreekant

Smt. Seema Gupta

Shri Vinod Kumar Singh

M. Taj Mukarrum

Shri Abhay Choudhary

Shri M.N. Venkatesan

Shri Dilip Nigam

Shri Mritunjay Kumar Narayan

(ii) Directors of POWERGRID Unchahar Transmission Limited

Smt. Seema Gupta

Shri A K Singhal

Shri M.N. Venkatesan

51

(iii) Directors of IDBI Trusteeship services LTD

Shri J. Samuel Joseph

Shri Ravishankar G. Shinde

Smt. Jayashree Ranade

Smt. Madhuri J. Kulkarni

Smt. Padma V. Betai

(D) The outstanding balances of related parties are as follows:

(₹ in million)

Particulars	As at September 30, 2021
Amounts Receivable	
Loans to subsidiaries	
POWERGRID Vizag Transmission Limited	7,839.88
POWERGRID Kala Amb Transmission Limited	1,860.00
POWERGRID Parli Transmission Limited	13,005.00
POWERGRID Warora Transmission Limited	15,400.00
POWERGRID Jabalpur Transmission Limited	11,829.95

45-68 >

FINANCIAL STATEMENTS

(E) The transactions with related parties during the period are as follows: -

(₹ in million)

Particulars	For the period	
	ended on	
	September 30, 2021	
POWERGRID Vizag Transmission Limited		
(Subsidiary)		
Loan to Subsidiary	7,839.88	
Income - Interest on loan to subsidiary	439.14	
Income - Dividend received from subsidiary	484.22	
Total	8,763.24	
POWERGRID Kala Amb Transmission Limited (Subsidiary)		
Loan to Subsidiary	1,860.00	
Income - Interest on loan to subsidiary	104.19	
Income - Dividend received from subsidiary	82.15	
Total	2,046.34	
POWERGRID Parli Transmission Limited (Subsidiary)		
Loan to Subsidiary	13,005.00	
Income - Interest on loan to subsidiary	728.46	
Income - Dividend received from subsidiary	383.75	
Total	14,117.21	
POWERGRID Warora Transmission Limited (Subsidiary)		
Loan to Subsidiary	15,400.00	
Income - Interest on loan to subsidiary	862.60	
Income - Dividend received from subsidiary	276.50	
Total	16,539.10	

(₹ in million)

(\(\text{\text{III}}\)		
Particulars	For the period	
	ended on	
	September 30, 2021	
POWERGRID Jabalpur Transmission Limited		
(Subsidiary)		
Loan to Subsidiary	11,829.95	
Income - Interest on loan to subsidiary	662.64	
Income - Dividend received from subsidiary	144.41	
Total	12,637.00	
POWERGRID Unchahar Transmission Limited		
(Investment Manager)		
Payment of Investment Manager fee (Including Taxes)	67.27	
IDBI Trusteeship Services Limited		
(Trustee)		
Payment of Trustee fee (Including Taxes)	0.35	
POWER GRID CORPORATION OF INDIA LIMITED		
(Sponsor and Project Manager)		
Purchase of Equity Shares of PVTL	11,561.36	
Purchase of Equity Shares of PKATL	2,022.92	
Purchase of Equity Shares of PJTL	7,234.13	
Purchase of Equity Shares of PWTL	10,327.52	
Purchase of Equity Shares of PPTL	9,919.16	
Issue of Unit Capital	41,065.09	

During the half year ended September 30, 2021, POWERGRID Infrastructure Investment Trust (the "Trust") has acquired 74% equity share capital of POWERGRID Vizag Transmission Limited ('PVTL'), POWERGRID Kala Amb Transmission Limited ('PKATL'), POWERGRID Parli Transmission Limited ('PPTL'), POWERGRID Warora Transmission Limited ('PWTL') and POWERGRID Jabalpur Transmission Limited ('PJTL') from Power Grid Corporation of India Limited.

Summary of the valuation report dated February 26, 2021 issued by the independent valuer appointed under the InvIT Regulations, expressing opinion on the fair valuation of the specified SPVs as of December 31, 2020 is as follows:

(₹ in million)

SPV	WACC	Enterprise Value	Equity Value	No. of Shares	Value per share (₹)
PVTL	7.80%	23,136.10	15,313.80	209,730,000	73.0
PKATL	7.60%	4,535.20	2,679.50	61,000,000	43.9
PPTL	7.70%	25,976.40	13,138.60	322,100,000	40.8
PWTL	7.70%	29,036.80	13,679.50	393,300,000	34.8
PJTL	7.60%	21,163.00	9,582.10	226,910,000	42.2

Valuation was done as per the discounted cash flow method under the income approach.

For and on behalf of the Board of Directors POWERGRID UNCHAHAR TRANSMISSION LIMITED (As an Investment Manager of POWERGRID Infrastructure Investment Trust)

Seema Gupta Chairman DIN: 06636330

Place: Gurugram Date: November 09, 2021

53

Independent Auditor's Review Report on the Half Yearly Unaudited Standalone Financial Information of the Trust Pursuant to the Regulation 23 of the Securities and Exchange Board of India (Infrastructure Investment Trusts) Regulations, 2014 as amended

To the Board of Directors of POWERGRID UNCHAHAR TRANSMISSION LIMITED (As the Investment Manager of POWERGRID INFRASTRUCTURE INVESTMENT TRUST)

- 1. We have reviewed the accompanying statement of unaudited standalone financial information of POWERGRID INFRASTRUCTURE INVESTMENT TRUST (the "Trust"), consisting of the Statement of profit and loss, explanatory notes thereto and the additional disclosures as required in paragraph 6 of Annexure A to the SEBI Circular No. CIR/IMD/DF/127/2016 dated November 29, 2016 ("SEBI Circular") for the half year ended September 30, 2021 (the 'Statement') attached herewith, being prepared by POWERGRID UNCHAHAR TRANSMISSION LIMITED (the 'Investment Manager') pursuant to the requirements of Regulation 23 of the Securities and Exchange Board of India (Infrastructure Investment Trusts) Regulations, 2014 as amended, read with the SEBI Circular.
- 2. The Statement which is the responsibility of the Investment Manager and has been approved by the Board of Directors of the Investment Manager, has been prepared in accordance with the recognition and measurement principles laid down in Indian Accounting Standard 34, Interim Financial Reporting (Ind AS 34) read with Rule 2(1)(a) of Companies (Indian Accounting Standards) Rules, 2015 (as amended) read with the SEBI Circular and other accounting principles generally accepted in India. Our responsibility is to express a conclusion on the Statement based on our review.
- 3. We conducted our review of the Statement in accordance with the Standard on Review Engagements (SRE) 2410, "Review of Interim Financial Information Performed by the Independent Auditor of the Entity" issued by the Institute of Chartered Accountants of India. This standard requires that we plan and perform the review to obtain moderate assurance as to whether the Statement is free of material misstatement. A review of interim financial information consists of making inquiries, primarily of Investment Manager personnel responsible for financial and accounting matters, and applying analytical and other review procedures. A review is substantially less in scope than an audit conducted in accordance with Standards on Auditing and consequently does not enable us to obtain assurance that we would become aware of all significant matters that might be identified in an audit. Accordingly, we do not express an audit opinion.
- 4. Based on our review conducted as above, nothing has come to our attention that causes us to believe that the accompanying Statement, prepared in accordance with the recognition and measurement principles laid down in the applicable Indian Accounting Standards ('Ind AS') as defined in Rule 2(1)(a) of the Companies (Indian Accounting Standards) Rules, 2015 (as amended) and other accounting principles generally accepted in India has not disclosed the information required to be disclosed in terms of Regulation 23 of the SEBI (Infrastructure Investment Trusts) Regulations, 2014 as amended, read with the SEBI Circular, including the manner in which it is to be disclosed, or that it contains any material misstatement.

For S K Mittal & Co

Chartered Accountants FRN: 001135N

(CA Gaurav Mittal)

Partner

Membership Number: 099387 UDIN: 21099387AAAAFT2381

Place: Gurugram

Date: November 09, 2021



Consolidated Statement of Assets and Liabilities

as at September 30, 2021

	₹ in million As at
Particulars	September 30, 2021
ASSETS	
Non-current assets	
(a) Property, Plant and Equipment	99,827.28
(b) Capital work-in-progress	32.54
(c) Goodwill on business Acquisition	6,045.18
(d) Other Intangible assets	1,648.68
(e) Financial Assets	
(i) Investments	-
(ii) Loans	-
(iii) Other non-current financial assets	-
(f) Other non-current assets	517.90
	108,071.58
Current assets	
(a) Inventories	309.93
(b) Financial Assets	-
(i) Trade receivables	2,169.07
(ii) Cash and cash equivalents	6,796.50
(iii) Bank Balances other than cash & cash Equivalents	10.16
(iv) Loans	-
(v) Other current financial assets	1,334.36
(c) Other current assets	52.48
(-)	10,672.50
Total Assets	118,744.08
EQUITY AND LIABILITIES	
Equity	
(a) Unit Capital	90,999.92
(b) Other Equity	636.51
(c) Non Controlling Interest	13,211.24
· · · · · · · · · · · · · · · · · · ·	104,847.67
Liabilities	
Non-current Liabilities	
(a) Financial Liabilities	
i) Borrowings	-
(b) Deferred Tax Liabilities (Net)	13,032.72
(c) Other Non-current Liabilities	-
· ·	13,032.72
Current liabilities	
(a) Financial Liabilities	
(i) Trade payables	
(a) total outstanding dues of micro enterprises and small enterprises	-
(b) total outstanding dues of creditors other than micro enterprises and small enterprises	6.28
(ii) Other current financial liability	809.62
(b) Other Current Liabilities	28.48
(c) Provisions	5.37
(d) Current Tax Liabilities (Net)	13.94
·· · · · · · · · · · · · · · · · · · ·	863.69
Total Equity and Liabilities	118,744.08

Being the first year of operation of the InvIT, comparative information for the immediately preceding half year as well as for the corresponding half year in the immediately preceding financial year are not available.

Statement of Consolidated Un-audited Financial Results

for the Period ended September 30, 2021

₹ in million

Half Yearly Report 2021-22

	₹ in mill	
	Particulars	For the period ended
		September 30, 2021
<u> </u>	INCOME	
	Revenue From Operations	5,126.56
	Other Income	98.82
	Total Income (I)	5,225.38
II	EXPENSES	
	Repairs and maintenance of Transmission assets	123.72
	Insurance expenses	78.41
	Investment manager fees	67.27
	Project manager fees	16.77
	Trustee fee	0.35
	Payment to Auditor	
	- Statutory Audit Fees	-
	 Other Services (Including Tax Audit & Certifications) 	0.20
	Valuation Expenses	-
	Employee benefits expense	0.29
	Other expenses	32.72
	Finance costs	-
	Depreciation and amortization expense	1,176.84
	Impairment of Goodwill	3,530.73
	Total expenses (II)	5,027.30
Ш	Profit/(loss) before tax (I-II)	198.08
IV	Tax expense:	
	Current tax – Current Year	103.01
	– Earlier Years	-
	Deferred tax	131.39
	Total tax expenses (IV)	234.40
V	Profit for the period after tax (III-IV)	-36.32
VI	Other Comprehensive Income	
	Items that will not be reclassified to profit or loss(net of tax)	-
	Items that will be reclassified to profit or loss (net of tax)	-
	Total Other Comprehensive Income for the period (VI)	-
VII	Total Comprehensive Income for the period (V+VI)	-36.32
	Net Profit Attributable to:	
	Owners of the Trust	682.75
	Non-Controlling Interest	-719.07
	Other Comprehensive Income Attributable to:	
	Owners of the Trust	-
	Non-Controlling Interest	_
	Total Comprehensive Income attributable to:	
	Owners of the Trust	682.75
	Non-Controlling Interest	-719.07
VIII	Earnings per Unit	7 15.07
	(1) Basic (in ₹)	0.95
	(2) Diluted (in ₹)	0.95
	(2) Diracea (III V)	0.93

Being the first year of operation of the InvIT, comparative information for the immediately preceding half year as well as for the corresponding half year in the immediately preceding financial year are not available.

Notes:

- 1. The above unaudited consolidated interim financial results for the half year ended September 30, 2021, has been reviewed and approved by the Board of Directors of POWERGRID Unchahar Transmission Limited ('Investment Manager') at its meeting held on November 09, 2021.
- 2. The unaudited consolidated interim financial information comprises of the Statement of Profit and Loss and notes thereon of POWERGRID Infrastructure Investment Trust ('PGInvIT' or 'the Trust') and its subsidiaries (together, 'the Group'), for the half year ended September 30, 2021 ("Interim Financial Information"). The Interim Financial Information has been prepared in accordance with recognition and measurement principles of Indian Accounting Standard 34 Interim Financial Reporting, notified under the Companies (Indian Accounting Standards) Rules, 2015, as amended, prescribed under Section 133 of the Companies Act 2013 ("Ind AS"), read with SEBI (Infrastructure Investment Trusts) Regulations, 2014 and the circulars issued thereunder ("InvIT Regulations"). However, it is not a complete or condensed set of financial statements under Ind AS 34 since it omits various disclosures required by Ind AS 34 as the requirement of preparing financial information is primarily governed by the InvIT Regulations.
- 3. POWERGRID Infrastructure Investment Trust (the "Trust") has paid the consideration for acquisition of 74% equity share capital of POWERGRID Vizag Transmission Limited ('PVTL'), POWERGRID Kala Amb Transmission Limited ('PKATL'), POWERGRID Parli Transmission Limited ('PVTL'), POWERGRID Warora Transmission Limited ('PWTL') and POWERGRID Jabalpur Transmission Limited ('PJTL') from Power Grid Corporation of India Limited on May 13, 2021. Accordingly, the revenue and corresponding expenses of PVTL, PKATL, PPTL, PWTL & PJTL included in the consolidated interim financial information pertains to the period from May 13, 2021, to September 30, 2021. Being the first year of operation of the InvIT, comparative information for the immediately preceding quarter as well as for the corresponding quarter in the immediately preceding financial year are not available.
- 4. Three of the Initial Portfolio Assets (PWTL, PPTL and PJTL) incurred additional costs in the construction of their transmission assets due to change in law. Accordingly, the three Initial Portfolio Assets had filed petitions before the CERC seeking additional amounts on account of change in law. While CERC has passed orders in favour of PWTL and PPTL during FY 2020-21, order on the petition filed by PJTL has been passed by CERC on October 28, 2021.
 - Revenue from operation includes ₹83.60 million recognized during the period ended on September 30, 2021, consequent to the order dated January 29, 2021 & January 25, 2021, passed by CERC for PPTL and PWTL respectively for providing relief due to change in law. However, the amount, when realized, shall be transferred to the Sponsor (net of any taxes and expenses) in terms of the Share Purchase Agreement.
- 5. Pursuant to the Project Implementation and Management Agreement dated January 23, 2021, Project Manager is entitled to fees @ 15% of the aggregate annual fees payable under the O&M Agreements. Any applicable taxes, cess or charges, as the case may be, shall be in addition to the fee.
- 6. Pursuant to the Investment Management Agreement dated December 18, 2020, Investment Manager fees is aggregate of
 - a. ₹72,500,000 per annum, in relation to the initial SPVs; and
 - 0.10% of the aggregate Gross Block of all Holding Companies and SPVs acquired by the InvIT after the execution of this agreement.

Further, the management fee set out above shall be subject to escalation on an annual basis at the rate of 6.75% of the management fee for the previous year. Any applicable taxes, cess or charges, as the case may be, shall be in addition to the management fee.

During the period, Trust has not acquired any assets other than initial SPVs.

Investment Manager Fees includes ₹ 24.38 million for the period from December 18, 2020 to March 31, 2021.

57

45-68 >

- 7. The carrying amounts of the Groups' non-financial assets have been impaired for the period ended on September 30, 2021 based upon the valuation done by an external independent valuation expert.
- 8. The Group is mainly engaged in the business of transmission of electricity and earns revenue pursuant to the long-term transmission service agreements (TSAs) with designated Inter-state customers. In addition, maintaining the availability of the assets in excess of 98% gives the subsidiaries the right to claim incentives under the respective TSAs. Due to the continuing COVID-19 pandemic, various lockdowns were declared by the Central/ State Governments/ Local Authorities from time to time. However, as per the Government guidelines, transmission units and services were exempted from the said lockdown restrictions. The Group has considered various internal and external information available up to the date of approval of financial results in assessing the impact of COVID-19 pandemic on the financial results for the half year ended September 30, 2021 & there has been no material impact on the operations or profitability of the group during the half year ended September 30, 2021. The Group will continue to monitor any material changes to future economic conditions.
- 9. NAV as per Independent Valuer (INR/Unit) per unit of the Trust is ₹ 99.93 as on September 30, 2021.
- 10. The Trust is rated as "CCR AAA/Stable" from CRISIL, "ICRA AAA/Stable" from ICRA and "CARE AAA(Is)/Stable" from CARE.

Additional Disclosures as required by paragraph 6 of Annexure A to the SEBI Circular No. CIR/IMD/DF/127/2016

A) Statement of Net Distributable Cash Flows (NDCFs) of PGInvIT

₹ in million

₹i	
Particulars	For the half year ended on September 30, 2021
Cash flows received from Portfolio Assets in the form of interest/accrued interest/ additional interest	2,797.03
Add: Cash flows received from Portfolio Assets in the form of dividend	1,371.03
Add: Cash flows/ Proceeds from the Portfolio Assets towards the repayment of the debt issued to the Portfolio Assets by the Trust	-
Add: Cash Flow / Proceeds from the Portfolio Assets for a capital reduction by way of a buy back or any other means as permitted, subject to applicable law	-
Add: Cash Flow / Proceeds from the sale of the Portfolio Assets not distributed pursuant to an earlier plan to reinvest, or if such proceeds are not intended to be invested subsequently	-
Less: Costs/retentions associated with sale of the Portfolio Assets	
(a) Related debts settled or due to be settled from sale proceeds of Portfolio Assets	-
(b) Transaction costs paid on sale of the assets of the Portfolio Assets; and	-
(c) Capital gains taxes on sale of assets/shares in Portfolio Assets/other investments	-
Add: Any other income accruing at the Trust level and not captured above, including but not limited to interest/return on surplus cash invested by the Trust	0.11
Total cash inflow at the InvIT level (A)	4,168.17
Less: Any payment of fees, interest and expenses incurred at the Trust level, including but not limited to the fees of the Investment Manager, Trustee, Auditor, Valuer, Credit Rating Agency	-67.65
Less: Reimbursement of expenses in relation to the Initial Public Issue of units of the Trust, if any	-
Less: Repayment of external debt (principal), net of any debt raised by refinancing of existing debt or/and any new debt raised	-
Less: Net cash set aside to comply with DSRA under loan agreements, if any.	-
Less: Income tax (if applicable) at the standalone Trust level and payment of other statutory dues	-4.20
Less: Proceeds reinvested or planned to be reinvested as per Regulation 18(7)(a) of the InvIT Regulations	-
Less: Amount invested in any of the Portfolio Assets for service of debt or interest	-
Less: Any provision or reserve deemed necessary by the Investment Manager for expenses which may be due in the intervening period till next proposed distribution, but for which there may not be commensurate amounts available by the date such expenses become due.	-
Add: Net proceeds from fresh issuance of units by the Trust	-
Add/Less: Any other adjustment to be undertaken by the IM Board to ensure that there is no double counting of the same item for the above calculations	-0.11
Total cash outflow/retention at the InvIT level (B)	-71.96
Net Distributable Cash Flows (C) = (A+B)	4,096.21

B) Statement of Net Distributable Cash Flows (NDCFs) of PVTL

₹ in million

Particulars	For the period from May 13, 2021 to September 30, 2021
Profit after tax as per profit and loss account (standalone) (A)	378.50
Add: Depreciation, impairment and amortisation as per profit and loss account. In case of impairment reversal, same needs to be deducted from profit and loss.	90.63
Add: Interest on loans availed from Trust as per profit and loss account	439.15
Add: Interest on unpaid interest (on account of loans availed from Trust) as per profit and loss account	-
Add/Less: Decrease/Increase in working capital affecting the cash flow	15.84
Add/less: Loss/gain on sale of infrastructure assets	-
Add: Net Proceeds (after applicable taxes) from sale of infrastructure assets adjusted for the following:	-
- related debts settled or due to be settled from sale proceeds;	-
- directly attributable transaction costs;	-
- proceeds reinvested or planned to be reinvested as per Regulation 18(7)(a) of the InvIT Regulations	-
Add: Net Proceeds (after applicable taxes) from sale of infrastructure assets not distributed pursuant to an earlier plan to re-invest, if such proceeds are not intended to be invested subsequently.	-
Less: Capital expenditure, if any	-
Less: Investments made in accordance with the investment objective, if any	-
Add/less: Any other item of non-cash expense / non cash income (net of actual cash flows for these items), if deemed necessary by the Investment Manager, including but not limited to	-
- any decrease/increase in carrying amount of an asset or a liability recognised in profit and loss account on measurement of the asset or the liability at fair value;	-
- interest cost as per effective interest rate method (difference between accrued and actual paid);	-
- deferred tax, lease rents, etc.	-34.11
Less: Any provision or reserve deemed necessary by the Investment Manager for expenses which may be due in the intervening period till next proposed distribution, but for which there may not be commensurate amounts available by the date such expenses become due	-
Less: Repayment of external debt (principal) / redeemable preference shares / debentures, etc. / net cash set aside to comply with borrowing requirements under agreements including DSRA, net of any debt raised by refinancing of existing debt or/and any new debt raised	-
Add/ less: Amounts added or retained to make the distributable cash flows in accordance with the Transaction Documents or the loan agreements	-
Add/Less: Any other adjustment to be undertaken by the board of directors of the Investment Manager (the "IM Board") to ensure that there is no double counting of the same item for the above calculation	-
Total Adjustments (B)	511.51
Net Distributable Cash Flows (C)=(A+B)	890.01

During the period, amount not less than 90% of the NDCF has already been distributed to PGInvIT

C) Statement of Net Distributable Cash Flows (NDCFs) of PKATL

₹ in million

Particulars	For the period from May 13, 2021 to September 30, 2021
Profit after tax as per profit and loss account (standalone) (A)	56.61
Add: Depreciation, impairment and amortisation as per profit and loss account. In case of impairment reversal, same needs to be deducted from profit and loss.	23.72
Add: Interest on loans availed from Trust as per profit and loss account	104.19
Add: Interest on unpaid interest (on account of loans availed from Trust) as per profit and loss account	-
Add/Less: Decrease/Increase in working capital affecting the cash flow	-15.24
Add/less: Loss/gain on sale of infrastructure assets	-
Add: Net Proceeds (after applicable taxes) from sale of infrastructure assets adjusted for the following:	-
- related debts settled or due to be settled from sale proceeds;	-
- directly attributable transaction costs;	-
- proceeds reinvested or planned to be reinvested as per Regulation 18(7)(a) of the InvIT Regulations	-
Add: Net Proceeds (after applicable taxes) from sale of infrastructure assets not distributed pursuant to an earlier plan to re-invest, if such proceeds are not intended to be invested subsequently.	-
Less: Capital expenditure, if any	-7.69
Less: Investments made in accordance with the investment objective, if any	-
Add/less: Any other item of non-cash expense / non cash income (net of actual cash flows for these items), if deemed necessary by the Investment Manager, including but not limited to	-
 any decrease/increase in carrying amount of an asset or a liability recognised in profit and loss account on measurement of the asset or the liability at fair value; 	-
- interest cost as per effective interest rate method (difference between accrued and actual paid);	-
- deferred tax, lease rents, etc.	15.46
Less: Any provision or reserve deemed necessary by the Investment Manager for expenses which may be due in the intervening period till next proposed distribution, but for which there may not be commensurate amounts available by the date such expenses become due	-
Less: Repayment of external debt (principal) / redeemable preference shares / debentures, etc. / net cash set aside to comply with borrowing requirements under agreements including DSRA, net of any debt raised by refinancing of existing debt or/and any new debt raised	-
Add/ less: Amounts added or retained to make the distributable cash flows in accordance with the Transaction Documents or the loan agreements	-
Add/Less: Any other adjustment to be undertaken by the board of directors of the Investment Manager (the "IM Board") to ensure that there is no double counting of the same item for the above calculation	-4.56
Total Adjustments (B)	115.88
Net Distributable Cash Flows (C)=(A+B)	172.49

During the period, amount not less than 90% of the NDCF has already been distributed to PGInvIT

D) Statement of Net Distributable Cash Flows (NDCFs) of PPTL

₹ in million

Particulars	For the period from May 13, 2021 to September 30, 2021
Profit after tax as per profit and loss account (standalone) (A)	179.17
Add: Depreciation, impairment and amortisation as per profit and loss account. In case of impairment reversal, same needs to be deducted from profit and loss.	135.67
Add: Interest on loans availed from Trust as per profit and loss account	728.46
Add: Interest on unpaid interest (on account of loans availed from Trust) as per profit and loss account	-
Add/Less: Decrease/Increase in working capital affecting the cash flow	213.90
Add/less: Loss/gain on sale of infrastructure assets	-
Add: Net Proceeds (after applicable taxes) from sale of infrastructure assets adjusted for the following:	-
- related debts settled or due to be settled from sale proceeds;	-
- directly attributable transaction costs;	-
- proceeds reinvested or planned to be reinvested as per Regulation 18(7)(a) of the InvIT Regulations	-
Add: Net Proceeds (after applicable taxes) from sale of infrastructure assets not distributed pursuant to an earlier plan to re-invest, if such proceeds are not intended to be invested subsequently.	-
Less: Capital expenditure, if any	-0.54
Less: Investments made in accordance with the investment objective, if any	-
Add/less: Any other item of non-cash expense / non cash income (net of actual cash flows for these items), if deemed necessary by the Investment Manager, including but not limited to	-
 any decrease/increase in carrying amount of an asset or a liability recognised in profit and loss account on measurement of the asset or the liability at fair value; 	-
- interest cost as per effective interest rate method (difference between accrued and actual paid);	-
- deferred tax, lease rents, etc.	74.46
Less: Any provision or reserve deemed necessary by the Investment Manager for expenses which may be due in the intervening period till next proposed distribution, but for which there may not be commensurate amounts available by the date such expenses become due	-81.40
Less: Repayment of external debt (principal) / redeemable preference shares / debentures, etc. / net cash set aside to comply with borrowing requirements under agreements including DSRA, net of any debt raised by refinancing of existing debt or/and any new debt raised	-
Add/ less: Amounts added or retained to make the distributable cash flows in accordance with the Transaction Documents or the loan agreements	-
Add/Less: Any other adjustment to be undertaken by the board of directors of the Investment Manager (the "IM Board") to ensure that there is no double counting of the same item for the above calculation	-19.75
Total Adjustments (B)	1,050.80
Net Distributable Cash Flows (C)=(A+B)	1,229.97

 $During \ the \ period, amount \ not \ less \ than \ 90\% \ of \ the \ NDCF \ has \ already \ been \ distributed \ to \ PGInvIT$

E) Statement of Net Distributable Cash Flows (NDCFs) of PWTL

₹ in million

Particulars	For the period from May 13, 2021 to September 30, 2021
Profit after tax as per profit and loss account (standalone) (A)	160.84
Add: Depreciation, impairment and amortisation as per profit and loss account. In case of impairment reversal, same needs to be deducted from profit and loss.	163.88
Add: Interest on loans availed from Trust as per profit and loss account	862.61
Add: Interest on unpaid interest (on account of loans availed from Trust) as per profit and loss account	-
Add/Less: Decrease/Increase in working capital affecting the cash flow	28.89
Add/less: Loss/gain on sale of infrastructure assets	-
Add: Net Proceeds (after applicable taxes) from sale of infrastructure assets adjusted for the following:	-
- related debts settled or due to be settled from sale proceeds;	-
- directly attributable transaction costs;	-
- proceeds reinvested or planned to be reinvested as per Regulation 18(7)(a) of the InvIT Regulations	-
Add: Net Proceeds (after applicable taxes) from sale of infrastructure assets not distributed pursuant to an earlier plan to re-invest, if such proceeds are not intended to be invested subsequently.	-
Less: Capital expenditure, if any	-
Less: Investments made in accordance with the investment objective, if any	-
Add/less: Any other item of non-cash expense / non cash income (net of actual cash flows for these items), if deemed necessary by the Investment Manager, including but not limited to	-
 any decrease/increase in carrying amount of an asset or a liability recognised in profit and loss account on measurement of the asset or the liability at fair value; 	-
- interest cost as per effective interest rate method (difference between accrued and actual paid);	-
- deferred tax, lease rents, etc.	67.56
Less: Any provision or reserve deemed necessary by the Investment Manager for expenses which may be due in the intervening period till next proposed distribution, but for which there may not be commensurate amounts available by the date such expenses become due	-81.40
Less: Repayment of external debt (principal) / redeemable preference shares / debentures, etc. / net cash set aside to comply with borrowing requirements under agreements including DSRA, net of any debt raised by refinancing of existing debt or/and any new debt raised	-
Add/ less: Amounts added or retained to make the distributable cash flows in accordance with the Transaction Documents or the loan agreements	-
Add/Less: Any other adjustment to be undertaken by the board of directors of the Investment Manager (the "IM Board") to ensure that there is no double counting of the same item for the above calculation	-24.97
Total Adjustments (B)	1,016.57
Net Distributable Cash Flows (C)=(A+B)	1,177.41

During the period, amount not less than 90% of the NDCF has already been distributed to PGInvIT

F) Statement of Net Distributable Cash Flows (NDCFs) of PJTL

₹ in million

Particulars	For the period from May 13, 2021 to September 30, 2021
Profit after tax as per profit and loss account (standalone) (A)	74.07
Add: Depreciation, impairment and amortisation as per profit and loss account. In case of impairment reversal, same needs to be deducted from profit and loss.	114.94
Add: Interest on loans availed from Trust as per profit and loss account	662.64
Add: Interest on unpaid interest (on account of loans availed from Trust) as per profit and loss account	-
Add/Less: Decrease/Increase in working capital affecting the cash flow	-30.61
Add/less: Loss/gain on sale of infrastructure assets	-
Add: Net Proceeds (after applicable taxes) from sale of infrastructure assets adjusted for the following:	-
- related debts settled or due to be settled from sale proceeds;	-
- directly attributable transaction costs;	-
 proceeds reinvested or planned to be reinvested as per Regulation 18(7)(a) of the InvIT Regulations 	-
Add: Net Proceeds (after applicable taxes) from sale of infrastructure assets not distributed pursuant to an earlier plan to re-invest, if such proceeds are not intended to be invested subsequently.	-
Less: Capital expenditure, if any	-
Less: Investments made in accordance with the investment objective, if any	-
Add/less: Any other item of non-cash expense / non cash income (net of actual cash flows for these items), if deemed necessary by the Investment Manager, including but not limited to	-
 any decrease/increase in carrying amount of an asset or a liability recognised in profit and loss account on measurement of the asset or the liability at fair value; 	-
- interest cost as per effective interest rate method (difference between accrued and actual paid);	-
- deferred tax, lease rents, etc.	32.82
Less: Any provision or reserve deemed necessary by the Investment Manager for expenses which may be due in the intervening period till next proposed distribution, but for which there may not be commensurate amounts available by the date such expenses become due	-74.00
Less: Repayment of external debt (principal) / redeemable preference shares / debentures, etc. / net cash set aside to comply with borrowing requirements under agreements including DSRA, net of any debt raised by refinancing of existing debt or/and any new debt raised	-
Add/ less: Amounts added or retained to make the distributable cash flows in accordance with the Transaction Documents or the loan agreements	-
Add/Less: Any other adjustment to be undertaken by the board of directors of the Investment Manager (the "IM Board") to ensure that there is no double counting of the same item for the above calculation	88.26
Total Adjustments (B)	794.05
Net Distributable Cash Flows (C)=(A+B)	868.12

During the period, amount not less than 90% of the NDCF has already been distributed to PGInvIT

Statements of Earning per Unit (EPU)

Basic EPU amounts are calculated by dividing the profit for the year/period attributable to Unit holders by the weighted average number of units outstanding during the year/period.

Diluted EPU amounts are calculated by dividing the profit attributable to unit holders by the weighted average number of units outstanding during the period plus the weighted average number of units that would be issued on conversion of all the dilutive potential units into unit capital.

The following reflects the profit and unit data used in the basic and diluted EPU computation:

Particulars	For the period ended on September 30, 2021
Profit after tax for calculating basic and diluted EPU (₹ in million)	682.75
Weighted average number of units in calculating basic and diluted EPU (No. in million)	722.31
Earnings Per Unit	
Basic (Rupees/unit)	0.95
Diluted (Rupees/unit)	0.95

Contingent Liabilities

- 1. Claims against the Group not acknowledged as debts in respect of Disputed Income Tax/Sales Tax/Excise/Municipal Tax/Entry Tax Matters
 - Disputed Entry Tax Matters amounting to ₹ 96.28 million contested before the Appellant Deputy Commissioner.
 - In this regard, the ADC vide order dt. July 26, 2018 in ADC Order No.777 had granted a conditional stay upon the Company depositing 35% of the disputed tax, i.e., ₹ 33.70 million. In hearing of the case, ADC (CT) has dismissed the appeal vide order dated June 17, 2020. The company filed writ petition with Hon'ble high court of the state of Telengana on August 17, 2020 and Hon'ble High Court grant stay for all further proceedings against the ADC order dated June 17, 2020. The company is confident that this matter will be disposed off in favour of the company.
 - In respect of claims made by various State/Central Government Departments/Authorities towards building permission fees, penalty on diversion of agriculture land to non-agriculture use, Nala tax, water royalty etc. and by others, contingent liability of ₹ 5.89 million has been estimated.
- 2. A contingent liability of ₹ 60.86 million related to liquidated damages as per TSA signed between PJTL and MSEDCL and other LTTCs dated November 19, 2014 has been estimated.
- Other contingent liabilities amount to ₹89.52 million related to arbitration cases/RoW cases & Land compensation cases have been estimated.

Statement of Capital Commitments

₹ in million

Particulars	As at September 30, 2021
Estimated amount of contracts remaining to be executed on capital account and not provided for (Net of Advances)	108.48

Half Yearly Report 2021-22

65

Related party disclosures of POWERGRID Infrastructure **Investment Trust**

45-68 >

(A) Disclosure as per Ind AS 24 - "Related Party Disclosures"

(a) Entity with significant influence over Trust

Name of entity	Place of business/country of incorporation	Relationship with Trust
Power Grid Corporation of India Limited	India	Sponsor and Project Manager / Entity with significant influence

(B) Disclosure as per Regulation 2(1)(zv) of the InvIT Regulations

(a) Parties to Trust

Name of entity	Place of business/country of incorporation	Relationship with Trust
Power Grid Corporation of India Limited	India	Sponsor and Project Manager
POWERGRID Unchahar Transmission Limited	India	Investment Manager
IDBI Trusteeship Services Limited	India	Trustee

(b) Promoters of the parties to Trust specified in (a) above

Name of entity	Promoter
Power Grid Corporation of India Limited	Government of India
POWERGRID Unchahar Transmission Limited	Power Grid Corporation of India Limited
IDBI Trusteeship Services Limited	IDBI Bank Limited
	Life Insurance Corporation
	General Insurance Corporation

(C) Directors of the parties to Trust specified in (a) above

(i) Directors of Power Grid Corporation of India Limited:

Shri K. Sreekant

Smt. Seema Gupta

Shri Vinod Kumar Singh

M. Taj Mukarrum

Shri Abhay Choudhary

Shri M.N. Venkatesan

Shri Dilip Nigam

Shri Mritunjay Kumar Narayan

(ii) Directors of POWERGRID Unchahar Transmission Limited

Smt. Seema Gupta

Shri A K Singhal

Shri M.N. Venkatesan

(iii) Directors of IDBI Trusteeship services LTD

Shri J. Samuel Joseph

Shri Ravishankar G. Shinde

Smt. Jayashree Ranade

Smt. Madhuri J. Kulkarni

Smt. Padma V. Betai



(D) The outstanding balances of related parties are as follows:

₹ in million

Particulars	As at September 30, 2021
Amounts Payable	
Power Grid Corporation of India Limited (Sponsor and Project Manager)	
Operation & Maintenance Charges (Including Taxes)	13.61
Project Implementation & Management Charges (Including Taxes)	2.66
Consultancy Charges	0.31
Revenue transfer to Sponsor for Income received due to change in law	552.71
Total	569.29

(E) The transactions with related parties during the period are as follows: -

₹ in million

	t in million
Particulars	For the period
	ended on
	September 30, 2021
Power Grid Corporation of India Limited	
(Sponsor and Project Manager)	
Purchase of Equity Shares of PVTL	11,561.36
Purchase of Equity Shares of PKATL	2,022.92
Purchase of Equity Shares of PJTL	7,234.13
Purchase of Equity Shares of PWTL	10,327.52
Purchase of Equity Shares of PPTL	9,919.16
Issue of Units	41,065.09
Repayment of Loan during the period	49,934.83
Payment of Operation & Maintenance Charges (Including Taxes)	118.53
Payment of Project Implementation & Management Charges (Including Taxes)	16.40
Dividend	481.72
Construction Consultancy Charges	0.87
Payable on account of claims under change in Law	62.49
Reimbursement of BG extension charges (Including taxes)	0.05
POWED COURT IN THE STATE OF THE	
POWERGRID Unchahar Transmission Limited (Investment Manager)	
Payment of Investment Manager fee (Including Taxes)	67.27
IDDIT True de carbin Comita a Limita d	
IDBI Trusteeship Services Limited (Trustee)	
Payment of Trustee fee (Including Taxes)	0.35

Statement of Net Assets at Fair Value as at September 30, 2021

STATUTORY REPORTS

₹ in million

Half Yearly Report 2021-22

SI. No.	Particulars	Fair value as at September 30, 2021
Α	Assets	94,187.9
В	Liabilities (at book value)	3,256.2
C	Net Assets (A-B)	90,931.7
D	No. of Units	910.0
Е	NAV Per Unit (In ₹)	99.93

For and on behalf of the Board of Directors POWERGRID UNCHAHAR TRANSMISSION LIMITED $(As \ an \ Investment \ Manager \ of \ POWERGRID \ Infrastructure \ Investment \ Trust)$

> Seema Gupta Chairman DIN: 06636330

Place: Gurugram

Date: November 09, 2021



Independent Auditor's Review Report on the Half Yearly Unaudited Consolidated Financial Information of the Trust pursuant to the Regulation 23 of the Securities and Exchange Board of India (Infrastructure Investment Trusts) Regulations, 2014 as amended

To the Board of Directors of POWERGRID UNCHAHAR TRANSMISSION LIMITED (As the Investment Manager of POWERGRID INFRASTRUCTURE INVESTMENT TRUST)

- 1. We have reviewed the accompanying statement of unaudited Consolidated financial information of POWERGRID INFRASTRUCTURE INVESTMENT TRUST (the 'Trust') and its subsidiaries (together referred to as "the Group"), consisting of the consolidated Statement of profit and loss, explanatory notes thereto and the additional disclosures as required in paragraph 6 of Annexure A to the SEBI Circular No. CIR/IMD/DF/127/2016 dated November 29, 2016 ("SEBI Circular") for the half year ended September 30, 2021 (the 'Statement') attached herewith, being prepared by POWERGRID UNCHAHAR TRANSMISSION LIMITED (the 'Investment Manager') pursuant to the requirements of Regulation 23 of the Securities and Exchange Board of India (Infrastructure Investment Trusts) Regulations, 2014 as amended, read with the SEBI Circular.
- 2. The Statement which is the responsibility of the Investment Manager and has been approved by the Board of Directors of the Investment Manager, has been prepared in accordance with the recognition and measurement principles laid down in Indian Accounting Standard 34, "Interim Financial Reporting" prescribed under Section 133 of the Companies Act, 2013 as amended, read with Rule 2(1)(a) of Companies (Indian Accounting Standards) Rules, 2015, as amended, read with the SEBI Circular and other accounting principles generally accepted in India. Our responsibility is to express a conclusion on the Statement based on our review.
- 3. We conducted our review of the Statement in accordance with the Standard on Review Engagements (SRE) 2410, "Review of Interim Financial Information Performed by the Independent Auditor of the Entity" issued by the Institute of Chartered Accountants of India. This standard requires that we plan and perform the review to obtain moderate assurance as to whether the Statement is free of material misstatement. A review of interim financial information consists of making inquiries, primarily of Investment Manager personnel responsible for financial and accounting matters and applying analytical and other review procedures. A review is substantially less in scope than an audit conducted in accordance with Standards on Auditing and consequently does not enable us to obtain assurance that we would become aware of all significant matters that might be identified in an audit. Accordingly, we do not express an audit opinion.
- 4. The Statement includes the results of the POWERGRID Infrastructure Investment Trust and the following subsidiaries:
 - a. POWERGRID Vizag Transmission Limited
 - b. POWERGRID Kala Amb Transmission Limited
 - c. POWERGRID Parli Transmission Limited
 - d. POWERGRID Warora Transmission Limited
 - e. POWERGRID Jabalpur Transmission Limited
- 5. Based on our review conducted as above, nothing has come to our attention that causes us to believe that the accompanying Statement, prepared in accordance with the recognition and measurement principles laid down in the applicable Indian Accounting Standards ('Ind AS') specified under section 133 of the Companies Act, 2013, as amended, read with Rule 2(1)(a) of the Companies (Indian Accounting Standards) Rules, 2015, as amended, and other accounting principles generally accepted in India has not disclosed the information required to be disclosed in terms of Regulation 23 of the Securities and Exchange Board of India (Infrastructure Investment Trusts) Regulations, 2014 as amended, read with the SEBI Circular, including the manner in which it is to be disclosed, or that it contains any material misstatement.

For S K Mittal & Co

Chartered Accountants FRN: 001135N

(CA Gaurav Mittal)

Partner

Membership Number: 099387 UDIN: 21099387AAAAFU7245

Place: Gurugram

Date: November 09, 2021

Glossary

BOOM	Build-Own-Operate-Maintain		
BSE	Bombay Stock Exchange		
CAGR	Compound Annual Growth Rate		
CERC	Central Electricity Regulatory Commission		
ckm	circuit kilometer		
COD	Commercial Operation Date		
CPSE	Central Public Sector Enterprise		
CSR	Corporate Social Responsibility		
CTU	Central Transmission Utility		
D/C	Double Circuit		
	Discounted Cash Flow		
DCF			
DDUGJY	Deen Dayal Upadhyaya Gram Jyoti Yojana		
DPU	Distribution Per Unit		
DSRA	Debt Service Reserve Account		
EPU	Earnings Per Unit		
ESG	Environment, Social and Governance		
Final Offer Document	Final Offer Document of PGInvIT dated May 6, 2021		
FY	Financial Year		
Gol	Government of India		
GW	Gigawatt		
H1FY22	Half year ended September 30, 2021		
IM	Investment Manager		
InSTS	Intra-State Transmission System		
InvIT	Infrastructure Investment Trust		
InvIT Regulations	SEBI (Infrastructure Investment Trusts) Regulations, 2014, as amended		
IPA	Initial Portfolio Asset (Interchangeably used as SPV)		
IPDS	Integrated Power Development Scheme		
IPO	Initial Public Offer		
ISTS	Inter State Transmission System		
kWh	kilowatt-hour		
LILO	Loop-In-Loop-Out		
LTTCs	Long Term Transmission Customers		
MSEDCL	Maharashtra State Electricity Distribution Company Limited		
MVA	Mega Volt Ampere		
NAV	Net Asset Value		
NDCF	Net Distributable Cash Flows		
NIP	National Infrastructure Pipeline		
NMP	National Monetisation Pipeline		
NSE	National Stock Exchange		
O&M	Operation & Maintenance		
OPGW	Optical Ground Wire		
PJTL	POWERGRID Jabalpur Transmission Limited		
PKATL	POWERGRID Kala Amb Transmission Limited		
POWERGRID	Power Grid Corporation of India Limited		
PPTL	POWERGRID Parli Transmission Limited		
PSU	Public Sector Undertaking		
PUTL	POWERGRID Unchahar Transmission Limited		
PVTL	POWERGRID Vizag Transmission Limited		
PWTL	POWERGRID Warora Transmission Limited		
REIT	Real Estate Investment Trust		
RoW	Right of Way		
RPC	Regional Power Committee		
SEBI	Securities and Exchange Board of India		
SPV	Special Purpose Vehicle (Interchangeably used as IPA)		
TBCB	Tariff-Based Competitive Bidding		
TSA	Transmission Service Agreement		
WACC	Weighted Average Cost of Capital		

DISCLAIMER

This report is prepared for the consumption of the unit holders of POWERGRID Infrastructure Investment Trust ("PGInvIT") pursuant to the Securities and Exchange Board of India (Infrastructure Investment Trusts), 2014, as amended, and issued by POWERGRID Unchahar Transmission Limited (the "Investment Manager") in its capacity as the Investment Manager of PGInvIT. This report (a) is for information purposes only without regards to specific objectives, financial situations or needs of any particular person, (b) should not be construed as legal, tax, investment or other advice, (c) should not be considered as a prospectus, an offer/offer document, an advertisement or a recommendation to any person to purchase/ subscribe to any units or any other securities / instruments issued or proposed to be issued by PGInvIT, and (d) should not be disclosed, reproduced, retransmitted, summarized, distributed or furnished, in whole or in part, to any other person or persons.


We do not assume responsibility to publicly amend, modify or revise any statements in the Report on the basis of any subsequent development, information or events, or otherwise. No representation, warranty or undertaking, express or implied, is made or assurance given that any statements, opinions, views, projections or forecasts, if any, are correct or that any objectives specified herein will be achieved. Neither we, nor any of our affiliates, as such, make any representation or warranty, express or implied, as to, and do not accept any responsibility or liability with respect to, any loss, howsoever, arising from any use or reliance on this Report or its content or otherwise arising in connection therewith.

This report comprises information given in summary form and does not purport to be complete and it cannot be guaranteed that such information is true and accurate. The information contained herein is only current as of the date specified herein, has not been independently verified and is subject to change without notice and past performance is not indicative of future results. Unless otherwise stated in this report, the information contained herein is based on management information and estimates. This report includes statements that are, or may deemed to be, "forward-looking statements". By their nature, forward-looking statements involve risks and uncertainties because they relate to events and depend on circumstances that may or may not occur in the future. Forward-looking statements are not guarantees of future performance including those relating to general business plans and strategy, future outlook and growth prospects, and future developments in its businesses and its competitive and regulatory environment. In addition to statements which are forward looking by reason of context, the words 'may,' 'will,' 'should,' 'expects,' 'plans,', 'intends,' 'anticipates,' 'believes,' 'estimates,' 'predicts,' 'potential' or 'continue' and similar expressions identify forward-looking statements. Any projection of future income or performance should be viewed merely as a fair estimate of the management of PGInvIT, which may be dependent on several factors and in no manner should be construed as an indication of its reflection in the market price of units or any other securities / instruments issued or proposed to be issued by PGInvIT.

Any recipient of this report will be solely responsible for their own assessment of the market and the market position of PGInvIT and the recipient will conduct their own analysis/assessment of the relevance, accuracy and adequacy of the information contained in this report and must make such independent investigation as you may consider necessary or appropriate for such purpose and be solely responsible for forming their own view of the potential future performance of the business of PGInvIT.

Furthermore, no person is authorized to give any information or make any representation which is not contained in, or is inconsistent with, this report. Any such extraneous or inconsistent information or representation, if given or made, should not be relied upon as having been authorized by or on behalf of PGInvIT or the Investment Manager on behalf of PGInvIT.

The distribution of this report in certain jurisdictions may be restricted by law. Accordingly, any persons in possession of this report should inform themselves about and observe any such restrictions.





POWERGRID INFRASTRUCTURE INVESTMENT TRUST

Principal Place of Business: Plot No. 2, Sector 29, Gurgaon 122 001

Email: investors@pginvit.in

Tel: +91 124 282 3177 Fax: +91 124 282 3180 Website: www.pginvit.in



Annexures to Half Yearly Report FY2022

RBSA Valuation Advisors LLP



Report on Fair Valuation of Transmission Assets acquired by POWERGRID Infrastructure Investment Trust



RBSA Valuation Advisors LLP

Report Refrence Number: RVA2122DTFAREP029



Date : Oct 28 2021

Private and Confidential

POWERGRID Unchahar Transmission Limited Saudamini, Plot No.2, Sector 29, Near IFFCO Chowk, Gurgaon (Haryana) - 122001, India

Sub: Half-yearly Valuation as per SEBI (Infrastructure Investment Trusts) Regulations, 2014, as amended

Dear Sir,

We refer to our appointment letter dated 10th August 2020 wherein RBSA Valuation Advisors LLP ("RBSA" or "We" or "us" or "our") has been appointed by POWERGRID Unchahar Transmission Limited ("PUTL"/ the "Investment Manager"), as an independent valuer, as per Regulation 2(zzf) of the SEBI (Infrastructure Investment Trust) Regulations, 2014 ("SEBI InvIT Regulations"), for the purpose of valuation of five wholly-owned transmission subsidiaries or Special Purpose Vehicles (together referred to as the "Specified SPVs" or "Initial Portfolio Assets") of Power Grid Corporation of India Limited ("POWERGRID" or the "Sponsor"). We understand from you that the transfer of funds to the Sponsor towards consideration for acquisition of 74% equity holding in the Specified SPVs was completed on 13th May 2021. As such, the InvIT transaction has been construed to be completed on that day i.e. on 13th May 2021 and accordingly, the same has been considered as the date of acquisition ("Acquisition Date" / "Transfer Date"). The Specified SPVs are to be valued half yearly as per Regulation 21(5) contained in the Chapter V of the SEBI InvIT Regulations.

As per Regulation 21(5) of Chapter V of the SEBI InvIT Regulations:

"A half yearly valuation of the assets of the InvIT shall be conducted by the valuer for the half-year ending September 30th for a publicly offered InvIT for incorporating any key changes in the previous six months and such half yearly valuation report shall be prepared within one month from the date of end of such half year."

In this regard, the Investment Manager and the Trustee intend to undertake the fair valuation of the Specified SPVs as on 30th September 2021. Accordingly, this report should be read in continuation to our report dated 26th February 2021 in relation to the valuation of the Specified SPVs as on 31st December 2020.

We have relied on explanations and information provided by/ on behalf of the Investment Manager. We have analysed the information provided by/ on behalf of the Investment Management through broad inquiry, analysis and review but have not carried out a due diligence or audit of such information. We have no present or planned future interest in the Sponsor, Specified SPVs or the Investment Manager except to the extent of our appointment as an independent valuer and the fee for our Valuation Report ("Report") is not contingent upon the values reported herein. Our valuation analysis should not be construed as investment advice specifically, we do not express any opinion on







the suitability or otherwise of entering into any financial or other transaction with the Trust.

We enclose our Report providing our opinion on the fair valuation of the Specified SPVs as of 30th September 2021 ("Valuation Date"), on a 'going concern' premise. The attached Report details the valuation methodologies, calculations, and conclusions with respect to this valuation.

We believe that our analysis must be considered as a whole. Selecting portions of our analysis or the factors we considered, without considering all factors and analysis together could create a misleading view of the process underlying the valuation conclusions. The preparation of a valuation is a complex process and is not necessarily susceptible to partial analysis or summary description. Any attempt to do so could lead to undue emphasis on any particular factor or analysis.

Our valuation and conclusion are included herein, and our Report complies with the SEBI InvIT Regulations and guidelines, circular or notification issued by SEBI there under.

The Report must be read in conjunction with the Assumptions and Limiting Conditions, which are contained in Section 3 of this Report. This letter, the Report and the summary of valuation included herein can be provided to PUTL's advisors and may be made available for the inspection to the public as a material document and with the Securities and Exchange Board of India, the stock exchanges and any other regulatory and supervisory authority, as may be required.

We draw your attention to the limitation of liability clauses in Section 3 of the Report.

This letter should be read in conjunction with the attached Report.

For RBSA Valuation Advisors LLP,

(RVE No.: IBBI/RV-E/05/2019/110)

Ravishu Vinod Shah

Partner

Asset Class: Securities or Financial Assets (RV No.: IBBI/RV/06/2020/12728)

Place: Mumbai

Date : Oct 28 2021







Contents

1.	Executive Summary	2
2.	Engagement Overview	6
3.	Assumptions and Limiting Conditions	8
4.	Sources of Information	12
5.	Procedures	13
6.	Overview of POWERGRID Infrastructure Investment Trust	14
7.	Structure of POWERGRID Infrastructure Investment Trust	17
8.	Valuation Approach and Methodology	18
9.	Valuation of the Specified SPVs	24
10.	Valuation Conclusion	61
App	pendices	63









1. Executive Summary

POWERGRID Infrastructure Investment Trust ("PGInvIT" or the "Trust") was set-up by POWERGRID as a Sponsor as an irrevocable trust pursuant to the Trust Deed, under the provisions of the Indian Trusts Act, 1882. The Trust was registered with Securities and Exchange Board of India ("SEBI") on 7th January 2021 as an infrastructure investment trust under Regulation 3(1) of the SEBI InvIT Regulations.

POWERGRID, a public limited company under the administrative control of the Ministry of Power, commenced its commercial operations in FY1992-93. It is a Maharatna company engaged in the business of power transmission and its equity shares are listed on the BSE Limited ("BSE") and the National Stock Exchange of India Limited ("NSE").

POWERGRID is the Sponsor for the Trust. IDBI Trusteeship Services Limited ("Trustee") is appointed as the Trustee of PGInvIT. The Investment Manager is appointed to the Trust by the Trustee and is responsible to carry out the duties of such person as mentioned under the SEBI InvIT Regulations.

POWERGRID monetised five Tariff-based Competitive Bidding ("TBCB") SPVs through the InvIT (Infrastructure Investment Trust) route.

The Initial Public Offer of PGInvIT opened on 29th April, 2021 and closed on 3rd May, 2021. The Initial Public Offer comprised a fresh issue of INR 4,993.48 crore and an Offer for Sale of INR 2,741.51 crore at the upper end (i.e. INR 100 per Unit) of the Price Band of INR 99 - INR 100, by the Selling Unit holder i.e. POWERGRID aggregating to the Total Offer Size of INR 7,734.99 crore.

The Units of PGInvIT were listed on the NSE and the BSE with effect from 14th May 2021.

We understand from you that the transfer of funds to the Sponsor towards consideration for acquisition of 74% equity holding in the Specified SPVs was completed on 13th May 2021. As such, the InvIT transaction has been construed to be completed on that day i.e. on 13th May 2021 and accordingly, the same has been considered as the date of acquisition ("Acquisition Date" / "Transfer Date"). The Specified SPVs are to be valued half yearly as per Regulation 21(5) contained in the Chapter V of the SEBI InvIT Regulations.

As per Regulation 21(5) of Chapter V of the SEBI InvIT Regulations:

"A half yearly valuation of the assets of the InvIT shall be conducted by the valuer for the half-year ending September 30th for a publicly offered InvIT for incorporating any key changes in the previous six months and such half yearly valuation report shall be prepared within one month from the date of end of such half year."

In this regard, the Investment Manager and the Trustee intend to undertake the fair valuation of the Specified SPVs as on 30th September 2021. Accordingly, this report should be read in continuation to our report dated 26th February 2021 in relation to the valuation of the Specified SPVs as on 31st December 2020.







The Initial Portfolio of the Trust comprises the following Specified SPVs acquired from POWERGRID whose valuation is undertaken:

1. POWERGRID Vizag Transmission Limited ("PVTL")

PVTL operates two transmission lines of 956.84 circuit kilometres ("ckm") comprising one 765 kV double circuit line of 668 ckm from Srikakulam (Andhra Pradesh) to Vemagiri (Andhra Pradesh) and one 400 kV double circuit line of 288.84 ckm from Khammam (Telangana) to Nagarjuna Sagar (Andhra Pradesh).

2. POWERGRID Kala Amb Transmission Limited ("PKATL")

- PKATL operates one transmission line of 2.47 ckm comprising LILO of Karcham Wangtoo –
 Abdullapur transmission line at Kala Amb substation (on M/C towers).
- In addition, the project includes one 400/220 kV substation of an aggregate transformation capacity of 630 MVA in Kala Amb (Himachal Pradesh), and 40% series compensation on 400 kV D/C line from Karcham Wangtoo (Himachal Pradesh) to Kala Amb (Himachal Pradesh).

3. POWERGRID Parli Transmission Limited ("PPTL")

- PPTL operates three transmission lines of 966.12 ckm comprising one 765 kV double circuit line of 693.70 ckm from Warora (Maharashtra) to Parli (Maharashtra), one 765 kV double circuit line of 235.92 ckm from Parli (Maharashtra) to Solapur (Maharashtra), and one 400 kV double circuit line of 36.50 ckm from Parli (New) (Maharashtra) to Parli (PG) (Maharashtra).
- In addition, the project includes one 765/400 kV substation of an aggregate transformation capacity of 3,000 MVA in Parli (Maharashtra).

4. POWERGRID Warora Transmission Limited ("PWTL")

- PWTL operates four transmission lines of 1,028.11 ckm comprising one 765 kV double circuit line of 204.47 ckm from Gadarwara (Madhya Pradesh) to Jabalpur (Madhya Pradesh), one 765 kV double circuit line of 627.35 ckm from Gadarwara (Madhya Pradesh) to Warora (Maharashtra), and two 400 kV double circuit line of 196.29 ckm i.e., LILO of both circuits of Wardha Parli (PG) 400kV D/C line at Warora pooling station.
- In addition, PWTL has established one 765/400 kV substation with an aggregate transformation capacity of 3,000 MVA in Warora (Maharashtra).

5. POWERGRID Jabalpur Transmission Limited ("PJTL")

 PJTL operates one transmission line of 745.01 ckm comprising 765 kV double circuit line from Vindhyachal Pooling Station (Madhya Pradesh) to Jabalpur Pooling Station (Madhya Pradesh).









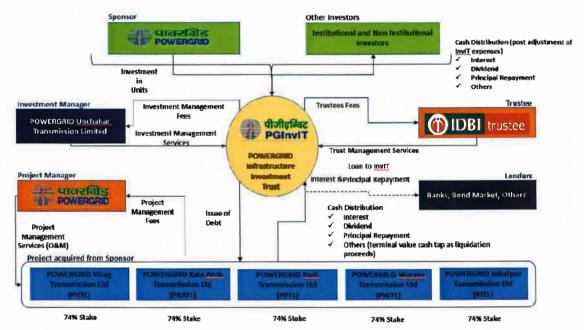
*

Proposed Acquisition of further stake in the Specified SPVs by the Trust

SPV	Date of Commercial Operations ("COD") of the SPV	Sponsor's Holding in SPV prior to InvIT transaction	Equity Stake acquired by the Trust	Residual Equity Stake held by the Sponsor	Expected Date of acquiring 100% Equity stake in SPV by the Trust
PVTL	01-Feb-2017	100%	74.00%	26.00%	01-Feb-2022
PKATL	12-Jul-2017	100%	74.00%	26.00%	12-Jul-2022
PPTL	04-Jun-2018	100%	74.00%	26.00%	04-Jun-2023
PWTL	10-Jul-2018	100%	74.00%	26.00%	10-Jul-2023
PJTL	01-Jan-2019	100%	74.00%	26.00%	01-Jan-2024

Source: Information provided by the Management

POWERGRID Infrastructure Investment Trust Structure



Source: Information provided by the Management

Valuation

We have carried out the Enterprise and Equity Valuation of the Specified SPVs as of 30th September 2021 ("Valuation Date") considering *inter-alia* historical performance of the Specified SPVs, Business plan/ Projected financial statements of the Specified SPVs and other information provided by/ on behalf of the Investment Manager, industry analysis and other relevant factors.

In performing the valuation analysis, we have adopted the Discounted Cash Flow ("DCF") Method under the Income Approach. We have applied the Free Cash Flow to Firm method under DCF in which the free cash flow to firm has been estimated based on the projected financial statements provided by the Investment Manager. The Enterprise Value has been computed by discounting the free cash





RBSA Valuation Advisors LLP

flows over the forecast period until the end of the life of project and the terminal value at the end of the forecast period using an appropriate Weighted Average Cost of Capital ("WACC").

The Valuation summary of the Specified SPVs as of 30th September 2021 is as follows:

SPV	WACC	Enterprise Value (INR Mn)	Equity Value (INR Mn)	No. of equity shares	Value per equity share (INR)
POWERGRID Vizag Transmission Limited	7.8%	22,331.4	14,943.4	20,97,30,000	71.3
POWERGRID Kala Amb Transmission Limited	7.5%	4,405.1	2,617.5	6,10,00,000	42.9
POWERGRID Parli Transmission Limited	7.6%	25,071.1	12,944.8	32,21,00,000	40.2
POWERGRID Warora Transmission Limited	7.6%	28,325.7	13,537.1	39,33,00,000	34.4
POWERGRID Jabalpur Transmission Limited	7.6%	20,614.0	9,480.0	22,69,10,000	41.8

RBSA Valuation Advisors LLP

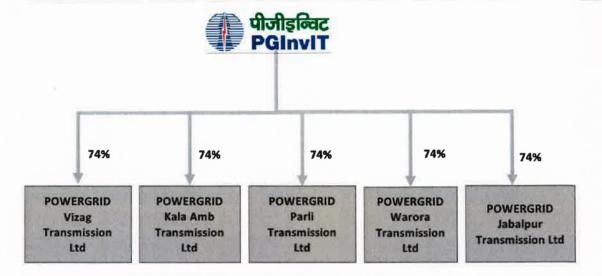


2. Engagement Overview

- Power Grid Corporation of India Limited (the "Sponsor" or "POWERGRID") is primarily engaged into installation and operation of power transmission projects.
- POWERGRID acts as the Sponsor for POWERGRID Infrastructure Investment Trust ("PGInvIT" or
 the "Trust"), an infrastructure investment trust under the SEBI InvIT Regulations. IDBI
 Trusteeship Services Limited ("Trustee") is appointed as the Trustee of the above-mentioned
 Trust. POWERGRID Unchahar Transmission Limited ("PUTL"/ the "Investment Manager") is
 appointed as the Investment Manager to the Trust by the Trustee and shall be responsible to
 carry out the duties of such person as mentioned under the SEBI InvIT Regulations.
- The transfer of funds to the Sponsor towards consideration for acquisition of 74% equity holding in the Specified SPVs was completed on 13th May 2021. As such, the InvIT transaction has been construed to be completed on that day i.e. on 13th May 2021 and accordingly, the same has been considered as the date of acquisition ("Acquisition Date" / "Transfer Date"). The Specified SPVs are to be valued half yearly as per Regulation 21(5) contained in the Chapter V of the SEBI InvIT Regulations.
- As per Regulation 21(5) of Chapter V of the SEBI InvIT Regulations:
 "A half yearly valuation of the assets of the InvIT shall be conducted by the valuer for the half-year ending September 30th for a publicly offered InvIT for incorporating any key changes in the previous six months and such half yearly valuation report shall be prepared within one month from the date of end of such half year."
- In this regard, the Investment Manager and the Trustee intend to undertake the fair valuation
 of the Specified SPVs as on 30th September 2021. Accordingly, this report should be read in
 continuation to our report dated 26th February 2021 in relation to the valuation of all the
 Specified SPVs as at 31st December 2020
- The Specified SPVs acquired by PGInvIT are as follows:







- RBSA Valuation Advisors LLP is a registered valuer entity under the Section 247 of the Companies Act, 2013 registered with the Insolvency and Bankruptcy Board of India having Registered Valuer Entity No. IBBI/RV-E/05/2019/110.
- We declare that:
 - We are competent to undertake the financial valuation in terms of the SEBI InvIT Regulations; and
 - We are an independent registered valuer entity and have prepared the Report on a fair and unbiased basis.
 - We have at least two partners/ directors having experience of 5 years each in the valuation of infrastructure assets.
- We have estimated the Enterprise Value and Equity Value (Fair Value of Equity Shares) of each
 of the Specified SPVs.
- The Valuation Date considered for the Enterprise Valuation and Equity Valuation of the Specified SPVs is 30th September 2021. Valuation analysis and results are specific to the valuation date. A valuation of this nature involves consideration of various factors including the financial position of the Specified SPVs as at the Valuation Date, trends in the equity stock market and fixed income security market, macro-economic and industry trends, etc.
- We have carried out additional scope of work as per the requirements for the half yearly valuation as on 30th September as stipulated in the SEBI InvIT Regulations.
- This Valuation Report ("Report") covers all the disclosures required as per the SEBI InvIT Regulations for the half yearly valuation as on 30th September and the Valuation of the Specified SPVs is impartial, true, and fair and in compliance with the SEBI InvIT Regulations.





3. Assumptions and Limiting Conditions

- This Report, its contents and the results herein are specific to (i) the purpose of valuation agreed as per the terms of our engagement; (ii) the date of this Report; (iii) financial statements of the Specified SPVs for the period ended 30th September 2021; and (iv) Business plan/ Projected financial statements of the Specified SPVs and other information provided by/ on behalf of the Management and information obtained from public domain/ subscribed databases till 20th October 2021. The Management has represented that the business activities of the Specified SPVs have been carried out in normal and ordinary course between 30th September 2021 and the Report Date and that no material changes have occurred in their operations and financial position between 30th September 2021 and the Report date.
- While our work has involved an analysis of financial and other information provided by/ on behalf of the Management, our engagement does not include an audit in accordance with generally accepted auditing standards of the Specified SPVs' existing business records. We have not carried out any independent technical evaluation or appraisal or due diligence of the assets or liabilities of the Specified SPVs. Accordingly, we assume no responsibility and make no representations with respect to the accuracy or completeness of any information provided by/ on behalf of the Management. Our Report is subject to the scope, assumptions and limitations detailed hereinafter. As such the Report is to be read in totality, and not in parts, in conjunction with the relevant documents referred to herein and in the context of the purpose for which it is made.
- Valuation is not a precise science and the conclusions arrived at in many cases will be subjective and dependent on the exercise of individual judgment. There is, therefore, no indisputable single value and we normally express our opinion on the value as falling within a likely range, however, considering the purpose and requirement of this engagement, we have provided a single value. While we have provided our opinion on the fair value of the Specified SPVs based on the information made available to us and within the scope and constraints of our engagement, others may have a different opinion.
- A valuation of this nature is necessarily based on stock market, financial, economic, and other conditions in general and industry trends in particular prevailing as on the Valuation date and the information made available to us as of the date hereof. Events occurring after the Valuation date may affect this Report and the assumptions used in preparing it, and we do not assume any obligation to update, revise or reaffirm this Report.
- The ultimate analysis will have to be tempered by the exercise of judicious discretion and judgment by the valuer taking into account the relevant factors. There will always be several factors, e.g., management capability, present and prospective competition, yield on comparable securities, market sentiment, etc. which may not be apparent from the face of the financial statements but could strongly influence the value.





RBSA Valuation Advisors LLP

- In the course of valuation, we were provided with both written and verbal information. We have analysed the information provided to us by/ on behalf of the Management through broad inquiry, analysis and review but have not carried out a due diligence or audit of the information provided for the purpose of this engagement. Our conclusions are based on the assumptions, forecasts and other information provided by the Investment Manager.
- Valuation may be based on estimates of future financial performance or opinions that represent reasonable expectations at a particular point in time. However, we do not provide assurance on the achievability of the results projected by the Management as events and circumstances do not occur as expected and differences between actual and expected results may be material. We express no opinion as to how closely the actual results will correspond to those projected as the achievement of the projected results is inter-alia dependent on actions, plans and assumptions of the Management and macro-economic and other external factors which are beyond the control of the Management.
- Our valuation is primarily from a business perspective and does not take into account various legal and other corporate structures beyond the limited information provided to us by the Investment Manager. The value conclusion is not intended to represent the value at any time other than the Valuation date that is specifically stated in the Report.
- We have also relied on the data from external sources to conclude the valuation. These sources are believed to be reliable and therefore, we assume no liability for the truth or accuracy of any data, opinions or estimates furnished by others that have been used in this analysis. Where we have relied on data, opinions or estimates from external sources, reasonable care has been taken to ensure that such data has been correctly extracted from those sources and/ or reproduced in its proper form and context.
- This Report has been prepared for the sole use by the Investment Manager in connection with the purpose stated herein. It is inappropriate to use this Report for any purpose other than the purpose mentioned herein. This restriction does not preclude the Investment Manager from providing a copy of the Report to its third-party advisors whose review would be consistent with the intended use. Unless required by law, it shall not be provided to any other third party without our prior written consent. We shall not assume any responsibility to any third party to whom the Report is disclosed or otherwise made available. In no event, regardless of whether consent has been provided, shall we assume any responsibility to any third party to whom the Report is disclosed or otherwise made available.
- The Report assumes that the Specified SPVs complies fully with relevant laws and regulations applicable in its area of operations and usage unless otherwise stated, and that they will be managed in a competent and responsible manner. Further, unless specifically stated to the contrary, this Report has given no consideration to matters of a legal nature, including issues of legal title and compliance with local laws, and litigations and other contingent liabilities that are not recorded/ reflected in the financial statements provided to us.





DU

RBSA Valuation Advisors LLP

- It is clarified that this Report is not a fairness opinion under any of the stock exchange/listing regulations. In case of any third-party having access to this Report, please note that this Report is not a substitute for the third party's own due diligence/appraisal/enquiries/independent advice that the third party should undertake for his purpose.
- This Report is based on the information received from the sources mentioned in Section 4 and discussions with the Management and representatives of the Investment Manager. We have assumed that no information has been withheld that could have influenced the purpose of our Report.
- The outbreak of the Novel Coronavirus ("COVID-19"), declared by the World Health Organization as a "Global Pandemic" on 11th March 2020 and second wave of the same in April 2021, has adversely affected the Global and Indian economy. Travel restrictions implemented by many countries has affected the economic activities. Governments have announced various measures to combat COVID 19 pandemic and to support the economic and business activities. Though economic recovery is being witnessed in India coupled with the Government's vaccination efforts and fall in covid cases, the possibility of the third wave is not ruled out. There are still significantly higher uncertainties in the near to medium term. Considering the unprecedented set of circumstances, Value analysis is reported on the basis of 'material valuation uncertainty' and accordingly less certainty and a higher degree of caution should be attached to the Value Analysis than would normally be the case. It may be noted that the estimated value may change significantly and unexpectedly over a relatively short period of time based on the evolving conditions/ uncertainties on account of COVID 19 pandemic.
- In the particular circumstances of this case, our liability (in contract or under statute or otherwise) for any economic loss or damage arising out of or in connection with this engagement, irrespective of the quantum of loss or damage caused, shall be limited to the amount of fees actually received by us from the Investment Manager, as laid out in the engagement letter, for such valuation work.
- In rendering this Report, we have not provided any legal, regulatory, tax, accounting, or actuarial advice and accordingly we do not assume any responsibility or liability in respect thereof.
- This Report does not address the relative merits of investing in InvIT as compared with any other
 alternative business transaction, or other alternatives, or whether or not such alternatives could
 be achieved or are available.
- We are not advisors with respect to legal tax and regulatory matters. No investigation of the Specified SPVs' claim to title of assets has been made for the purpose of this Report and the Specified SPVs' claim to such rights have been assumed to be valid. No consideration has been given to liens or encumbrances against the assets, beyond the loans is closed in the accounts. Therefore, no responsibility is assumed for matters of a legal nature.





RBSA Valuation Advisors LLP

- The scope of work has been limited both in terms of the areas of the business and operations
 which have been reviewed. There may be matters, other than those noted in this report, which
 might be relevant in the context of the transaction and which a wider scope might uncover.
- RBSA is not aware of any contingent, commitment or material issue, besides the information disclosed in the audited financial statements and as provided by the Investment Manager which has been presented in this Report, which could materially affect the Specified SPVs' economic environment and future performance and therefore, the fair value of their businesses.
- We have no present or planned future interest in the Trustee, Investment Manager, the Sponsor
 or the Specified SPVs and the fee for this Report is not contingent upon the values reported
 herein. Our valuation analysis should not be construed as investment advice; specifically, we do
 not express any opinion on the suitability or otherwise of entering into any financial or other
 transaction.
- A draft of the report was provided to the Management for confirmation of facts and management representations. The Management has represented to us that the information provided to us was complete, accurate and true and correct to the best of their knowledge. We have relied upon the representations of the Management in respect of the information provided by the Management. We shall not be liable for any loss, damages, cost, or expenses arising from fraudulent acts, misrepresentations, or wilful default on part of the Investment Manager, the Specified SPVs, their directors, employee, or agents.
- This Report forms an integral whole and cannot be split in parts. The outcome of the valuation can lead to proper conclusions only if the Report as a whole is taken into account.

Limitation of Liabilities

- It is agreed that, having regard to RBSA's interest in limiting the personal liability and exposure to litigation of its personnel, the Investment Manager and InvIT will not bring any claim in respect of any damage against any of RBSA's personnel personally.
- In no circumstances, RBSA shall be responsible for any consequential, special, direct, indirect, punitive or incidental loss, damages or expenses (including loss of profits, data, business, opportunity cost, goodwill or indemnification) in connection with the performance of the Services whether such damages are based on breach of contract, tort, strict liability, breach of warranty or otherwise, except in cases of fraud, gross negligence or wilful misconduct, even if the Investment Manager had contemplated and communicated to RBSA the likelihood of such damages. Any decision to act upon the deliverables is to be made by the Investment Manager and no communication by RBSA should be treated as an invitation or inducement to engage the Investment Manager to act upon the Deliverable.
- In the particular circumstances of this case, our liability (in contract or under statute or otherwise) for any loss or damage caused, shall be limited to the amount of fees actually received by us, as laid out in the engagement letter, for such valuation work.







- It is clarified that the Sponsor, PUTL and Trustee will be solely responsible for any delays, additional costs, or other liabilities caused by or associated with any deficiencies in their responsibilities, misrepresentations, incorrect and incomplete information including information provided to determine the assumptions.
- O RBSA will not be liable if any loss arises due to the provision of false, misleading, or incomplete information or documentation by the Sponsor, PUTL or the Trustee.

4. Sources of Information

For the purpose of undertaking this valuation exercise, we have relied on the following sources of information provided by the Investment Manager and their representatives:

- i. Audited financial statements of the Specified SPVs for the financial year ("FY") ended 31st March 2021;
- Limited reviewed but unaudited financial statements of the Specified SPVs for the period 1st
 April 2021 to 30th September 2021;
- iii. Historical Average Annual Availability of the Specified SPVs;
- iv. Projected income statement, balance sheet and cash flow statement (including key underlying assumptions) of the Specified SPVs for the balance tenor of their Transmission Service Agreement (refer table below), which the management of the Investment Manager (the "Management") believes to be their best estimate of the expected operating performance of the Specified SPVs going forward ("Management Projections"):

Name of the SPV	Tenor of Transmission Service
	Agreement ("TSA")
PVTL	31 st January 2052
PKATL	11 th July 2052
PPTL	3 rd June 2053
PWTL	9 th July 2053
PJTL	31st December 2053

- v. TSAs of the Specified SPVs;
- vi. Details of brought forward losses (as per the Income Tax Act) of the Specified SPVs as of 31st March 2021;





5. Procedures

We have carried out the valuation of the Specified SPVs, to the extent applicable, in accordance with ICAI Valuation Standards, 2018 ("ICAI VS") issued by the Institute of Chartered Accountants of India.

We have adopted the following procedures for carrying out the valuation analysis:

- Considered the historical audited financial statements of the Specified SPVs for FY18, FY19, FY20, FY21 and limited reviewed but unaudited financial statements of the Specified SPVs for the period ended 30th September 2021;
- Analysis of the Management Projections;
- Discussions with the Management to inter-alia understand the historical and expected performance of the Specified SPVs and key factors affecting the performance of the Specified SPVs;
- · Considered key terms of the TSA;
- Considered Technical Reports of the Specified SPVs provided by an independent consultant appointed by the Management;
- Analysis of the key economic and industry factors which may affect the valuation of the Specified SPVs;
- Analysis of the information available in public domain/ subscribed databases in respect of the comparable companies/ comparable transactions, as considered relevant by us;
- Selection of valuation approach and valuation methodology/(ies), in accordance with ICAI VS, as considered appropriate and relevant by us; and
- Determination of Enterprise Value and Equity Value of the Specified SPVs.







6. Overview of POWERGRID Infrastructure Investment Trust

POWERGRID Infrastructure Investment Trust was set up by POWERGRID as an irrevocable trust pursuant to the Trust Deed, under the provisions of the Indian Trusts Act, 1882. The Trust was registered with Securities and Exchange Board of India on 7th January as an infrastructure investment trust under Regulation 3(1) of the InvIT Regulations. IDBI Trusteeship Services Limited is the Trustee.

POWERGRID, a Maharatna CPSE under Ministry of Power, Govt. of India is the Sponsor of PGInvIT. The Sponsor's equity shares are listed on the NSE and the BSE.

POWERGRID Unchahar Transmission Limited has been appointed as the Investment Manager to the Trust while Power Grid Corporation of India Limited has been appointed as the Project Manager in respect of the Trust.

PGInvIT came out with an Initial Public Offer of its Units which opened on 29th April, 2021 and closed on 3rd May, 2021. The Units of the Trust were listed on the NSE and the BSE on 14th May, 2021 at a price of Rs.104 per unit (i.e. at a premium of 4% on the Issue Price of Rs.100 per unit).

The Trust has acquired 74% equity stake in each of the Specified SPVs namely PVTL, PKATL, PPTL, PWTL and PJTL. The remaining 26% stake will be acquired upon expiry of the period as stipulated in the lockin clause in the Specified SPVs' Transmission Service Agreements (TSAs)


The transfer of funds to the Sponsor towards consideration for acquisition of 74% equity holding in the Specified SPVs was completed on 13th May 2021. As such, the InvIT transaction has been construed to be completed on that day i.e. on 13th May 2021 and accordingly, the same has been considered as the date of acquisition ("Acquisition Date" / "Transfer Date"). The Specified SPVs are to be valued half yearly as per Regulation 21(5) contained in the Chapter V of the SEBI InvIT Regulations.

The Units are listed on the NSE and the BSE with effect from 14th May 2021. The Specified SPVs acquired by PGInvIT are as follows:









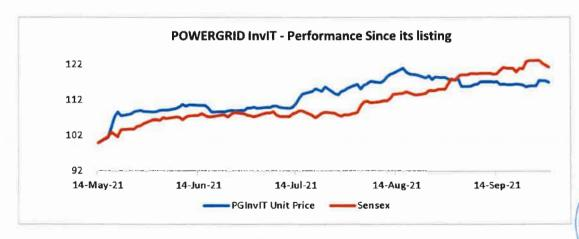






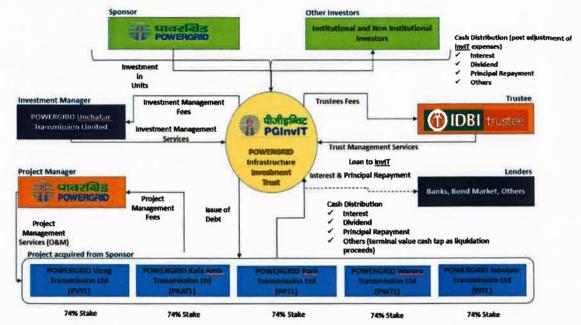
Unit Holding Pattern of the Trust as on 30th September 2021 -

Category	No of Units held	% Holding
Sponsor(s)		
Body Corporate	136,500,100	15.00
	136,500,100	15.00
Public Holding - Institutions		
Foreign Portfolio Investors	217,844,605	23.94
Insurance Companies	101,086,972	11.11
Mutual Funds	88,767,577	9.75
Provident/ pension funds	69,563,232	7.64
Others	28,103,391	3.09
	505,365,777	55.53
Public Holding - Non-Institutions		
Individuals	166,025,893	18.24
Bodies Corporates	91,258,742	10.03
Others	1,0848,688	1.20
	268,133,323	29.47
Total	909,999,200	100.00





7. Structure of POWERGRID Infrastructure Investment Trust



Source: Information provided by the Management

Proposed Acquisition of further stake in the Specified SPVs by the Trust

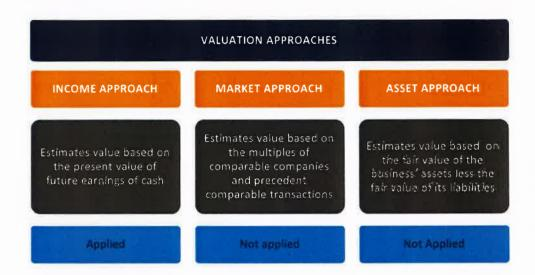
SPV	Date of Commercial Operations (COD) of the SPV	Sponsor's Holding prior to InvIT transaction	Equity Stake acquired by the Trust prior to Listing	Residual Equity Stake held by the Sponsor	Expected Date of acquiring 100% Equity stake in SPV by the Trust
PVTL	01-Feb-2017	100%	74.00%	26.00%	01-Feb-2022
PKATL	12-Jul-2017	100%	74.00%	26.00%	12-Jul-2022
PPTL	04-Jun-2018	100%	74.00%	26.00%	04-Jun-2023
PWTL	10-Jul-2018	100%	74.00%	26.00%	10-Jul-2023
PJTL	01-Jan-2019	100%	74.00%	26.00%	01-Jan-2024







8. Valuation Approach and Methodology



Basis and Methodology of Valuation

Valuation Base

Valuation Base means the indication of the type of value being used in an engagement. In the present case, we have estimated fair value of the Specified SPVs. Fair Value as per ICAI VS defined as under:

"Fair value is the price that would be received to sell an asset or paid to transfer a liability in an orderly transaction between market participants at the valuation date."

Valuation Date

Valuation Date is the specific date at which the value of the assets to be valued gets estimated or measured. Valuation is time specific and can change with the passage of time *inter-alia* due to changes in the condition of the asset to be valued and market parameters. Accordingly, valuation of an asset as at a particular date can be different from other date(s).

The Valuation Date considered for the fair valuation of the Specified SPVs is 30th September 2021 ("Valuation Date"). The attached Report is drawn up by reference to accounting and financial information as on 30th September 2021.







Premise of Value

Premise of Value refers to the conditions and circumstances how an asset is deployed. In the present case, we have determined the fair enterprise value of the Specified SPVs on a Going Concern Value defined as under:

"Going concern value is the value of a business enterprise that is expected to continue to operate in the future. The intangible elements of going concern value result from factors such as having a trained work force, an operational plant, the necessary licenses, systems, and procedures in place, etc".

Approach & Method	Applied	Description	Rationale
Income Approach → Discounted Cash Flow Method (DCF)		 In the DCF method under the Income approach, forecast cash flows are discounted back to the Valuation date, estimating a net present value of the cash flow stream of the business. A terminal value at the end of the explicit forecast period is then determined and that value is also discounted back to the Valuation date to give an overall value for the business. A discounted cash flow methodology typically requires the forecast period to be of such a length to enable the business to achieve a stabilized level of earnings, or to be reflective of an entire operation cycle for more cyclical industries. The rate at which the future cash flows are discounted (the "discount rate") should reflect not only the time value of money, but also the risk associated with the business' future operations. The discount rate most generally employed is Weighted Average Cost of Capital ("WACC") or Cost of Equity (Ke), reflecting an optimal as opposed to actual financing structure. 	Management has provided financial projections of the Specified SPVs for the balance tenor of the TSA. Hence, we have adopted the DCF method to estimate the value of the Specified SPVs.
Market Approach → Market Price Method	×	 Under this method, the value of a company is arrived at considering its market price over an appropriate period. 	As the Specified SPVs are not listed, this method is not applied.





Approach & Method	Applied	Description	Rationale
Market Approach → Comparable Companies Multiples (CCM) Method	*	 Under Comparable Companies Method, the value of shares / business of a company is determined based on market multiples of publicly traded comparable companies. Although no two companies are entirely alike, the companies selected as comparable companies should be engaged in the same or a similar line of business as the subject Company. The appropriate multiple is generally based on the performance of listed companies with similar business models and size. 	There are limited listed entities which operates in the Transmission industry. The Specified SPVs are operational and do not have project implementation risk. Further, the projected income and cash flows of the Specified SPVs primarily depend on the key terms of the respective TSAs, residual tenor, project-specific characteristics, factors, etc. which may differ from the other projects. Accordingly, this method is not adopted.
Market Approach → Comparable Transaction Multiples (CTM) Method	*	 Under Comparable Transaction Multiples Method, the value of shares /business of a Company is determined based on market multiples of publicly disclosed transactions in the similar space as that of the subject Company. Multiples are generally based on data from recent transactions in a comparable sector, but with appropriate adjustment after consideration is given to the specific characteristics of the business being valued. 	The projected income and cash flows of the Specified SPVs primaril depend on the key terms of the respective TSAs, residual tenor, project-specific characteristics/ factors etc. which may differ from the other project We have not adopted this methodology due to unavailability of information in public domain involving recer transactions in similar projects.
Asset based Approach: → Adjusted Net Asset Value Method	×	Under the Adjusted Net Asset Value Method, a Valuation of a 'going concern' business is computed by adjusting the assets and liabilities to the fair market value as of the date of the Valuation.	The Specified SPVs have entered into TSA and their revenues are largely predetermined for the residual period of the TSA. In such a





Approach & Method	Applied	Description	Rationale
		A net asset value methodology is typically most appropriate when: Valuing a holding Company or a capital-intensive Company. Losses are continually generated by the business; or Valuation methodologies based on a Company's net income or cash flow levels indicate a value lower than its adjusted net asset value.	scenario, the true worth of the business reflected in its future earning capacity raths than the historical co- of the project. The valuation of the Specified SPVs is carri out on a 'going conce premise. Since the Ne Asset value does not capture the future earning potential of t businesses, we have not adopted the Asse approach for the valuation of the Specified SPVs.





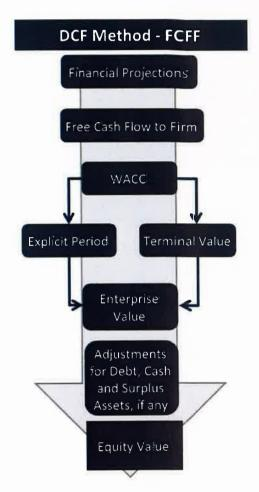


Income Approach

The Income Approach is widely used for valuation under "Going Concern" basis. It focuses on the income generated by a company in the past as well as its future earning capability.

Discounted Cash Flow ("DCF") Method

- Under the DCF method, the business is valued by discounting
 its free cash flows for the explicit forecast period and the
 perpetuity value thereafter. The free cash flows represent
 the cash available for distribution to both, the owners and
 creditors of the business. The free cash flows in the explicit
 period and those in perpetuity are discounted by the
 Weighted Average Cost of Capital ("WACC"). The WACC is an
 appropriate rate of discount to calculate the present value of
 the future cash flows as it considers equity—debt risk by
 incorporating debt—equity ratio of the firm.
- The perpetuity (terminal) value is calculated based on the business' potential for further growth beyond the explicit forecast period. The "constant growth or the exit multiple method" is applied to arrive at the present value of terminal value.
- Enterprise Value ("EV") is derived by aggregating the present value of explicit period and terminal value. EV is further reduced by the value of debt, if any, (net of cash and cash equivalents), adding surplus assets and considering other adjustments as appropriate to arrive at equity value to the equity shareholders.
- Free Cash Flows to Firm ("FCFF") under the DCF method has been applied to value the equity shares of the Specified SPVs.
- In FCFF, free cash flows available to a SPV over the forecast period are discounted by an appropriate WACC to derive the net present value.
- The Enterprise Value of the Specified SPVs have been determined as an aggregate of the present value of cashflows over explicit period and terminal value.
- The Enterprise Value of the Specified SPVs have been adjusted inter-alia for the following as at the Valuation Date to arrive at the Equity value:
 - Debt Outstanding
 - Cash and Cash Equivalent
 - o Fair value of Contingent Assets and Liabilities, if any.









The Enterprise Value and Equity Value of the Specified SPVs have been estimated using the DCF method under the Income Approach by taking into account the following considerations:

- We have considered and relied on the Management Projections provided by the Investment
 Manager for estimating the Enterprise and Equity Value.
- The forecast period in case of the Specified SPVs is based on the residual term of the respective TSAs as of the Valuation Date.
- We understand from the Management that the ownership of the project assets shall remain
 with the Specified SPVs after completion of the term of the TSA and that the project assets will
 continue to have economic utility beyond the term of the TSA. Considering the
 aforementioned, terminal Value at the end of the forecast period has been estimated based on
 the projected annualized revenue and EBITDA margins in the last forecast year and assuming a
 long-term growth rate of 0% and maintainable capital expenditure equal to the annual
 depreciation during the forecast period.
- Free Cash flow in forecast period and terminal value have been discounted using the appropriate weighted average cost of capital (WACC)

Weighted Average Cost of Capital (WACC)

In order to determine the discount rate for estimating the present value of free cash flows, we have computed the WACC using the methodology as set out below:

Particulars	Definition/Formula	
WACC	Ke * (E/(D + E)) + Kd * (1-T) * (D/(D + E))	
Where:		
Ke	cost of equity	
Ε	market value of equity	
Kd	cost of debt	
D	market value of debt	
T	Effective tax rate	

The cost of equity is derived using the Capital Asset Pricing Model ("CAPM") as follows:

Particulars	Definition/Formula			
Ke	$Rf + \beta * (Rm - Rf) + \alpha$			
Where:				
Rf	the current return on risk-free assets			
Rm	the expected average return of the market			
(Rm – Rf)	the average risk premium above the risk – free rate that a "market" portfolio of assets is earning			
ß	the beta factor, being the measure of the systematic risk of a particular asset relative to the risk of a portfolio of all risky assets			
α	Company specific risk factor (alpha)			

A summary of WACC for the Specified SPVs is appended as per Appendix 1.







9. Valuation of the Specified SPVs

9.1. POWERGRID Vizag Transmission Limited (PVTL)

9.1.1. Company Profile

POWERGRID Vizag Transmission Limited ("PVTL") was incorporated on 30th November 2011. Vizag Transmission Limited (erstwhile name of PVTL) entered into a transmission service agreement dated 14th May 2013 with its Long-Term Transmission Customers ("LTTCs") (the "PVTL TSA") to strengthen transmission system in the southern region of India for import of power from the eastern region of India, on a Build Operate Own Maintain ("BOOM") basis.

Summary of PVTL project is as under:

INR 13,097.9 Mn. 956.84 ckm	
14th May 2013	
4 th September 2016	
1st February 2017	
35 years from project COD	
74%	
26%	

- The project was awarded on 31st July 2013, through the TBCB mechanism, for a 35-year period from the Scheduled COD (as extended pursuant to the letter issued by TANGEDCO dated 27th September 2017), i.e., 1st February 2017. PVTL was granted a transmission license by the CERC on 8th January 2014.
- Subsequently, PVTL entered into a TSA dated 21st November 2015 with the CTU, inter-state transmission service customers, inter-state transmission service licensees and non-inter-state transmission service licensees whose assets have been certified as being used for inter-state transmission by the regional power committee ("RPCs"), and a revenue sharing agreement dated 21st November 2015 with the CTU.
- PVTL operates two transmission lines of 956.84 ckm comprising one 765 kV double circuit line of approximately 668 ckm from Srikakulam (Andhra Pradesh) to Vemagiri (Andhra Pradesh) and one 400 kV double circuit line of 288.84 ckm from Khammam (Telangana) to Nagarjuna Sagar (Andhra Pradesh)
- As of 30th September 2021, the Gross Block of Property, Plant and Equipment (including Intangibles) was INR 13,097.9 Mn.



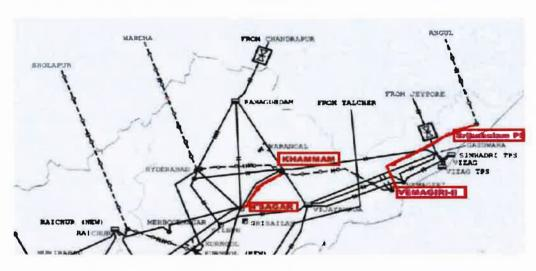


All the elements have been successfully charged and Date of Commercial Operation (DOCO) declared as per details below:

Transmission lines (including any stations/substations)	Location	Route length/MVA (in ckm)	Specifications	DOCO	Contribution to total transmission charges
Khammam (Existing) – Nagarjuna Sagar	Andhra Pradesh and Telangana	288.84	400 kV D/C	3 rd January 2016	15.25%
Srikakulam PP – Vemagiri-II Pooling Station	Andhra Pradesh	668	765 kV D/C	1st February 2017	84.75%

Source: Information provided by the Management

GRID Map of "System Strengthening in Southern region for Import of power from Eastern Region".



Source: Information provided by the Management

Historical Operating Efficiency of PVTL:

PVTL Historical Average Annual Availability



■ Target Availability ■ Availability Over Target Availability







9.1.2. Projected Financial Statements

The projected financial statements for the forecast period until 31st January 2052, when 35 years from the COD end, have been provided by the Investment Manager for the valuation. Key assumptions considered by the Management in financial projections are as follows:

- Transmission Revenue Transmission revenue of PVTL is provided in the TSA for the life of the project. It comprises non-escalable transmission revenue and escalable transmission revenue as follows:
 - a. Non-Escalable Transmission Revenue It remains fixed for the entire life of the project. We have corroborated the non-escalable transmission revenue provided by the Management in the financial projections with the TSA of PVTL.
 - b. Escalable Transmission Revenue It is the revenue component where revenue is escalated each year based on the escalation index which is computed as per the annualised escalation rate notified by the CERC every 6 months. This escalation is done mainly to compensate PVTL for inflation. Management Projections considers a constant escalation rate of 4.40% for the forecast period based on the past 5-year rates as notified by the CERC.
- 2. Incentive As per the TSA, if the availability in a contract year exceeds the target availability of 98%, PVTL shall be entitled to an annual incentive as follows:

Incentive = 0.02 X Annual Transmission Charges X (Actual Annual Availability - Target Availability)

No incentive shall be payable above the availability of 99.75%. Management expects the annual availability for PVTL at or above 99.75% during the forecast period.

- 3. Penalty If the availability in any contract year falls below 95%, PVTL shall be penalised as per the TSA. As represented to us by the Management, the availability in any contract year shall not fall below 95% during the forecast period and thus the penalty has not been considered in the financial projections.
- 4. Operations & Maintenance ("O&M") Expenses O&M expenses for PVTL has been estimated by the Management at INR 36.4 Mn annually. During the forecast period, these expenses have been escalated at the rate of 3.51% per annum as per O&M Agreement and Management estimates. We have relied on the projections provided by the Management.
- 5. Project Management ("PM") Expenses Project Management expenses for PVTL has been estimated by the Management at INR 5.5 Mn annually. During the forecast period, these expenses have been escalated at the rate of 3.51% per annum as per Project Implementation and Management Agreement. We have relied on the projections provided by the Management.





- 6. License fees Annual License fee has been estimated by the Management for the forecast period at 0.11% of Annual Transmission Charges as provided under the CERC regulations.
- 7. Insurance Expenses Insurance expenses for PVTL has been estimated by the Management (based on the insurance policy obtained from the insurer) at INR 39.2 Mn annually. Insurance expenses are expected to remain constant throughout the life of the project.
- 8. Key Managerial Personnel Expenses Key Managerial Personnel Expenses for PVTL have been estimated by the Management at INR 5.1 Mn annually. During the forecast period, these expenses have been escalated at the rate of 6.50% per annum.
- 9. System and Market Operation Charges System and Market Operation Charges for PVTL has been estimated by the Management at INR 10.3 Mn annually based on the financials reported for H1FY22. During the forecast period, these expenses have been escalated at the rate of 6.50% per annum.
- 10. Audit Expenses Audit Expenses for PVTL has been estimated by the Management at INR 0.3 Mn annually. During the forecast period, these expenses have been escalated at the rate of 10% per annum.
- 11. Other Administrative Expenses and Other Expenses Other Administrative Expenses and Other Expenses for PVTL has been estimated by the Management at INR 1.1 Mn annually. During the forecast period, these expenses have been escalated at the rate of 10% per annum.
- **12. Breakdown Contingencies** The Management has estimated that INR 0.5 Mn per annum shall be spent with respect to breakdown contingencies for PVTL during the forecast period.
- **13. CSR Expense** As per the provisions of Section 135 of the Companies Act 2013, CSR Expense of 2% of the average profits in the past 3 years for PVTL has been considered.
- 14. Depreciation Effective from 1st April 2020, depreciation is being calculated using Straight Line Method over the life of the project considering a salvage value of 5% as per the Companies Act, 2013. For calculating depreciation as per Income Tax Act for the projected period, depreciation rate as specified in the Income Tax Act and WDV as per Income Tax Return filed by PVTL have been considered. PVTL is expected to incur certain maintenance capital expenditure during the forecast period. The effect of the same has been considered while computing both book and income tax depreciation.
- 15. Tax Rates PVTL shall pay taxes as follows over the forecast period:

Regime	Period	Tax Rate	Effective Tax Rate #
Old Regime	Till FY2042 29.12		18.10%
New Regime	FY2043 onwards	25.17%	10.10%

estimated after considering inter-alia the tax holiday period







16. Tax Incentive – PVTL is eligible for tax holiday under section 80IA of Income Tax Act. Such tax holiday shall be available for any 10 consecutive years out of 15 years beginning from the date of COD. For PVTL, the tax holiday benefit shall be claimed as follows:

Element	Tax Holiday period	
Khammam (Existing) – Nagarjuna Sagar	FY2020-21 to FY2029-30	
Srikakulam PP - Vemagiri-II Pooling Station	FY2021-22 to FY2030-31	

- 17. Working Capital The Management have envisaged the working capital requirement of PVTL for the forecast period. The major operating working capital assumptions are as follows:
 - a. Trade Receivables days 45 days
 - b. Unbilled Revenue days 31 days
- 18. Debt The borrowings as of 30th September 2021 of PVTL is from PGInvIT.
- 19. Capital Expenditure The Management has estimated capital expenditure to be incurred over the forecast period for PVTL. We have relied on the projections provided by the Management.
- 20. Contingent Liabilities The Management represented that, as per the Share Purchase Agreement executed between POWERGRID, PGInvIT, PUTL and Specified SPVs, POWERGRID has undertaken to indemnify, defend and hold harmless the Trust and the Investment Manager from and against losses which relate to or arise from inter-alia any pending or threatened claims against the Specified SPVs from the period prior to and including the First Closing Date i.e. 13th May 2021. Since no major new contingent liabilities have arisen since then, the impact of same is not considered for the valuation.

9.1.3. Valuation

- The Enterprise Value of PVTL has been estimated adopting the DCF method under the Income Approach by taking into account the following considerations:
 - We have considered and relied on the projected financial statements provided by the Investment Manager for estimating the Enterprise and Equity Value.
 - The forecast period in case of PVTL is from 1st October, 2021 to 31st January, 2052, which is based on completion of 35 years from COD.
 - Weighted Average Cost of Capital (WACC): Refer Appendix 1
 - DCF Analysis: Refer Appendix 3







Valuation Summary

Valuation Date	30-	-Sep-21	
			Amount in INR Mn.
Approaches	Method	Enterprise Value	Equity Value
Income Approach	DCF	22,331.4	14,943.4
Number of equity shares			20,97,30,000
Value per equity share (INR)		71.3

		Enterprise	Equity
		Value	Value
		INR M	N
	6.80%	25,006.4	17,618.4
?ate	7.30%	23,587.7	16,199.7
Discount Rate	7.80%	22,331.4	14,943.4
Disco	8.30%	21,210.2	13,822.2
	8.80%	20,202.8	12,814.8

9.1.4. Additional Procedures to be complied with in accordance with InvIT regulations.

Scope of Work

The Schedule V of the SEBI InvIT Regulations prescribes the minimum set of mandatory disclosures to be made in the full valuation report. However, in reference to half yearly valuation as on 30th September, any key changes occurred since the last full valuation or annual valuation need to be disclosed and hence only the key material changes are incorporated in this section.

Limitations

- This Report is based on the information provided by the Management. The exercise has been
 restricted and kept limited to and based entirely on the information provided to us. We have
 completely relied on the information provided by the Management and have assumed that the
 information provided is accurate and complete in all material respects.
- We have assumed the genuineness of all signatures, the authenticity of all documents submitted to us as original, and the conformity of the copies or extracts submitted to us with that of the original documents.
- We have assumed that the documents provided to us by the Management in connection with any particular issue are the only documents related to such issue.
- We have analysed the information provided by the Management from the limited perspective
 of examining issues noted in the scope of work and we do not express any opinion as to the
 legal or technical implications of the same.

Analysis of Additional Set of Disclosures for Specified SPVs

A. List of one-time sanctions/approvals which are obtained or pending:





Investment Manager has confirmed that there is no Key Change in one-time sanctions/approvals as reported in the full valuation report dated 26th February 2021.

B. List of up to date/ overdue periodic clearances:

Investment Manager has confirmed that there is no Key Change in the periodic clearances as reported in the full valuation report dated 26th February 2021.

C. Statement of assets included:

The details of assets of PVTL as of 30th September 2021 are provided in Appendix 8.

D. Estimates of already carried out as well as proposed major repairs and improvements along with estimated time of completion:

We understand from the Management that no major repairs and improvements of the assets have been performed till date. Also, PVTL does not plan to perform any major repairs and improvements during the life of the project. However, PVTL incurs regular annual maintenance charges of Transmission Lines. The projected operation and maintenance charges for the life the project along with the projected inflation rate is as follows:

Amount in INR Mn

			O&M Expense	S		Annual Inflation
	April- Sep FY 2022	Oct- March FY 2022	FY 2023	FY 2024	FY 2025	Rate (FY23-FY53)
O&M Expenses	18.9	18.2	37.7	39.0	40.4	3.51%

Source: Information provided by the Management

The O&M expenses for the second half of FY22 have been computed based on 50.0% of the annual O&M expenses as per the O&M agreement shared by the Management.

E. Revenue pendencies including local authority taxes associated with InvIT asset and compounding charges if any.

The Management has informed that there are no dues including local authority taxes pending to be payable to the Government authorities except as disclosed in the audited financial statements.

F. On-going material litigations including tax disputes in relation to the assets, if any;

The list of on-going material litigations including tax disputes in relation to PVTL are provided in **Appendix 13**.

G. Vulnerability to natural or induced hazards that may not have been covered in town planning building control.

Management has confirmed that there are no such natural or induced hazards which have not been considered in town planning/ building control.

H. Latest Pictures of the project along with date of physical inspection

No physical inspection has been carried out for this half yearly valuation. Detailed inspection was carried out, of which the observations were highlighted in the full valuation report dated 26th February 2021.





9.2. POWERGRID Kala Amb Transmission Limited (PKATL)

9.2.1. Company Profile

POWERGRID Kala Amb Transmission Limited (PKATL) was incorporated on 29th July 2013. NRSS XXXI (A) Transmission Limited (erstwhile name of PKATL) entered into a transmission service agreement dated 2nd January 2014 with its LTTCs (the "PKATL TSA") for transmission of electricity for transmission system for Northern Region System Strengthening Scheme NRSS-XXXI (Part A) on a BOOM basis.

Summary details of PKATL Project are as under:

Parameters	Details	
Gross Block as on 30 th September 2021	INR 3,288.9 Mn.	
Total Length	2.47 ckm	
TSA Date	2 nd January 2014	
Scheduled COD	12 th July 2017	
Expiry Date	35 years from scheduled COI	
Project COD	12 th July 2017	
PGInvIT shareholding	74%	
POWERGRID shareholding	26%	

- The project was awarded on 26th February 2014, through the TBCB mechanism, for a 35-year period from the Scheduled COD, i.e., 12th July 2017. PKATL was granted transmission license by the CERC on 4th September 2014.
- Subsequently, PKATL entered into a TSA dated 18th October 2016 with the CTU, inter-state transmission service customers, inter-state transmission service licensees and non-inter-state transmission service licensees whose assets have been certified as being used for inter-state transmission by the RPCs, and a revenue sharing agreement dated 18th October 2016 with the CTU. In addition, PKATL is in the process of installing a 1x125 MVAr, 420 kV bus reactor at Kala Amb, as part of the NRSS-XL scheme, through the RTM.
- PKATL operates one transmission line of 2.47 ckm comprising LILO of Karcham Wangtoo Abdullapur transmission line at Kala Amb substation (on M/C towers). In addition, the project includes one 400/220 kV substation of an aggregate capacity of 630 MVA in Kala Amb (Himachal Pradesh), and 40% series compensation on 400 kV D/C line from Karcham Wangtoo (Himachal Pradesh) to Kala Amb (Himachal Pradesh).
- As of 30th September 2021, the Gross Block of Property, Plant and Equipment (including Intangibles) was INR 3,288.9 Mn.





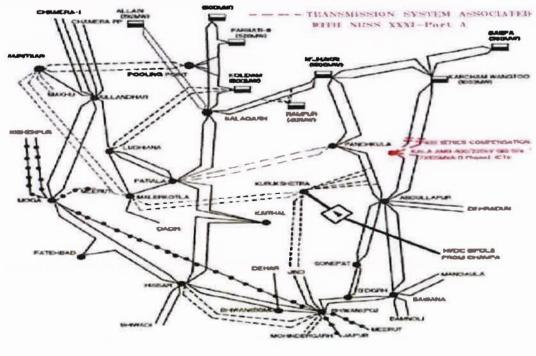


All the elements have been successfully charged and Date of Commercial Operation (DOCO) declared as per details below:

Transmission lines (including any stations/ substations)	Location	Route length/MVA (in ckm)	Specifications	DOCO	Contribution to total transmission charges
LILO of Karcham Wangtoo – Abdullapur transmission line at Kala Amb substation (on M/C towers)	Himachal Pradesh	2.47 ckm	400 kV D/C	12 th July 2017	84.50%
400/220 kV GIS substation at Kala Amb	Himachal Pradesh	630 MVA	400 kV and 220 kV substation	12 th July 2017	
40% Series compensation on 400 kV Karcham Wangtoo – Kala Amb (Quad) D/C line at Kala Amb ends	Himachal Pradesh	-	40% series compensation on 400 kV	12 th July 2017	15.50%

Source: Information provided by the Management

GRID Map of "Northern Region System Strengthening Scheme, NRSS-XXXI (Part A)











Historical Operating Efficiency of PKATL:





■ Target Availability ■ Availability Over Target Availability

Source: Information provided by the Management

9.2.2. Projected Financial Statements

The projected financial statements for the forecast period until 11th July 2052, when 35 years from the COD end, have been provided by the Investment Manager for the valuation. Key assumptions considered by the Management in financial projections are as follows:

- 1. Transmission Revenue Transmission revenue of PKATL is provided in the TSA for the life of the project. It comprises of only non escalable transmission revenue as follows:
 - a. Non-Escalable Transmission Revenue It remains fixed for the entire life of the project. We have corroborated the non-escalable transmission revenue provided by the Management in the financial projections with the TSA of PKATL.
- 2. Incentive As per the TSA, if the availability in a contract year exceeds the target availability of 98%, PKATL shall be entitled to an annual incentive as follows:

Incentive = 0.02 X Annual Transmission Charges X (Actual Annual Availability – Target Availability)

No incentive shall be payable above the availability of 99.75%. Management expects the annual availability for PKATL at or above 99.75% during the forecast period.

- 3. Penalty If the availability in any contract year falls below 95%, PKATL shall be penalised as per the TSA. As represented to us by the Management, the availability in any contract year shall not fall below 95% during the forecast period and thus the penalty has not been considered in the financial projections.
- 4. Operations & Maintenance ("O&M") Expenses O&M expenditure for PKATL has been estimated by the Management as INR 45.9 Mn annually. During the forecast period, these

3 RM,





- expenses have been escalated at the rate of 3.51% per annum as per O&M Agreement and Management estimates. We have relied on the projections provided by the Management.
- 5. Project Management ("PM") Expenses PM expenditure for PKATL has been estimated by the Management as INR 6.9 Mn annually. During the forecast period, these expenses have been escalated at the rate of 3.51% per annum as per Project Implementation and Management Agreement. We have relied on the projections provided by the Management.
- **6. License fees –** Annual License fee has been estimated by the Management for the forecast period at 0.11% of Annual Transmission Charges as provided under the CERC regulations.
- 7. Insurance Expenses Insurance expenses for PKATL has been estimated by the Management (based on the insurance policy obtained from insurer) as INR 8.1 Mn annually. Insurance expenses are expected to be constant throughout the life of the project.
- 8. **Key Managerial Personnel Expenses** Key Managerial Personnel Expenses for PKATL has been estimated by the Management as INR 5.1 Mn annually. During the forecast period, these expenses have been escalated at the rate of 6.50% per annum.
- 9. System and Market Operation Charges System and Market Operation Charges for PKATL has been estimated by the Management as INR 0.01 Mn annually based on the financials reported for H1FY22. During the forecast period, these expenses have been escalated at the rate of 6.50% per annum.
- 10. Audit Expenses Audit Expenses for PKATL has been estimated by the Management as INR 0.3 Mn annually. During the forecast period, these expenses have been escalated at the rate of 10% per annum.
- 11. Other Administrative Expenses and Other Expenses Other Administrative Expenses and Other Expenses for PKATL has been estimated by the Management as INR 1.1 Mn annually. During the forecast period, these expenses have been escalated at the rate of 10% per annum.
- 12. Breakdown Contingencies The Management has estimated that an amount of INR 0.5 Mn per annum shall be spent with respect to breakdown contingencies for PKATL during the forecast period.
- **13. CSR Expense** As per the provisions of Section 135 of the Companies Act 2013, a CSR Expense of 2% of the average profits for the past 3 years for PKATL has been considered.
- 14. Depreciation Effective from 1st April 2020, depreciation is being calculated using Straight Line Method over the life of the project considering a salvage value of 5% as per the Companies Act, 2013. For calculating depreciation as per Income Tax Act for the projected period, depreciation rate as specified in the Income Tax Act and WDV as per Income Tax Return filed by PKATL have been considered. PKATL is expected to incur certain maintenance capital expenditure during

Ru.





the forecast period. The effect of the same has been considered while computing both book and income tax depreciation.

- 15. Tax Rates PKATL shall pay taxes under the new regime at the rate of 25.17% throughout the forecast period. The effective tax rate throughout the forecast period shall be 24.88%.
- **16. Working Capital** The Management have envisaged the working capital requirement of PKATL for the forecast period. The major operating working capital assumptions are as follows:
 - Trade Receivables days 45 days
 - b. Unbilled Revenue days 31 days
- 17. Debt The borrowings as of 30th September 2021 of PKATL is from PGInvIT.

Capital Expenditure – The Management has provided us estimated capital expenditure to be incurred over the forecast period for PKATL. We have relied on the projections provided by the Management.

18. Contingent Liabilities – The Management represented that, as per the Share Purchase Agreement executed between POWERGRID, PGInvIT, PUTL and Specified SPVs, POWERGRID has undertaken to indemnify, defend and hold harmless the Trust and the Investment Manager from and against losses which relate to or arise from inter-alia any pending or threatened claims against the Specified SPVs from the period prior to and including the First Closing Date i.e. 13th May 2021. Since no major new contingent liabilities have arisen since then, the impact of same is not considered for the valuation.

9.2.3. Valuation

- The Enterprise Value of PKATL has been estimated using the DCF method under the Income Approach by taking into account the following considerations:
 - We have considered and relied on the projected financial statements provided by the Investment Manager for estimating the Enterprise and Equity Value.
 - The forecast period in case of PKATL is from 1st October, 2021 to 11th July, 2052, which
 is based on completion of 35 years from COD.
 - Weighted Average Cost of Capital (WACC): Refer Appendix 1
 - DCF Analysis: Refer Appendix 4







Valuation Summary

Valuation Date	30-Sep-21		
			Amount in INR Mn.
Approaches	Method	Enterprise Value	Equity Value
Income Approach	DCF	4,405.1	2,617.5
Number of equity shares			6,10,00,000
Value per equity share (INR)			42.9

Sensiti	vity	Enterprise Value INR M	Equity Value
	6.50%	4,858.3	3,070.7
te	7.00%	4,619.6	2,832.0
Discount Rate	7.50%	4,405.1	2,617.5
iscou	8.00%	4,211.1	2,423.5
D	8.5%	4,034.5	2,246.9
	0.370	.,	

9.2.4. Additional Procedures to be complied with in accordance with InvIT regulations.

Scope of Work

The Schedule V of the SEBI InvIT Regulations prescribes the minimum set of mandatory disclosures to be made in the full valuation report. However, in reference to half yearly valuation as on 30th September, any key changes occurred since the last full valuation or annual valuation need to be disclosed and hence only the key material changes are incorporated in this section.

Limitations

- This Report is based on the information provided by the Management. The exercise has been restricted and kept limited to and based entirely on the information provided to us. We have completely relied on the information provided by the Management and have assumed that the information provided is accurate and complete in all material respects.
- We have assumed the genuineness of all signatures, the authenticity of all documents submitted to us as original, and the conformity of the copies or extracts submitted to us with that of the original documents.
- We have assumed that the documents provided to us by the Management in connection with any particular issue are the only documents related to such issue.
- We have analysed the information provided by the Management from the limited perspective
 of examining issues noted in the scope of work and we do not express any opinion as to the
 legal or technical implications of the same.

Analysis of Additional Set of Disclosures for PKATL

A. List of one-time sanctions/approvals which are obtained or pending:

NC





Investment Manager has confirmed that there is no Key Change in one-time sanctions/approvals as reported in the full valuation report dated 26th February 2021.

B. List of up to date/ overdue periodic clearances:

Investment Manager has confirmed that there is no Key Change in the periodic clearances as reported in the full valuation report dated 26th February 2021.

C. Statement of assets included:

The details of assets of PKATL as of 30th September 2021 are provided in Appendix 9.

D. <u>Estimates of already carried out as well as proposed major repairs and improvements along with estimated time of completion:</u>

No major repairs and improvements of the assets have been performed till date. Also, PKATL does not plan to perform any major repairs and improvements during the life of the project. However, PKATL incurs regular annual maintenance charges of Transmission Lines. The projected operation and maintenance charges for the life the project along with the projected inflation rate is provided as follows:

Amount in INR Mn

			O&M Expenses			Annual Inflation
	April- Sep FY 2022	Oct- March FY 2022	FY 2023	FY 2 024	FY 2025	Rate (FY23-FY53)
O&M Expenses	33.2	23.0	47.5	49.2	50.9	3.51%

Source: Information provided by the Management

The O&M expenses for the second half of FY22 have been computed based on 50.0% of the annual O&M expenses as per the O&M agreement shared by the Management.

E. Revenue pendencies including local authority taxes associated with InvIT asset and compounding charges if any.

The Management has informed that there are no dues including local authority taxes pending to be payable to the Government authorities except as disclosed in the audited financial statements.

F. On-going material litigations including tax disputes in relation to the assets if any.

The list of on-going material litigations including tax disputes in relation to PKATL are provided

The list of on-going material litigations including tax disputes in relation to PKATL are provided in Appendix 14.

G. Vulnerability to natural or induced hazards that may not have been covered in town planning building control.

Management has confirmed that there are no such natural or induced hazards which have not been considered in town planning/ building control.

H. Latest Pictures of the project along with date of Inspection

No physical inspection has been carried out for this half yearly valuation. Detailed inspection was carried out, of which the observations were highlighted in the full valuation report dated 26th February 2021.





9.3. POWERGRID Parli Transmission Limited (PPTL)

9.3.1. Company Profile

POWERGRID Parli Transmission Limited (PPTL) was incorporated on 30th July 2014. Gadarwara (B) Transmission Limited (erstwhile name of PPTL) entered into a transmission service agreement dated 9th February 2015 with its LTTCs (the "PPTL TSA") for the transmission system associated with Gadarwara STPS (2x800 MW) of NTPC (Part-B) on a BOOM basis.

Summary of details of the Project are as follows:

Parameters	Details
Gross Block as on 30th September 2021	INR 18,473.4 Mn.
Total Length	966.12 ckm
TSA Date	9 th February 2015
Scheduled COD	31st January 2018
Project COD	4 th June 2018
Expiry Date	35 years from the project COD
PGInvIT shareholding	74%
POWERGRID shareholding	26%

- The project was awarded on 11th March 2015, through the TBCB mechanism, for a 35 years' period from the Scheduled COD (as extended pursuant to a supplementary transmission services agreement dated 18th June 2019), i.e., 4th June 2018. PPTL was granted transmission license by CERC on 10th July 2015.
- Subsequently, PPTL entered into a TSA dated 5th July 2016 with the CTU, inter-state transmission service customers, inter-state transmission service licensees and non-inter-state transmission service licensees whose assets have been certified as being used for inter-state transmission by the RPCs, and a revenue sharing agreement dated 5th July 2016 with the CTU.
- PPTL operates three transmission lines of 966.12 ckm comprising one 765 kV double circuit line of 693.70 ckm from Warora (Maharashtra) to Parli (Maharashtra), one 765 kV double circuit line of 235.92 ckm from Parli (Maharashtra) to Solapur (Maharashtra), and one 400 kV double circuit line of 36.50 ckm from Parli (New) (Maharashtra) to Parli (PG) (Maharashtra). In addition, the project includes one 765/400 kV substation of an aggregate capacity of 3,000 MVA in Parli (Maharashtra).
- As of 30th September 2021, the Gross Block of Property, Plant and Equipment (including Intangibles) was INR 18,473.4 Mn.





All the elements have been successfully charged and Date of Commercial Operation (DOCO) declared as per details below:

Transmission lines (including any stations/ substations)	Location	Route length/MVA (in ckm)	Specifications	DOCO	Contribution to total transmission charges
Parli (New) – Solapur	Maharashtra	235.92 ckm	765 kV D/C	27 th April 2018	43%
Parli (New) – Parli (PG)	Maharashtra	36.50 ckm	400 kV D/C	27 th April 2018	
Establishment of 2x1500 MVA, Parli (New) S/S	Maharashtra	3000 MVA	765/400 kV substation	27 th April 2018	
Warora (Pooling Station) – Parli (New)	Maharashtra	693.70 ckm	765 kV D/C	4 th June 2018	57%

Source: Information provided by the Management

GRID Map of "Transmission System Associated with Gadarwara of NTCP Part-B"











Historical Operating Efficiency of PPTL:





Source: Information provided by the Management

9.3.2. Projected Financial Statements

The projected financial statements for the forecast period until 3rd June 2053, when 35 years from the COD end, have been provided by the Investment Manager for the valuation. Key assumptions considered by the Management in financial projections are as follows:

- 1. Transmission Revenue Transmission revenue of PPTL is provided in the TSA for the life of the project. It comprises of only non escalable transmission revenue as follows:
 - a. Non-Escalable Transmission Revenue It remains fixed for the entire life of the project. We have corroborated the non-escalable transmission revenue provided by the Management in the financial projections with the TSA of PPTL.
- 2. Incentive As per the TSA, if the availability in a contract year exceeds the target availability of 98%, PPTL shall be entitled to an annual incentive as follows:

Incentive = 0.02 X Annual Transmission Charges X (Actual Annual Availability - Target Availability)

No incentive shall be payable above the availability of 99.75%. As represented to us by the management, the annual availability shall be at or above 99.75% in case of PPTL during the forecast period.

- 3. Penalty If the availability in any contract year falls below 95%, PPTL shall be penalised as per the TSA. As represented to us by the Management, the availability in any contract year shall not fall below 95% during the forecast period and thus the penalty has not been considered in the financial projections.
- 4. Operations & Maintenance ("O&M") Expenses O&M expenditure for PPTL has been estimated by the Management as INR 88.9 Mn annually. During the forecast period, these

s pu







expenses have been escalated at the rate of 3.51% per annum as per O&M Agreement and Management estimates. We have relied on the projections provided by the Management.

- 5. Project Management ("PM") Expenses PM expenditure for PPTL has been estimated by the Management as INR 13.3 Mn annually. During the forecast period, these expenses have been escalated at the rate of 3.51% per annum as per Project Implementation and Management Agreement. We have relied on the projections provided by the Management.
- 6. License fees Annual License fee has been estimated by the Management for the forecast period at 0.11% of Annual Transmission Charges as provided under the CERC regulations.
- 7. Insurance Expenses Insurance expenses for PPTL has been estimated by the Management (based on the insurance policy obtained from insurer) as INR 51.3 Mn annually. These expenses shall be constant throughout the life of the project.
- **8. Key Managerial Personnel Expenses –** Key Managerial Personnel Expenses for PPTL has been estimated by the Management as INR 5.1 Mn annually. During the forecast period, these expenses have been escalated at the rate of 6.50% per annum.
- 9. System and Market Operation Charges System and Market Operation Charges for PPTL has been estimated by the Management as INR 4.9 Mn annually based on the financials reported for H1FY22. During the forecast period, these expenses have been escalated at the rate of 6.50% per annum.
- 10. Audit Expenses Audit Expenses for PPTL has been estimated by the Management as INR 0.3 Mn annually. During the forecast period, these expenses have been escalated at the rate of 10% per annum.
- 11. Other Administrative Expenses and Other Expenses Other Administrative Expenses and Other Expenses for PPTL has been estimated by the Management as INR 1.1 Mn annually. During the forecast period, these expenses have been escalated at the rate of 10% per annum.
- 12. Breakdown Contingencies The Management has estimated that an amount of INR 0.5 Mn per annum shall be spent with respect to breakdown contingencies for PPTL during the forecast period.
- **13. CSR Expense** As per the provisions of Section 135 of the Companies Act 2013, a CSR Expense of 2% of the average profits for the past 3 years for PPTL has been considered.
- 14. Depreciation Effective from 1st April 2020, depreciation is being calculated using Straight Line Method over the life of the project considering a salvage value of 5% as per the Companies Act, 2013. For calculating depreciation as per Income Tax Act for the projected period, depreciation





rate as specified in the Income Tax Act and WDV as per Income Tax Return filed by PPTL have been considered. PPTL is expected to incur certain maintenance capital expenditure during the forecast period. The effect of the same has been considered while computing both book and income tax depreciation.

- 15. Tax Rates PPTL shall pay taxes under the new regime at the rate of 25.17% throughout the forecast period. The effective tax rate throughout the forecast period shall be 22.87%.
- **16. Working Capital –** The Management have envisaged the working capital requirement of PPTL for the forecast period. The major operating working capital assumptions are as follows:
 - a. Trade Receivables days 45 days
 - b. Unbilled Revenue days 31 days
- 17. Debt –The borrowings as of 30th September 2021 of PPTL is from PGInvIT.
- 18. Capital Expenditure The Management has estimated capital expenditure to be incurred over the forecast period for PPTL. We have relied on the projections provided by the Management.
- 19. Contingent Liabilities The Management represented that, as per the Share Purchase Agreement executed between POWERGRID, PGInvIT, PUTL and Specified SPVs, POWERGRID has undertaken to indemnify, defend and hold harmless the Trust and the Investment Manager from and against losses which relate to or arise from inter-alia any pending or threatened claims against the Specified SPVs from the period prior to and including the First Closing Date i.e. 13th May 2021. Since no major new contingent liabilities have arisen since then, the impact of same is not considered for the valuation.

9.3.3. Valuation

- The Enterprise Value of PPTL has been estimated using the DCF method under the Income Approach by taking into account the following considerations:
 - We have considered and relied on the projected financial statements provided by the Investment Manager for estimating the Enterprise and Equity Value.
 - The forecast period in case of PPTL is from 1st October 1, 2021 to 3rd June, 2053, which
 is based on completion of 35 years from COD.
 - Weighted Average Cost of Capital (WACC): Refer Appendix 1
 - DCF Analysis: Refer Appendix 5





Valuation Summary

Valuation Date	30-Sep-21		
			Amount in INR Mn.
Approaches	Method	Enterprise Value	Equity Value
Income Approach	DCF	25,071.1	12,944.8
Number of equity shares			32,21,00,000
Value per equity share (INR)			40.2

Sensiti		Enterprise Value	Equity Value
Sensiti	Vity	INR	
	6.60%	27,699.0	15,572.7
Rate	7.10%	26,308.7	14,182.4
Discount Rate	7.60%	25,071.1	12,944.8
Disc	8.10%	23,961.0	11,834.7
	8.60%	22,958.7	10,832.4

9.3.4. Additional Procedures to be complied with in accordance with InvIT regulations.

Scope of Work

The Schedule V of the SEBI InvIT Regulations prescribes the minimum set of mandatory disclosures to be made in the full valuation report. However, in reference to half yearly valuation as on 30th September, any key changes occurred since the last full valuation or annual valuation need to be disclosed and hence only the key material changes are incorporated in this section.

Limitations

- This Report is based on the information provided by the Management. The exercise has been
 restricted and kept limited to and based entirely on the information provided to us. We have
 completely relied on the information provided by the Management and have assumed that the
 information provided is accurate and complete in all material respects.
- We have assumed the genuineness of all signatures, the authenticity of all documents submitted to us as original, and the conformity of the copies or extracts submitted to us with that of the original documents.
- We have assumed that the documents provided to us by the Management in connection with any particular issue are the only documents related to such issue.
- We have analysed the information provided by the Management from the limited perspective
 of examining issues noted in the scope of work and we do not express any opinion as to the
 legal or technical implications of the same.

1121, Building No. 11, 2nd Floor, Solitaire Corp. Park, Chakala, Andheri Kurla Rd, Andheri(E), Mumbai – 400093

RBSA Valuation Advisors LLP,

43 1000

R

RN





Analysis of Additional Set of Disclosures for Specified SPVs

A. List of one-time sanctions/approvals which are obtained or pending:

Investment Manager has confirmed that there is no Key Change in one-time sanctions/approvals as reported in the full valuation report dated 26th February 2021.

B. List of up to date/ overdue periodic clearances:

Investment Manager has confirmed that there is no Key Change in the periodic clearances as reported in the full valuation report dated 26th February 2021.

C. Statement of assets included:

The details of assets of PPTL as of 30th September 2021 are provided in Appendix 10.

D. <u>Estimates of already carried out as well as proposed major repairs and improvements along with estimated time of completion:</u>

No major repairs and improvements of the assets have been performed till date. Also, PPTL does not plan to perform any major repairs and improvements during the life of the project. However, PPTL incurs regular annual maintenance charges of Transmission Lines. The projected operation and maintenance charges for the life the project along with the projected inflation rate is provided as follows:

Amou	ımt im	IND	BA m
AMBUL	IME III	HAL	WILL

		- 1	Annual Inflation			
	April- Sep FY 2022	Oct- March FY 2022	FY 2023	FY 2024	FY 2025	Rate (FY23-FY53)
O&M Expenses	49.5	44.5	92.0	95.3	98.6	3.51%

Source: Information provided by the Management

The O&M expenses for the second half of FY22 have been computed based on 50.0% of the annual O&M expenses as per the O&M agreement shared by the Management

E. Revenue pendencies including local authority taxes associated with InvIT asset and compounding charges if any.

The Management has informed that there are no dues including local authority taxes pending to be payable to the Government authorities except as disclosed in the audited financial statements.

F. On-going material litigations including tax disputes in relation to the assets if any.

The list of on-going material litigations including tax disputes in relation to PPTL are pro-

The list of on-going material litigations including tax disputes in relation to PPTL are provided in **Appendix 15**.

G. <u>Vulnerability to natural or induced hazards that may not have been covered in town planning building control.</u>

Management has confirmed that there are no such natural or induced hazards which have not been considered in town planning/ building control.

Latest Pictures of the project along with date of Inspection

RB.S







RB

No physical inspection has been carried out for this half yearly valuation. Detailed inspection was carried out, of which the observations were highlighted in the full valuation report dated 26th February 2021.

9.4. POWERGRID Warora Transmission Limited (PWTL)

9.4.1. Company Profile

POWERGRID Warora Transmission Limited (PWTL) was incorporated on 5th August 2014. Gadarwara (A) Transco Limited (erstwhile name of PWTL) entered into a TSA dated 9th February 2015 with its LTTCs for transmission system services for transmission of electricity associated with Gadarwara STPS (2x800 MW) of NTPC (Part-A) on a BOOM basis.

Summary of project details is as follows:

Parameters	Details		
Gross Block as on 30th September 2021	INR 22,330.9 Mn.		
Total Length	1028.11 ckm		
TSA Date	9th February 2015		
Scheduled COD	November 2017		
Revised Scheduled COD	31st January 2018		
Expiry Date	35 years from project COD		
Project COD	10 th July 2018		
PGInvIT shareholding	74%		
POWERGRID shareholding	26%		

- The project was awarded on 11th March 2015, through the TBCB mechanism, for a 35 years' period from the Scheduled COD (as extended pursuant to a supplementary transmission services agreement dated 11th September 2019), i.e., 10th July 2018. PWTL was granted transmission license by CERC on 5th August 2015.
- Subsequently, PWTL entered into a TSA dated 27th October 2016 with the CTU, inter-state transmission service customers, inter-state transmission service licensees and non-inter-state transmission service licensees whose assets have been certified as being used for inter-state transmission by the RPCs, and a revenue sharing agreement dated 27th October 2016 with the CTU.
- PWTL operates four transmission lines of 1,028.11 ckm comprising two 765 kV double circuit line of 204.47 ckm from Gadarwara (Madhya Pradesh) to Jabalpur (Madhya Pradesh), one 765 kV double circuit line of 627.35 ckm from Gadarwara (Madhya Pradesh) to Warora (Maharashtra), and one 400 kV double circuit line of 196.29 ckm from Wardha and Parli (Maharashtra) to Warora (Maharashtra). In addition, PWTL has established one 765/400 kV substation in Warora (Maharashtra).







 As of 30th September 2021, the Gross Block of Property, Plant and Equipment (including Intangibles) was INR 22,330.9 Mn.

All the elements have been successfully charged and Date of Commercial Operation (DOCO) declared as per details below:

Transmission lines (including any stations/ substations)	Location	Route length/MVA (in ckm)	Specifications	DOCO	Contribution to total transmission charges
As per the interim arrangement, LILO of existing Seoni-Bina 765kV S/C line at Gadarwara STPS would be established. At a later date, LILO portion would be delinked from Seoni-Bina 765kV S/C line to restore the Seoni-Bina 765 S/C direct line, and the LILO portion would be extended to the Jabalpur 765/400 kV Pooling Station to form the proposed Gadarwara 765/400kV Pooling Station to form the proposed Gadarwara-Jabalpur Pool 765 kV D/C line	Madhya Pradesh	30.55 ckm	765 kV D/C	30 th November 2016	21%
Gadarwara STPS-Jabalpur Pool	Madhya Pradesh	173.92 ckm	765 kV D/C	31st May 2017	
Gadarwara STPS-New Pooling Station within the jurisdiction/ boundary of Warora	Madhya Pradesh and Maharashtra	627.35 ckm	765 kV D/C	10 th July 2018	79%
LILO of both circuits of Wardha - Parli (PG) 400 kV D/C line at Warora* Pooling Station (Quad)	Maharashtra	196.29 ckm	400 kV D/C	16 th May 2018	
Establishment of 2X1500 MVA 765/400 kV (New Pooling Station within the jurisdiction/boundary Warora)	Maharashtra	3,000 MVA	765/400 kV	10 th July 2018	





Source: Information provided by the Management

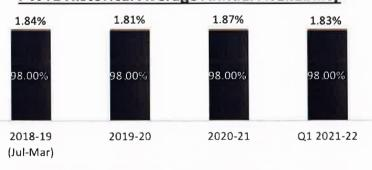
GRID Map of "Transmission System Associated with Gadarwara of NTCP Part-A"



Source: Information provided by the Management

Historical Operating Efficiency of PWTL:

PWTL Historical Average Annual Availability



■ Target Availability ■ Availability Over Target Availability









Projected Financial Statements

The projected financial statements for the forecast period until 9th July 2053, when 35 years from the COD end, have been provided by the Investment Manager for the valuation. Key assumptions considered by the Management in financial projections are as follows:

- **1. Transmission Revenue –** Transmission revenue of PWTL is provided in the TSA for the life of the project. It comprises of only non-escalable transmission revenue as follows:
 - a. Non-Escalable Transmission Revenue It remains fixed for the entire life of the project. We have corroborated the non-escalable transmission revenue provided by the Management in the financial projections with the TSA of PWTL.
- 2. Incentive As per the TSA, if the availability in a contract year exceeds the target availability of 98%, PWTL shall be entitled to an annual incentive as follows:
 - Incentive = 0.02 X Annual Transmission Charges X (Actual Annual Availability Target Availability)
 - No incentive shall be payable above the availability of 99.75%. The Management expects the annual availability for PWTL at or above 99.75% during the forecast period.
- 3. Penalty If the availability in any contract year falls below 95%, PWTL shall be penalised as per the TSA. As represented to us by the Management, the availability in any contract year shall not fall below 95% during the forecast period and thus the penalty has not been considered in the financial projections.
- 4. Operations & Maintenance ("O&M") Expenses O&M expenses for PWTL has been estimated by the Management at INR 88.9 Mn annually. During the forecast period, these expenses have been escalated at the rate of 3.51% per annum as per O&M Agreement and Management estimates. We have relied on the projections provided by the Management.
- 5. Project Management ("PM") Expenses Project Management expenses for PWTL has been estimated by the Management at INR 13.3 Mn annually. During the forecast period, these expenses have been escalated at the rate of 3.51% per annum as per Project Implementation and Management Agreement. We have relied on the projections provided by the Management.
- 6. License fees Annual License fee has been estimated by the Management for the forecast period at 0.11% of Annual Transmission Charges as provided under the CERC regulations.
- 7. Insurance Expenses Insurance expenses for PWTL has been estimated by the Management (based on the insurance policy obtained from insurer) at INR 61.0 Mn annually. Insurance expenses are expected to remain constant throughout the life of the project.





- 8. **Key Managerial Personnel Expenses** Key Managerial Personnel Expenses for PWTL has been estimated at INR 5.1 Mn annually. During the forecast period, these expenses have been escalated at the rate of 6.50% per annum.
- 9. System and Market Operation Charges System and Market Operation Charges for PWTL has been estimated by the Management at INR 5.2 Mn annually based on the financials reported for H1FY22. During the forecast period, these expenses have been escalated at the rate of 6.50% per annum.
- 10. Audit Expenses Audit Expenses for PWTL has been estimated by the Management at INR 0.3 Mn annually. During the forecast period, these expenses have been escalated at the rate of 10% per annum.
- 11. Other Administrative Expenses and Other Expenses Other Administrative Expenses and Other Expenses for PWTL has been estimated by the Management at INR 1.1 Mn annually. During the forecast period, these expenses shall be escalated at the rate of 10% per annum.
- 12. Breakdown Contingencies The Management has estimated that an amount of INR 0.5 Mn per annum shall be spent with respect to breakdown contingencies for PWTL during the forecast period.
- **13. CSR Expense** As per the provisions of Section 135 of the Companies Act 2013, CSR Expense of 2% of the average profits in the past 3 years for PWTL has been considered.
- 14. Depreciation Effective from 1st April 2020, depreciation is being calculated using Straight Line Method over the life of the project considering a salvage value of 5% as per the Companies Act, 2013. For calculating depreciation as per Income Tax Act for the projected period, depreciation rate as specified in the Income Tax Act and WDV as per Income Tax Return filed by PWTL have been considered. PWTL is expected to incur certain maintenance capital expenditure during the forecast period. The effect of the same has been considered while computing both book and income tax depreciation.
- **15. Tax Rates** PWTL shall pay taxes under the new regime at the rate of 25.17% throughout the forecast period. The effective tax rate throughout the forecast period shall be 21.89%
- **16. Working Capital –** The Management have envisaged the working capital requirement of PWTL for the forecast period. The major operating working capital assumptions are as follows:
 - a. Trade Receivables days 45 days
 - b. Unbilled Revenue days 31 days
- 17. Debt The borrowings as of 30th September 2021 of PWTL is from PGInvIT.
- 18. Capital Expenditure The Management has estimated capital expenditure to be incurred over the forecast period for PWTL. We have relied on the projections provided by the Management.
- Contingent Liabilities The Management represented that, as per the Share Purchase Agreement executed between POWERGRID, PGInvIT, PUTL and Specified SPVs, POWERGRID has

49 P





undertaken to indemnify, defend and hold harmless the Trust and the Investment Manager from and against losses which relate to or arise from inter-alia any pending or threatened claims against the Specified SPVs from the period prior to and including the First Closing Date i.e. 13th May 2021. Since no major new contingent liabilities have arisen since then, the impact of same is not considered for the valuation.

9.4.2. Valuation

- The Enterprise Value of PWTL has been estimated using the DCF method under the Income Approach by taking into account the following considerations:
 - We have considered and relied on the projected financial statements provided by the Investment Manager for estimating the Enterprise and Equity Value.
 - The forecast period in case of PWTL is from 1st October, 2021 to 9th July, 2053, which is based on completion of 35 years from COD.
 - Weighted Average Cost of Capital (WACC): Refer Appendix 1
 - DCF Analysis: Refer Appendix 6

Valuation Summary

Valuation Date	30-Sep-21		
			Amount in INR Mn
Approaches	Method	Enterprise Value	Equity Value
Income Approach	DCF	28,325.7	13,537.1
Number of equity shares			39,33,00,000
Value per equity share (INR)			34.4

		Enterprise	Equity	
Sensiti	vity	Value	Value	
		INR MN		
	6.60%	31,274.8	16,486.2	
Rate	7.10%	29,714.1	14,925.6	
Discount Rate	7.60%	28,325.7	13,537.1	
Disco	8.10%	27,080.9	12,292.3	
	8.60%	25,957.3	11,168.7	









9.4.3. Additional Procedures to be complied with in accordance with InvIT regulations.

Scope of Work

The Schedule V of the SEBI InvIT Regulations prescribes the minimum set of mandatory disclosures to be made in the full valuation report. However, in reference to half yearly valuation as on 30th September, any key changes occurred since the last full valuation or annual valuation need to be disclosed and hence only the key material changes are incorporated in this section.

Limitations

- This Report is based on the information provided by the Management. The exercise has been restricted and kept limited to and based entirely on the information provided to us. We have completely relied on the information provided by the Management and have assumed that the information provided is accurate and complete in all material respects.
- We have assumed the genuineness of all signatures, the authenticity of all documents submitted to us as original, and the conformity of the copies or extracts submitted to us with that of the original documents.
- We have assumed that the documents provided to us by the Management in connection with any
 particular issue are the only documents related to such issue.
- We have analysed the information provided by the Management from the limited perspective of examining issues noted in the scope of work and we do not express any opinion as to the legal or technical implications of the same.

Analysis of Additional Set of Disclosures for Specified SPVs

- A. <u>List of one-time sanctions/approvals which are obtained or pending:</u> The Investment Manager has confirmed that there are no Key Change in one-time sanctions/approvals as reported in the full valuation report dated 26th February 2021.
- B. <u>List of up to date/ overdue periodic clearances:</u>
 The Investment Manager has confirmed that there are no Key Change in the periodic clearances as reported in the full valuation report dated 26th February 2021.
- Statement of assets included:
 For the details of asset of PWTL as of 30th September 2021 are provided in Appendix 11.
- D. Estimates of already carried out as well as proposed major repairs and improvements along with estimated time of completion:

 No major repairs and improvements of the assets have been performed till date. Also, PWTL does not plan to perform any major repairs and improvements during the life of the project. However, PWTL incurs regular annual maintenance charges of Transmission Lines. The projected operation and maintenance charges for the life the project along with the projected

112 R

inflation rate is provided as follows:







				Amoun	t in INR Mn		
			O&M Expense	S		Annual Inflation	
	April- Sep FY 2022	Oct- March FY 2022	FY 2023	FY 2024	FY 2025	Rate (FY23-FY53)	
O&M Expenses	49.4	44.5	92.0	95.3	98.6	3.51%	

Source: Information provided by the Management

The O&M expenses for the second half of FY22 have been computed based on 50.0% of the annual O&M expenses as per the O&M agreement shared by the Management.

E. Revenue pendencies including local authority taxes associated with InvIT asset and compounding charges if any.

The Management has informed that there are no dues including local authority taxes pending to be payable to the Government authorities except as disclosed in the audited financial statements.

- F. On-going material litigations including tax disputes in relation to the assets if any.

 The list of on-going material litigations including tax disputes in relation to PWTL are provided in Appendix 16.
- G. <u>Vulnerability to natural or induced hazards that may not have been covered in town planning building control.</u>

Management has confirmed that there are no such natural or induced hazards which have not been considered in town planning/ building control.

H. Latest Pictures of the project along with date of Inspection

No physical inspection has been carried out for this half yearly valuation. Detailed inspection was carried out, of which the observations were highlighted in the full valuation report dated 26th February 2021.

9.5. POWERGRID Jabalpur Transmission Limited (PJTL)

9.5.1. Company Profile

POWERGRID Jabalpur Transmission Limited (PJTL) was incorporated on 14th August 2014. Vindhyachal Jabalpur Transmission Limited (erstwhile name of PJTL) entered into a transmission service agreement dated 19th November 2014 with LTTCs (the "PJTL TSA") for transmission of electricity for transmission system strengthening associated with Vindhyachal-V on a BOOM basis.









Summary of project details is as follows:

Parameters	Details
Gross Block as on 30th September 2021	INR 15,294.6 Mn.
Total Length	745.01 ckm
TSA Date	19th November 2014
Scheduled COD	26 th June 2018
Project COD	1st January 2019
Expiry Date	35 years from scheduled COD
PGInvIT shareholding	74%
POWERGRID shareholding	26%

Source: Information provided by the Management

- The project was awarded on 10th February 2015, through the TBCB mechanism, for a 35-year period from the Scheduled COD, i.e., 25th June 2018. As of the date, PJTL proposes to enter into a supplementary agreement to extend the Scheduled COD under the PJTL TSA to the date of the actual COD i.e., 1st January 2019. PJTL was granted transmission license by CERC on 15th June 2015.
- Subsequently, PJTL entered into a TSA dated 22nd August 2016 with the CTU, inter-state
 transmission service customers, inter-state transmission service licensees and non-inter-state
 transmission service licensees whose assets have been certified as being used for inter-state
 transmission by the RPCs, and a revenue sharing agreement dated 22nd August 2016 with the
 CTU.
- PJTL operates one transmission line of 745.01 ckm comprising 765 kV double circuit line of from Vindhyachal Pooling Station to Jabalpur Pooling Station.
- As of 30th September 2021, the Gross Block of Property, Plant and Equipment (including Intangibles) was INR 15,294.6 Mn.
- All the elements have been successfully charged and Date of Commercial Operation (DOCO) declared as per details below:

Transmission lines (including any stations/ substations)	Location	Route length/MVA (in ckm)	Specifications	DOCO	Contribution to total transmission charges
Vindhyachal Pooling Station- Jabalpur Pooling Station 765 kV D/C line	Madhya Pradesh	745.01 ckm	765 kV D/C	1 st January 2019	100%

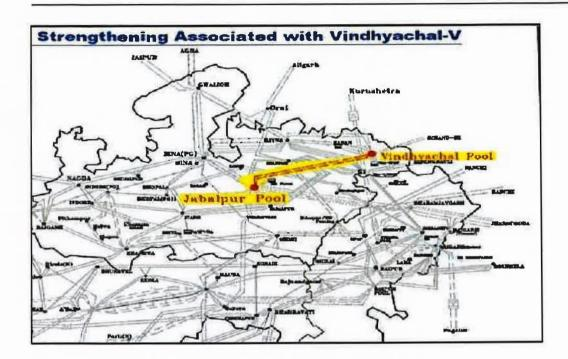
Source: Information provided by the Management

GRID Map of "Transmission System Strengthening associated with Vindhyachal-V".









Historical Operating Efficiency of PJTL:



Source: Information provided by the Management

9.5.2. Projected Financial Statements

The projected financial statements for the forecast period until 31st December 2053, when 35 years from the COD end, have been provided by the Investment Manager for the valuation. Key assumptions considered by the Management in financial projections are as follows:

 Transmission Revenue – Transmission revenue of PJTL is provided in the TSA for the life of the project. It comprises of only non-escalable transmission revenue as follows:





- a. Non-Escalable Transmission Revenue It remains fixed for the entire life of the project. We have corroborated the non-escalable transmission revenue provided by the Management in the financial projections with the TSA of PJTL.
- 2. Incentive As per the TSA, if the availability in a contract year exceeds the target availability of 98%, PJTL shall be entitled to an annual incentive as follows:

Incentive = 0.02 X Annual Transmission Charges X (Actual Annual Availability - Target Availability)

No incentive shall be payable above the availability of 99.75%. Management expects the annual availability for PJTL at or above 99.75% during the forecast period.

- 3. Penalty If the availability in any contract year falls below 95%, PJTL shall be penalised as per the TSA. As represented to us by the Management, the availability in any contract year shall not fall below 95% during the forecast period and thus the penalty has not been considered in the financial projections.
- 4. Operations & Maintenance ("O&M") Expenses O&M expenses for PJTL has been estimated by the Management at INR 29.8 Mn annually. During the forecast period, these expenses have been escalated at the rate of 3.51% per annum as per O&M Agreement and Management estimates. We have relied on the projections provided by the Management.
- 5. Project Management ("PM") Expenses Project Management expenses for PJTL has been estimated by the Management at INR 4.5 Mn annually. During the forecast period, these expenses have been escalated at the rate of 3.51% per annum as per Project Implementation and Management Agreement. We have relied on the projections provided by the Management.
- **6. License fees** Annual License fee has been estimated by the Management for the forecast period at 0.11% of Annual Transmission Charges as provided under the CERC regulations.
- 7. Insurance Expenses Insurance expenses for PJTL has been estimated by the Management (based on the insurance policy obtained from insurer) at INR 43.6 Mn annually. Insurance expenses are expected to remain constant throughout the life of the project.
- **8. Key Managerial Personnel Expenses –** Key Managerial Personnel Expenses for PJTL has been estimated by the Management at INR 5.1 Mn annually. During the forecast period, these expenses have been escalated at the rate of 6.50% per annum.
- System and Market Operation Charges System and Market Operation Charges for PJTL has been estimated by the Management at INR3.8 Mn annually based on the financials reported for H1FY22. During the forecast period, these expenses have been escalated at the rate of 6.50% per annum.

RB.S





- 10. Audit Expenses Audit Expenses for PJTL has been estimated by the Management at INR 0.3 Mn annually. During the forecast period, these expenses have been escalated at the rate of 10% per annum.
- 11. Other Administrative Expenses and Other Expenses Other Administrative Expenses and Other Expenses for PJTL has been estimated by the Management at INR 1.1 Mn annually. During the forecast period, these expenses have been escalated at the rate of 10% per annum.
- 12. Breakdown Contingencies The Management has estimated that an amount of INR 0.5 Mn per annum shall be spent with respect to breakdown contingencies for PJTL during the forecast period.
- **13. CSR Expense** As per the provisions of Section 135 of the Companies Act 2013, CSR Expense of 2% of the average profits in the past 3 years for PJTL has been considered.
- 14. Depreciation Effective from 1st April 2020, depreciation is being calculated using Straight Line Method over the life of the project considering a salvage value of 5% as per the Companies Act, 2013. For calculating depreciation as per Income Tax Act for the projected period, depreciation rate as specified in the Income Tax Act and WDV as per Income Tax Return filed by PJTL have been considered. PJTL is expected to incur certain maintenance capital expenditure during the forecast period. The effect of the same has been considered while computing both book and income tax depreciation.
- 15. Tax Rates PJTL shall pay taxes under the new regime at the rate of 25.17% throughout the forecast period. The effective tax rate throughout the forecast period shall be 22.56%.
- **16. Working Capital** The Management have envisaged the working capital requirement of PJTL for the forecast period. The major operating working capital assumptions are as follows:
 - a. Trade Receivables days 45 days
 - b. Unbilled Revenue days 31 days
- 17. Debt The borrowings as of 30th September 2021 of PWTL is from PGInvIT.
- **18.** Capital Expenditure The Management has estimated capital expenditure to be incurred over the forecast period for PJTL. We have relied on the projections provided by the Management.
- 19. Contingent Liabilities The Management represented that, as per Share Purchase Agreement executed between POWERGRID, PGInvIT, PUTL and specified SPVs, POWERGRID has undertaken to indemnify, defend and hold harmless the Trust and the Investment Manager from and against losses which relate to or arise from inter-alia any pending or threatened claims against the Specified SPVs from the period prior to and including the First Closing Date i.e. 13th May 2021. Since no major Contingent liabilities has arose since then, the impact of same is not considered for the valuation.





20. Contingent Assets – The Management represented that, as per the Share Purchase Agreement executed between POWERGRID, PGInvIT, PUTL and Specified SPVs, POWERGRID has undertaken to indemnify, defend and hold harmless the Trust and the Investment Manager from and against losses which relate to or arise from inter-alia any pending or threatened claims against the Specified SPVs from the period prior to and including the First Closing Date i.e. 13th May 2021. Since no major new contingent liabilities have arisen since then, the impact of same is not considered for the valuation.

9.5.3. Valuation

- The Enterprise Value of PJTL has been estimated using the DCF method under the Income Approach by taking into account the following considerations:
 - We have considered and relied on the projected financial statements provided by the Investment Manager for estimating the Enterprise and Equity Value.
 - The forecast period in case of PJTL is from 1st October, 2021 to 31st December, 2053, which is based on completion of 35 years from COD.
 - Weighted Average Cost of Capital (WACC): Refer Appendix 1
 - DCF Analysis: Refer Appendix 7

Valuation Summary

Valuation Date	30-Sep-2	1	
			Amount in INR Mn.
Approaches	Method	Enterprise Value	Equity Value
Income Approach	DCF	20,614.0	9,480.0
Number of equity shares			22,69,10,000
Value per equity share (INR)			41.8

	,	Enterprise	Equity
Sensit	ivity	Value	Value
		INR M	N
	6.60%	22,865.7	11,731.7
Rate	7.10%	21,671.4	10,537.4
Discount Rate	7.60%	20,614.0	9,480.0
Disc	8.10%	19,670.0	8,536.03
	8.60%	18,821.4	7,687.4







In case of PJTL, POWERGRID has filed a petition with regard to an increased project cost due to the Change in Law claiming incremental transmission charges as per the TSA and relevant CERC regulations. The matter is under arbitration and the decision is pending.

We understand from the Management that the incremental transmission tariff expected to be received by PJTL in future owing to the change in law shall be passed on to the Sponsor (POWERGRID).

As per the petition filed by the Management, the increase in transmission charges claimed is as follows:

Amount in INR Mn.

Particulars	PJTL
Increase in project cost on account of change in law	766.4
% increase in transmission charges	6.38%
	(0.313% x 766.4 Mn)/ 37.6 Mn

Source: Information provided by the Management

Year-wise incremental revenue claimed by the Management as per the petition filed based on the above-mentioned percentage is provided in **Appendix 2**.

Additional Procedures to be complied with in accordance with InvIT regulations.

Scope of Work

The Schedule V of the SEBI InvIT Regulations prescribes the minimum set of mandatory disclosures to be made in the full valuation report. However, in reference to half yearly valuation as on 30th September, any key changes occurred since the last full valuation or annual valuation need to be disclosed and hence only the key material changes are incorporated in this section.

Limitations

- This Report is based on the information provided by the Management. The exercise has been
 restricted and kept limited to and based entirely on the information provided to us. We have
 completely relied on the information provided by the Management and have assumed that the
 information provided is accurate and complete in all material respects.
- We have assumed the genuineness of all signatures, the authenticity of all documents submitted to us as original, and the conformity of the copies or extracts submitted to us with that of the original documents.
- We have assumed that the documents provided to us by the Management in connection with any particular issue are the only documents related to such issue.
- We have analysed the information provided by the Management from the limited perspective
 of examining issues noted in the scope of work and we do not express any opinion as to the
 legal or technical implications of the same.

RIL.

58

RR





Analysis of Additional Set of Disclosures for Specified SPVs

A. <u>List of one-time sanctions/approvals which are obtained or pending:</u>

The Investment Manager has confirmed that there are no Key Change in one-time sanctions/approvals as reported in the full valuation report dated 26th February 2021.

B. <u>List of up to date/ overdue periodic clearances:</u>
The Investment Manager has confirmed that there are no Key Change in the periodic clearances as reported in the full valuation report dated 26th February 2021.

C. <u>Statement of assets included:</u>
 For the details of asset of PJTL as of 30th September 2021 are provided in **Appendix 12.**

D. <u>Estimates of already carried out as well as proposed major repairs and improvements along with estimated time of completion:</u>

No major repairs and improvements of the assets have been performed till date. Also, PJTL does not plan to perform any major repairs and improvements during the life of the project. However, PJTL incurs regular annual maintenance charges of Transmission Lines.

The projected operation and maintenance charges for the life the project along with the projected inflation rate is provided as follows:

Amou	ınt	in	INR	Mn

			O&M Expense	S		Annual Inflation
	April- Sep FY 2022	Oct- March FY 2022	FY 2023	FY 2024	FY 2025	Rate (FY23-FY53)
O&M Expenses	16.5	14.9	30.8	31.9	33.0	3.51%

Source: Information provided by the Management

The O&M expenses for the second half of FY22 have been computed based on 50.0% of the annual O&M expenses as per the O&M agreement shared by the Management.

E. <u>Revenue pendencies including local authority taxes associated with InvIT asset and compounding charges if any.</u>

The Management has informed that there are no dues including local authority taxes pending to be payable to the Government authorities except as disclosed in the audited financial statements and information provided as per point F below.

- F. On-going material litigations including tax disputes in relation to the assets if any.

 The list of on-going material litigations including tax disputes in relation to PJTL are provided in Appendix 17.
- G. <u>Vulnerability to natural or induced hazards that may not have been covered in town planning building control.</u>

Management has confirmed that there are no such natural or induced hazards which have not been considered in town planning/ building control.

59 PM

RB.





H. <u>Latest Pictures of the project along with date of Inspection</u> No Physical inspection has been carried out for this half yearly valuation. Detailed inspection was carried out, of which the observations has been highlighted in the full valuation report dated 26th February 2021.







10. Valuation Conclusion

We have carried out the Enterprise and Equity Valuation of the Specified SPVs as of 30th September 2021 considering *inter-alia* historical performance of the Specified SPVs, Business plan/ Projected financial statements of the Specified SPVs and other information provided by/ on behalf of the Investment Manager, industry analysis and other relevant factors.

In performing the valuation analysis, we have adopted the Discounted Cash Flow Method under the Income Approach.

The Valuation summary of the Specified SPVs as of 30th September 2021 is as follows:

SPV	WACC	Enterprise Value (INR Mn)	Equity Value (INR Mn)	No. of equity shares	Value per equity share (INR)
POWERGRID Vizag Transmission Limited	7.8%	22,331.4	14,943.4	20,97,30,000	71.3
POWERGRID Kala Amb Transmission Limited	7.5%	4,405.1	2,617.5	6,10,00,000	42.9
POWERGRID Parli Transmission Limited	7.6%	25,071.1	12,944.8	32,21,00,000	40.2
POWERGRID Warora Transmission Limited	7.6%	28,325.7	13,537.1	39,33,00,000	34.4
POWERGRID Jabalpur Transmission Limited	7.6%	20,614.0	9,480.0	22,69,10,000	41.8

The outbreak of the Novel Coronavirus ("COVID-19"), declared by the World Health Organization as a "Global Pandemic" on 11th March 2020 and second wave of the same in April 2021, has adversely affected the Global and Indian economy. Travel restrictions implemented by many countries has affected the economic activities. Governments have announced various measures to combat COVID 19 pandemic and to support the economic and business activities. Though economic recovery is being witnessed in India coupled with the Government's vaccination efforts and fall in covid cases, the possibility of the third wave is not ruled out. There are still significantly higher uncertainties in the near to medium term. Considering the unprecedented set of circumstances, Value analysis is reported on the basis of 'material valuation uncertainty' and accordingly less certainty and a higher degree of caution should be attached to the Value Analysis than would normally be the case. It may be noted that the estimated value may change significantly and unexpectedly over a relatively short period of time based on the evolving conditions/ uncertainties on account of COVID 19 pandemic.





We understand from the Management that future cash outflow, if any, on account of contingent liabilities shall be borne by POWERGRID. Hence, the impact of the contingent liabilities has not been considered in the estimation of the Enterprise Value and Equity Value. However, for disclosure purposes, the contingent liabilities of the Specified SPVs are as follows:

a. PVTL

i. Disputed Entry Tax Matters amounting to INR 96.28 Mn.

b. PPTL

- i. Land Compensation Dispute INR 0.01 Mn
- ii. Claims towards buildings permission fees, penalty on diversion of agriculture land to non-agriculture use, Nala tax, water royalty etc. INR 2.58 Mn
- iii. Other Contingent liability related to arbitration/RoW cases INR 88.61 Mn.

c. PWTL

- i. Building permission fees, penalty on diversion of agriculture land to non-agriculture use, Nala tax, water royalty etc INR 3.31 Mn
- ii. Other Contingent Liabilities related to arbitration cases INR 0.9 Mn.

d. PJTL

i. Liquidated damages - INR 60.86 Mn

Further, we understand from the Management that:

- the contingent assets pertaining to the incremental revenue expected to be received in case of PJTL due to the change in law shall be passed on to POWERGRID.
- This inflow of revenue shall either not be taxable in the hands of PJTL or shall be passed on net of taxes to POWERGRID.

Hence, the impact of the same is not considered for the valuation.







Appendices

pm.





Appendix 1 - WACC

Particulars	PVTL	PKATL	PPTL	PWTL	PJTL	Remarks
Debt-to-equity Industry	1.42	1.42	1.42	1.42	1.42	POWERGRID's 5-year average debt to equity ratio computed based on estimated market weights
Unlevered Beta – Industry	0.21	0.21	0.21	0.21	0.21	Beta is a measure of the risk of the shares of a company. ß is the covariance between the return on sample stock and the return on the market. In order to determine the appropriate beta factor for a company consideration must be given either to the market beta of such company or betas of comparable quoted companies Since only one listed comparable company is available i.e. POWERGRID, unlevered beta has been estimated based on the 5-year monthly beta of POWERGRID
Relevered Beta	0.51	0.51	0.51	0.51	0.51	
Cost of Equity (Ke)						
Risk Free Rate (Rfr)	6.63%	6.63%	6.63%	6.63%	6.63%	Based on 10-year Zero coupon yield curve for Gol securities as at 30 th September 2021
Equity Market Risk Premium	7.00%	7.00%	7.00%	7.00%	7.00%	Equity Market equity risk premium is estimated considering inter-alia historical equity market returns over a risk-free rate and forward-looking equity market risk premium estimates. Data sources reviewed generated a range of equity risk premium indications. However, a 7% equity market risk premium was considered reasonable representative of the equity risk premium for India.
Levered Beta	0.51	0.51	0.51	0.51	0.51	Considering inter-alia 5-year monthly beta of POWERGRID and average debt equity ratio (Market weights)
Additional Risk Premium	0.50%	0.50%	0.50%	0.50%	0.50%	Considering inter-alia additional market and earnings volatility on account of COVID-19
Cost of Equity (Ke)	10.70%	10.70%	10.70%	10.70%	10.70%	





Particulars	PVTL	PKATL	PPTL	PWTL	PJTL	Remarks
Cost of Debt (Kd)						
Pre-Tax Cost of Debt (Kd)	7.00%	7.00%	7.00%	7.00%	7.00%	Management expects that considering inter-alia the operating nature of the Specified SPVs, long term TSA and discussions with the prospective lenders, InvIT/ SPVs will be able to borrow at a weighted average interest rate of ~7% per annum
Effective tax rate	18.10%	24.88%	22.87%	21.89%	22.56%	Estimated considering inter-alia tax holiday period and brought forward losses, if any
Post-Tax Cost of Debt (Kd)	5.73%	5.26%	5.40%	5.47%	5.42%	
WACC	7.79%	7.51%	7.59%	7.63%	7.60%	
Rounded off WACC	7.80%	7.50%	7.60%	7.60%	7.60%	







Appendix 2 - Incremental Cash Flows

Year-wise incremental revenue claimed by the Management as per the petitions filed based on the above-mentioned percentage increase is as follows:

Amount in INR Mn

Financial		PJTL						
Year	Base Revenue	Incremental Revenue	Total Revenue					
FY2019	600.9	38.3	639.2					
FY2020	2,436.8	155.5	2,592.3					
FY2021	2,436.8	155.5	2,592.3					
FY2022	2,436.8	155.5	2,592.3					
FY2023	2,436.8	155.5	2,592.3					
FY2024	2,436.8	155.5	2,592.3					
FY2025	2,436.8	155.5	2,592.3					
FY2026	2,436.8	155.5	2,592.3					
FY2027	2,436.8	155.5	2,592.3					
FY2028	1,711.9	109.2	1,821.1					
FY2029	1,711.9	109.2	1,821.1					
FY2030	1,711.9	109.2	1,821.1					
FY2031	1,711.9	109.2	1,821.1					
FY2032	1,711.9	109.2	1,821.1					
FY2033	1,711.9	109.2	1,821.1					
FY2034	1,711.9	109.2	1,821.1					
FY2035	1,711.9	109.2	1,821.1					
FY2036	1,711.9	109.2	1,821.1					
FY2037	1,711.9	109.2	1,821.1					
FY2038	1,711.9	109.2	1,821.1					
FY2039	1,711.9	109.2	1,821.1					
FY2040	1,711.9	109.2	1,821.1					
FY2041	1,711.9	109.2	1,821.1					
FY2042	1,711.9	109.2	1,821.1					
FY2043	1,711.9	109.2	1,821.1					
FY2044	1,711.9	109.2	1,821.1					
FY2045	1,711.9	109.2	1,821.1					
FY2046	1,711.9	109.2	1,821.1					
FY2047	1,711.9	109.2	1,821.1					
FY2048	1,711.9	109.2	1,821.1					
FY2049	1,711.9	109.2	1,821.1					
FY2050	1,711.9	109.2	1,821.1					
FY2051	1,711.9	109.2	1,821.1					
FY2052	1,711.9	109.2	1,821.1					
FY2053	1,711.9	109.2	1,821.1					
FY2054	1,289.8	82.3	1,372.0					







Appendix 3 - PVTL: Discounted Cash Flow Method

Discounted Cash Flow Analysis

Amount in INR Mn

Particulars	FY2022	FY2023	FY2024	FY2025	FY2026	FY2027	EV2020	EV2020
							FY2028	FY2029
Period in Months	6	12	12	12	12	12	12	12
Revenues	1,480.4	2,426.5	2,202.2	2,200.9	2,199.7	2,198.4	2,197.1	2,195.4
EBIT	1,237.4	1,975.3	1,752.9	1,756.9	1,756.5	1,752.2	1,746.7	1,741.1
Less Tax	(219.0)	(345.1)	(306.3)	(307.0)	(306.9)	(306.1)	(305.2)	(304.2)
EBIT after Tax	1,018.4	1,630.2	1,446.6	1,449.9	1,449.6	1,446.1	1,441.5	1,436.9
Add: Depreciation	156.3	312.7	312.7	312.7	312.7	313.0	313.4	313.4
Less: Capital Expenditure	(1.8)	1.50		0.00	0. + 0	(20.4)	-	-
Add/Less: Changes in								
Working Capital	27.8	107.0	43.3	(3.3)	(3.4)	(3.5)	(3.6)	(3.6)
Free Cash flows	1,200.7	2,049.8	1,802.6	1,759.3	1,758.9	1,735.2	1,751.3	1,746.7
Time to Midpoint	0.25	1.00	2.00	3.00	4.00	5.00	6.00	7.00
Discount Rate	0.98	0.93	0.86	0.80	0.74	0.69	0.64	0.59
Discounted Cash Flow	1,178.4	1,901.7	1,551.1	1,404.3	1,302.3	1,191.8	1,115.7	1,032.1

Amount in INR Mn

Discounted Cash Flow	954.8	883.1	816.7	755.0	697.8	644.7	595.5	549.7
Discount Rate	0.55	0.51	0.47	0.44	0.41	0.38	0.35	0.32
Time to Midpoint	8.00	9.00	10.01	11.01	12.01	13.01	14.01	15.01
Free Cash flows	1,741.8	1,736.7	1,731.5	1,725.8	1,719.5	1,712.6	1,705.2	1,697.3
Add/Less: Changes in Working Capital	(3.8)	(3.8)	(4.0)	(4.0)	(4.1)	(4.2)	(4.4)	(4.4)
Less: Capital Expenditure	-	H H	-	41	20	•	**	
Add: Depreciation	313.4	313.4	313.4	313.4	313.4	313.4	313.4	313.4
EBIT after Tax	1,432.1	1,427.2	1,422.1	1,416.3	1,410.2	1,403.4	1,396.2	1,388.2
Less Tax	(303.2)	(302.1)	(301.1)	(299.9)	(298.5)	(297.1)	(295.6)	(293.9)
EBIT	1,735.3	1,729.3	1,723.1	1,716.2	1,708.7	1,700.5	1,691.8	1,682.1
Revenues	2,193.7	2,191.9	2,190.1	2,187.7	2,185.4	2,182.9	2,180.4	2,177.3
Period in Months	12	12	12	12	12	12	12	12
Particulars	FY2030	FY2031	FY2032	FY2033	FY2034	FY2035	FY2036	FY2037

						,,,,,	a	••••
Particulars	FY2038	FY2039	FY2040	FY2041	FY2042	FY2043	FY2044	FY2045
Period in Months	12	12	12	12	12	12	12	12
Revenues	2,174.1	2,170.7	2,167.3	2,163.0	2,158.8	2,154.2	2,149.6	2,143.9
EBIT	1,672.1	1,661.5	1,650.5	1,638.4	1,626.0	1,612.8	1,599.4	1,584.9
Less Tax	(292.1)	(290.3)	(288.4)	(286.3)	(284.1)	(281.8)	(484.2)	(481.5)
EBIT after Tax	1,379.9	1,371.2	1,362.1	1,352.2	1,341.9	1,331.0	1,115.2	1,103.3
Add: Depreciation	313.4	313.4	313.4	313.4	313.4	313.4	313.4	313.4
Less: Capital Expenditure	=	(*)	*		*		-	
Add/Less: Changes in								
Working Capital	(4.5)	(4.6)	(4.8)	(4.8)	(5.0)	(5.1)	(5.3)	(5.2)
Free Cash flows	1,688.8	1,679.9	1,670.7	1,660.8	1,650.4	1,639.4	1,423.3	1,411.5
Time to Midpoint	16.01	17.01	18.01	19.01	20.01	21.01	22.01	23.02
Discount Rate	0.30	0.28	0.26	0.24	0.22	0.21	0.19	0.18
Discounted Cash Flow	507.4	468.2	431.9	398.3	367.1	338.3	272.4	250.6







Particulars	FY2046	FY2047	FY2048	FY2049	FY2050	FY2051	FY2052	TY
Period in Months	12	12	12	12	12	12	10	12
Revenues	2,138.2	2,132.1	2,125.9	2,118.5	2,110.9	2,102.8	1,756.1	2,094.7
EBIT	1,570.3	1,554.9	1,539.0	1,521.3	1,502.8	1,483.2	1,221.2	1,456.7
Less Tax	(478.6)	(475.3)	(471.8)	(467.7)	(463.3)	(458.6)	(380.4)	(366.6)
EBIT after Tax	1,091.7	1,079.6	1,067.3	1,053.6	1,039.5	1,024.5	840.8	1,090.0
Add: Depreciation	313.4	313.4	313.4	313.4	313.4	313.4	262.7	313.4
Less: Capital Expenditure	-		15	-	20	-	Ħ	(313.4)
Add/Less: Changes in Working Capital	(5.4)	(5.5)	(5.7)	(5.6)	(5.8)	(5.9)	(6.2)	
Free Cash flows	1,399.7	1,387.5	1,375.0	1,361.4	1,347.1	1,332.0	1,097.4	1,090.0
Time to Midpoint	24.02	25.02	26.02	27.02	28.02	29.02	29.94	29.94
Discount Rate	0.16	0.15	0.14	0.13	0.12	0.11	0.11	0.11
Discounted Cash Flow	230.5	212.0	194.8	178.9	164.2	150.7	115.8	115.1

Particulars	Amount in INR Mn
Present Value of Explicit Period	20,856.2
Present Value of Terminal Value	1,475.2
Business Enterprise Value (EV)	22,331.4
Add: Cash & Bank Balance	451.9
Less: Debt	(7,839.9)
Equity Value	14,943.4







Appendix 4 - PKATL: Discounted Cash Flow Method

Discounted Cash Flow Analysis

Amount in INR Mn.

Discounted Cash Flow	98.5	487.7	389.1	381.4	316.0	247.7	225.5	206.1
Discount Rate	0.98	0.93	0.87	0.80	0.75	0.70	0.65	0.60
Time to Midpoint	0.25	1.00	2.00	3.00	4.00	5.00	6.00	7.00
Free Cash flows	100.3	524.2	449.6	473.8	422.1	355.6	348.2	342.1
Add/Less: Changes in Working Capital	42.5	4.1	4.0	4.2	17.1	12.1	Ø.	
Less: Capital Expenditure	(228.3)	-	(52.3)	(5.2)	3.41	(11.0)	72	•
Add: Depreciation	45.2	90.3	92.0	92.4	92.7	93.1	93.1	93.1
EBIT after Tax	240.9	429.7	406.0	382.4	312.3	261.4	255.0	249.0
Less Tax	(43.7)	(101.8)	(103.4)	(104.4)	(89.3)	(79.0)	(82.7)	(85.7)
EBIT	284.6	531.5	509.4	486.8	401.6	340.4	337.7	334.7
Revenues	376.9	710.6	691.6	671.3	589.3	531.2	531.2	531.2
Period in Months	6	12	12	12	12	12	12	12
Particulars	FY2022	FY2023	FY2024	FY2025	FY2026	FY2027	FY2028	FY2029

Amount in INR Mn.

Particulars	FY2030	FY2031	FY2032	FY2033	FY2034	FY2035	FY2036	FY2037
Period in Months	12	12	12	12	12	12	12	12
Revenues	531.2	531.2	531.2	531.2	531.2	531.2	531.2	531.2
EBIT	331.0	326.8	322.3	317.7	312.9	307.9	302.6	297.1
Less Tax	(88.1)	(90.0)	(91.2)	(92.1)	(92.8)	(93.1)	(93.1)	(92.8)
EBIT after Tax	242.9	236.8	231.1	225.6	220.1	214.8	209.5	204.2
Add: Depreciation	93.1	93.1	93.1	93.1	93.1	93.1	93.1	93.1
Less: Capital Expenditure	-	-	(5.2)			(3)		
Add/Less: Changes in Working Capital		4			-	(*)	-	
Free Cash flows	336.0	329.9	319.1	318.7	313.3	307.9	302.6	297.4
Time to Midpoint	8.00	9.00	10.01	11.01	12.01	13.01	14.01	15.01
Discount Rate	0.56	0.52	0.49	0.45	0.42	0.39	0.36	0.34
Discounted Cash Flow	188.3	172.0	154.7	143.8	131.5	120.2	109.9	100.4

							Amount	
Particulars	FY2038	FY2039	FY2040	FY2041	FY2042	FY2043	FY2044	FY2045
Period in Months	12	12	12	12	12	12	12	12
Revenues	531.2	531.2	531.2	531.2	531.2	531.2	531.2	531.2
EBIT	291.3	285.2	278.8	272.2	265.1	257.8	250.0	241.8
Less Tax	(92.4)	(91.5)	(90.6)	(89.5)	(88.3)	(86.9)	(85.4)	(83.7)
EBIT after Tax	198.9	193.7	188.2	182.6	176.8	170.8	164.6	158.2
Add: Depreciation	93.1	93.1	93.1	93.1	93.1	93.1	93.1	93.1
Less: Capital Expenditure		(5.2)			-			~
Add/Less: Changes in Working Capital		(*)	2			2		
Free Cash flows	292.0	281.6	281.4	275.7	269.9	263.9	257.7	251.3
Time to Midpoint	16.01	17.01	18.01	19.01	20.01	21.01	22.01	23.02
Discount Rate	0.31	0.29	0.27	0.25	0.24	0.22	0.20	0.19
Discounted Cash Flow	91.8	82.3	76.5	69.7	63.5	57.7	52.5	47,6







Amount in INR Mn.

Particulars	FY2046	FY2047	FY2048	FY2049	FY2050	FY2051	FY2052	FY2053	TY
Period in Months	12	12	12	12	12	12	12	3	12
Revenues	531.2	531.2	531.2	531.2	531.2	531.2	531.2	148.5	531.2
EBIT	233.3	224.3	214.9	205.0	194.6	183.5	171.7	44.2	148.5
Less Tax	(81.6)	(79.6)	(77.4)	(75.1)	(72.6)	(69.9)	(67.0)	(17.9)	(37.4)
EBIT after Tax	151.6	144.7	137.5	129.9	122.0	113.6	104.7	26.3	111.1
Add: Depreciation	93.1	93.1	93.1	93.1	93.0	93.0	93.0	23.3	93.0
Less: Capital Expenditure	(5.2)	ш					3		(93.0)
Add/Less: Changes in Working Capital	ě		Ti.	_			-		
Free Cash flows	239.5	237.8	230.6	223.0	215.0	206.6	197.7	49.6	111.1
Time to Midpoint	24.02	25.02	26.02	27.02	28.02	29.02	30.02	30.66	30.66
Discount Rate	0.18	0.16	0.15	0.14	0.13	0.12	0.11	0.11	0.11
Discounted Cash Flow	42.2	39.0	35.1	31.6	28.3	25.3	22.6	5.4	12.1

Particulars	
Present Value of Explicit Period	4,243.8
Present Value of Terminal Value	161.3
Business Enterprise Value (EV)	4,405.1
Add: Cash & Bank Balance	72.4
Less: Debt	(1,860.0)
Equity Value	2,617.5







Appendix 5 - PPTL: Discounted Cash Flow Method **Discounted Cash Flow Analysis**

Amount in INR Mn.

							101111	
Particulars	FY2022	FY2023	FY2024	FY2025	FY2026	FY2027	FY2028	FY2029
Period in Months	6	12	12	12	12	12	12	12
Revenues	1599.1	3284.9	3284.9	3284.9	3284.9	3284.9	2307.6	2307.6
EBIT	1246.9	2599.4	2594.4	2594.5	2586.4	2577.9	1593.5	1591.8
Less Tax	-	(285.7)	(507.1)	(547.6)	(581.3)	(609.5)	(387.4)	(407.0)
EBIT after Tax	1246.9	2313.7	2087.3	2047.0	2005.1	1968.4	1206.1	1184.8
Add: Depreciation	237.1	474.7	475.7	476.1	476.5	476.8	476.8	476.8
Less: Capital Expenditure	(15.1)	(34.3)	(30.1)		(5.2)	15		:±
Add/Less: Changes in								
Working Capital	66.8	(1.4)	(1.5)	(1.5)	(1.6)	(1.6)	201.8	(1.7)
Free Cash flows	1535.7	2752.6	2531.4	2521.6	2474.8	2443.6	1884.8	1659.9
Time to Midpoint	0.25	1.00	2.00	3.00	4.00	5.00	6.00	7.00
Discount Rate	0.98	0.93	0.86	0.80	0.75	0.69	0.64	0.60
Discounted Cash Flow	1,507.9	2,558.5	2,186.4	2,023.9	1,846.0	1,694.0	1,214.2	993.7

Amount in INR Mn.

Particulars	FY2030	FY2031	FY2032	FY2033	FY2034	FY2035	FY2036	FY2037
Period in Months	12	12	12	12	12	12	12	12
Revenues	2307.6	2307.6	2307.6	2307.6	2307.6	2307.6	2307.6	2307.6
EBIT	1589.9	1588.0	1579.4	1570.7	1561.7	1552.4	1542.8	1532.8
Less Tax	(423.3)	(436.8)	(447.9)	(456.9)	(464.2)	(470.0)	(474.6)	(478.1)
EBIT after Tax	1166.6	1151.2	1131.5	1113.8	1097.5	1082.4	1068.2	1054.7
Add: Depreciation	476.8	476.8	476.8	476.8	476.8	476.8	476.8	476.8
Less: Capital Expenditure		:•:	-	(5.2)		347		25
Add/Less: Changes in Working								
Capital	(1.8)	(1.8)	(1.9)	(1.9)	(2.0)	(2.1)	(2.1)	(2.2)
Free Cash flows	1641.6	1626.2	1606.4	1583.5	1572.4	1557.2	1542.9	1529.4
Time to Midpoint	8.00	9.00	10.01	11.01	12.01	13.01	14.01	15.01
Discount Rate	0.56	0.52	0.48	0.45	0.41	0.39	0.36	0.33
Discounted Cash Flow	913.4	840.9	771.9	707.1	652.5	600.6	553.0	509.4

Amount in INR Mn.

Particulars	FY2038	FY2039	FY2040	FY2041	FY2042	FY2043	FY2044	FY2045
Period in Months	12	12	12	12	12	12	12	12
Revenues	2307.6	2307.6	2307.6	2307.6	2307.6	2307.6	2307.6	2307.6
EBIT	1522.5	1511.7	1500.5	1488.8	1476.6	1463.9	1450.7	1436.9
Less Tax	(480.6)	(482.3)	(483.0)	(483.3)	(483.0)	(482.2)	(480.9)	(479.3)
EBIT after Tax	1041.9	1029.4	1017.4	1005.5	993.6	981.7	969.8	957.7
Add: Depreciation	476.8	476.8	476.8	476.8	476.8	476.8	476.8	476.8
Less: Capital Expenditure		120	(5.2)		121	151		
Add/Less: Changes in Working								
Capital	(2.2)	(2.3)	(2.4)	(2.5)	(2.5)	(2.6)	(2.7)	(2.8)
Free Cash flows	1516.5	1504.0	1486.7	1479.9	1467.9	1456.0	1443.9	1431.7
Time to Midpoint	16.01	17.01	18.01	19.01	20.01	21.01	22.01	23.02
Discount Rate	0.31	0.29	0.27	0.25	0.23	0.21	0.20	0.19
Discounted Cash Flow	469.4	432.6	397.4	367.6	338.9	312.4	287.9	265.3



1121, Building No. 11, 2nd Floor, Solitaire Corp. Park, Chakala, Andheri Kurla Rd, Andheri(E), Mumbai – 400093









Amount in INR Mn.

								,	C III MALE IAN	
Particulars	FY2046	FY2047	FY2048	FY2049	FY2050	FY2051	FY2052	FY2053	FY2054	TY
Period in	12	12	12	12	12	12	12	12	2	12
Months										
Revenues	2307.6	2307.6	2307.6	2307.6	2307.6	2307.6	2307.6	2307.6	404.6	2307.6
ЕВІТ	1422.5	1407.4	1391.7	1375.6	1358.9	1341.5	1323.3	1304.2	201.2	1149.0
Less Tax	(477.2)	(474.6)	(471.7)	(468.6)	(465.2)	(461.4)	(457.3)	(453.0)	(78.6)	(289.2)
EBIT after Tax	945.3	932.9	920.0	907.0	893.7	880.1	866.0	851.2	122.7	859.8
Add: Depreciation	476.8	476.8	476.8	476.8	476.8	476.8	476.8	476.8	83.8	476.8
Less: Capital Expenditure	2	(5.2)	120	2		-	-		Ē.	(476.8)
Add/Less: Changes in Working Capital	(2.8)	(2.9)	(3.0)	(3.1)	(3.2)	(3.3)	(3.4)	(3.5)	(3.6)	
Free Cash flows	1419.3	1401.6	1393.8	1380.7	1367.3	1353.6	1339.4	1324.5	202.9	859.8
Time to Midpoint	24.02	25.02	26.02	27.02	28.02	29.02	30.02	31.02	31.61	31.61
Discount Rate	0.17	0.16	0.15	0.14	0.13	0.12	0.11	0.10	0.10	0.10
Discounted Cash Flow	244.4	224.3	207.3	190.8	175.6	161.6	148.6	136.5	20.0	84.9

Particulars	With TV
Present Value of Explicit Period	23,954.1
Present Value of Terminal Value	1,117.0
Business Enterprise Value (EV)	25,071.1
Add: Cash & Bank Balance	878.7
Less: Debt	(13,005.0)
Equity Value	12,944.8







Appendix 6 - PWTL: Discounted Cash Flow Method

Discounted Cash Flow Analysis

Amount in INR Mn.

Particulars	FY2022	FY2023	FY2024	FY2025	FY2026	FY2027	FY2028	FY2029	FY2030
Period in Months	6	12	12	12	12	12	12	12	12
Revenues	1,759.3	3,643.9	3,643.9	3,643.9	3,643.9	3,643.9	2,559.9	2,559.9	2,559.9
EBIT	1,349.2	2,839.7	2,835.8	2,837.9	2,829.5	2,820.2	1,728.2	1,726.3	1,724.0
Less Tax		(S)	(537.7)	(595.4)	(635.7)	(668.7)	(423.9)	(447.0)	(466.1)
EBIT after Tax	1,349.2	2,839.7	2,298.1	2,242.5	2,193.8	2,151.5	1,304.3	1,279.3	1,257.9
Add: Depreciation	285.5	573.5	573.6	573.7	574.0	574.7	575.0	575.0	575.0
Less: Capital Expenditure	(141.4)	(3.0)	(3.9)		(5.2)	(17.3)			-
Add/Less: Changes in									
Working Capital	219.9	(1.8)	(1.8)	(1.9)	(1.9)	(2.0)	223.7	(2.1)	(2.2)
Free Cash flows	1,713.2	3,408.4	2,866.0	2,814.3	2,760.7	2,706.9	2,103.0	1,852.1	1,830.7
Time to Midpoint	0.25	1.00	2.00	3.00	4.00	5.00	6.00	7.00	8.00
Discount Rate	0.98	0.93	0.86	0.80	0.75	0.69	0.64	0.60	0.56
Discounted Cash Flow	1,682.2	3,168.0	2,475.4	2,258.8	2,059.3	1,876.6	1,354.8	1,108.8	1,018.5

Amount in INR Mn.

Particulars	FY2031	FY2032	FY2033	FY2034	FY2035	FY2036	FY2037	FY2038	FY2039
Period in Months	12	12	12	12	12	12	12	12	12
Revenues	2,559.9	2,559.9	2,559.9	2,559.9	2,559.9	2,559.9	2,559.9	2,559.9	2,559.9
EBIT	1,721.6	1,711.8	1,702.1	1,692.2	1,682.1	1,671.6	1,660.7	1,649.4	1,637.7
Less Tax	(481.9)	(494.9)	(505.4)	(514.0)	(520.9)	(526.3)	(530.4)	(533.4)	(535.5)
EBIT after Tax	1,239.6	1,216.9	1,196.7	1,178.2	1,161.2	1,145.3	1,130.3	1,116.0	1,102.2
Add: Depreciation	575.0	575.0	575.0	575.0	575.0	575.0	575.0	575.0	575.0
Less: Capital Expenditure) *)	(5.2)			:#:	(%)	14	(4)
Add/Less: Changes in									
Working Capital	(2.3)	(2.3)	(2.4)	(2.5)	(2.5)	(2.6)	(2.7)	(2.8)	(2.9)
Free Cash flows	1,812.4	1,789.6	1,764.1	1,750.8	1,733.7	1,717.7	1,702.6	1,688.2	1,674.3
Time to Midpoint	9.00	10.01	11.01	12.01	13.01	14.01	15.01	16.01	17.01
Discount Rate	0.52	0.48	0.45	0.41	0.39	0.36	0.33	0.31	0.29
Discounted Cash Flow	937.2	859.9	787.7	726.5	668.6	615.6	567.1	522.5	481.6

							A111	Ount in na	r iviti-
Particulars	FY2040	FY2041	FY2042	FY2043	FY2044	FY2045	FY2046	FY2047	FY2048
Period in Months	12	12	12	12	12	12	12	12	12
Revenues	2,559.9	2,559.9	2,559.9	2,559.9	2,559.9	2,559.9	2,559.9	2,559.9	2,559.9
EBIT	1,625.5	1,612.8	1,599.5	1,585.7	1,571.4	1,556.3	1,540.6	1,524.2	1,507.1
Less Tax	(536.6)	(537.0)	(536.9)	(536.2)	(534.9)	(533.2)	(531.0)	(528.2)	(525.2)
EBIT after Tax	1,088.9	1,075.7	1,062.7	1,049.6	1,036.5	1,023.2	1,009.6	996.0	981.8
Add: Depreciation	575.0	575.0	575.0	575.0	575.0	575.0	575.0	575.0	575.0
Less: Capital Expenditure	(5.2)	-		2		1/2	14	(5.2)	-
Add/Less: Changes in									
Working Capital	(2.9)	(3.0)	(3.1)	(3.2)	(3.3)	(3.4)	(3.5)	(3.6)	(3.7)
Free Cash flows	1,655.8	1,647.7	1,634.5	1,621.4	1,608.1	1,594.7	1,581.1	1,562.1	1,553.1
Time to Midpoint	18.01	19.01	20.01	21.01	22.01	23.02	24.02	25.02	26.02
Discount Rate	0.27	0.25	0.23	0.21	0.20	0.19	0.17	0.16	0.15
Discounted Cash Flow	442.6	409.3	377.4	347.9	320.6	295.5	272.3	250.0	231.0







Particulars	FY2049	FY2050	FY2051	FY2052	FY2053	FY2054	TY
Period in Months	12	12	12	12	12	30	
Revenues	2,559.9	2,559.9	2,559.9	2,559.9	2,559.9	701.3	2,559.9
EBIT	1,489.4	1,471.2	1,452.4	1,432.8	1,412.0	358.1	1,307.5
Less Tax	(521.9)	(518.2)	(514.2)	(509.8)	(505.1)	(137.0)	(329.1)
EBIT after Tax	967.5	952.9	938.2	923.0	906.9	221.1	978.5
Add: Depreciation	575.0	575.0	575.0	574.8	574.8	157.6	574.8
Less: Capital Expenditure	5.	(:•:	*	¥.		(574.8)
Add/Less: Changes in Working Capital	(3.8)	(3.9)	(4.1)	(4.2)	(4.3)	(4.4)	
Free Cash flows	1,538.6	1,524.0	1,509.1	1,493.6	1,477.4	374.3	978.5
Time to Midpoint	27.02	28.02	29.02	30.02	31.02	31.66	31.66
Discount Rate	0.14	0.13	0.12	0.11	0.10	0.10	0.10
Discounted Cash Flow	212.6	195.7	180.1	165.7	152.3	36.8	96.3

Particulars	Amount in INR Mn
Present Value of Explicit Period	27,059.1
Present Value of Terminal Value	1,266.6
Business Enterprise Value (EV)	28,325.7
Add: Cash & Bank Balance	611.4
Less: Debt	(15,400.0)
Equity Value	13,537.1







Appendix 7 - PJTL: Discounted Cash Flow Method **Discounted Cash Flow Analysis**

Amount in INR Min

Particulars	FY2022	FY2023	FY2024	FY2025	FY2026	FY2027	FY2028	FY2029
Period in Months	6	12	12	12	12	12	12	12
Revenues	1262.7	2522.1	2522.1	2522.1	2522.1	2522.1	1771.8	1771.8
EBIT	1004.2	2014.4	2010.6	2012.9	2009.6	2005.7	1252.1	1253.0
Less Tax		(26.2)	(336.0)	(377.8)	(413.0)	(442.6)	(278.8)	(299.7)
EBIT after Tax	1004.2	1988.1	1674.6	1635.1	1596.6	1563.1	973.3	953.3
Add: Depreciation	200.7	402.0	402.2	402.2	402.2	402.2	402.2	402.2
Less: Capital Expenditure	(28.9)	(15.7)	¥	¥5	(4)	X ≥	₽ 2	725
Add/Less: Changes in Working Capital	(42.9)	(3.0)	(3.1)	(3.2)	(3.3)	(3.4)	152.7	(3.6)
Free Cash flows	1133.1	2371.4	2073.8	2034.2	1995.5	1961.9	1528.3	1351.9
Time to Midpoint	0.25	1.00	2.00	3.00	4.00	5.00	6.00	7.00
Discount Rate	0.98	0.93	0.86	0.80	0.75	0.69	0.64	0.60
Discounted Cash Flow	1,112.6	2,204.2	1,791.2	1,632.7	1,488.6	1,360.1	984.6	809.3

Amount in INR Mn

Particulars	FY2030	FY2031	FY2032	FY2033	FY2034	FY2035	FY2036	FY2037
Period in Months	12	12	12	12	12	12	12	12
Revenues	1771.8	1771.8	1771.8	1771.8	1771.8	1771.8	1771.8	1771.8
EBIT	1253.6	1254.3	1249.9	1245.5	1240.8	1236.0	1230.9	1225.8
Less Tax	(317.2)	(331.9)	(344.2)	(354.4)	(362.9)	(370.0)	(375.8)	(380.5)
EBIT after Tax	936.4	922.4	905.7	891.0	877.9	866.0	855.1	845.3
Add: Depreciation	402.2	402.2	402.2	402.2	402.2	402.2	402.2	402.2
Less: Capital Expenditure		2	¥	-	12		2	74
Add/Less: Changes in Working Capital	(3.7)	(3.8)	(3.9)	(4.1)	(4.2)	(4.3)	(4.4)	(4.6)
Free Cash flows	1334.9	1320.8	1304.0	1289.2	1275.9	1263.9	1252.9	1242.9
Time to Midpoint	8.00	9.00	10.01	11.01	12.01	13.01	14.01	15.01
Discount Rate	0.56	0.52	0.48	0.45	0.41	0.39	0.36	0.33
Discounted Cash Flow	742.7	683.0	626.6	575.7	529.5	487.5	449.0	414.0

Amount in INR Mn

Particulars	FY2038	FY2039	FY2040	FY2041	FY2042	FY2043	FY2044	FY2045
Period in Months	12	12	12	12	12	12	12	12
Revenues	1771.8	1771.8	1771.8	1771.8	1771.8	1771.8	1771.8	1771.8
EBIT	1220.6	1215.4	1210.0	1204.3	1198.4	1192.2	1185.7	1178.9
Less Tax	(384.3)	(387.4)	(389.7)	(391.4)	(392.7)	(393.4)	(393.8)	(393.8)
EBIT after Tax	836.3	828.1	820.3	812.9	805.7	798.7	791.9	785.0
Add: Depreciation	402.2	402.2	402.2	402.2	402.2	402.2	402.2	402.2
Less: Capital Expenditure			(*.)	3.0		-		
Add/Less: Changes in Working Capital	(4.7)	(4.8)	(5.0)	(5.1)	(5.3)	(5.5)	(5.6)	(5.8)
Free Cash flows	1233.8	1225.5	1217.5	1210.0	1202.7	1195.5	1188.5	1181.5
Time to Midpoint	16.01	17.01	18.01	19.01	20.01	21.01	22.01	23.02
Discount Rate	0.31	0.29	0.27	0.25	0.23	0.21	0.20	0.19
Discounted Cash Flow	381.9	352.5	325.5	300.6	277.7	256.5	237.0	218.9

RBSA Valuation Advisors LLP,

1121, Building No. 11, 2nd Floor, Solitaire Corp. Park, Chakala, Andheri Kurla Rd, Andheri(E), Mumbai – 400093

2 pm







Particulars	FY2046	FY2047	FY2048	FY2049	FY2050	FY2051	FY2052	FY2053	FY2054	TY
Period in	12	12	12	12	12	12	12	12	9	
Months										
Revenues	1771.8	1771.8	1771.8	1771.8	1771.8	1771.8	1771.8	1771.8	1334.9	1771.8
EBIT	1171.7	1164.2	1156.3	1147.9	1139.1	1129.9	1120.3	1110.4	828.8	1100.0
Less Tax	(393.5)	(392.9)	(392.1)	(391.0)	(389.6)	(388.0)	(386.2)	(384.2)	(287.8)	(276.9)
EBIT after Tax	778.2	771.2	764.2	757.0	749.5	741.8	734.1	726.2	541.0	823.2
Add: Depreciation	402.2	402.2	402.2	402.2	402.2	402.2	402.2	402.2	303.1	402.2
Less: Capital Expenditure	±	-	:=	*	-	÷		~		(402.2)
Add/Less: Changes in Working Capital	(6.0)	(6.1)	(6.3)	(6.5)	(6.7)	(6.9)	(7.1)	(7.3)	(7.6)	ď
Free Cash flows	1174.4	1167.3	1160.1	1152.7	1145.0	1137.2	1129.2	1121.1	836.5	823.2
Time to Midpoint	24.02	25.02	26.02	27.02	28.02	29.02	30.02	31.02	31.90	31.90
Discount Rate	0.17	0.16	0.15	0.14	0.13	0.12	0.11	0.10	0.10	0.10
Discounted Cash Flow	202.2	186.8	172.5	159.3	147.1	135.7	125.3	115.6	80.9	79.6

Particulars	Amount in INR Mn
Present Value of Explicit Period	19,567.0
Present Value of Terminal Value	1,047.0
Business Enterprise Value (EV)	20,614.0
Add: Cash & Bank Balance	696.0
Less: Debt	(11,830.0)
Equity Value	9,480.0







Appendix 8 - PVTL: Fixed Asset Summary as of 30th September 2021 (INR Mn)

Asset Type	Gross Block	Depreciation	Net Block	% of Asset depreciated
Transmission	13,097.13	2,959.11	10,138.02	22.59%
Construction and Workshop equipment	0.07	0.02	0.05	28.57%
Furniture Fixtures	0.06	0.03	0.03	50.00%
Workshop and testing equipment	0.26	0.07	0.19	26.92%
Electronic Data Processing & Word Processing Machines	0.37	0.37	(46)	100%
Total	13,097.89	2,959.6	10,138.29	22.60%







Appendix 9 - PKATL: Fixed Asset Summary as of 30th September 2021 (INR Mn)

Asset Type	Gross Block	Depreciation	Net Block	% of Asset depreciated
Land – Free Hold	29.94	(4)	29.94	0%
Transmission	100.78	18.06	82.73	17.92%
Sub-Station and Office	147.34	19.22	128.13	13.04%
Water Supply Drainage	8.81	0.96	7.85	10.88%
Furniture & Fixture	1.69	0.55	1.14	32.57%
Sub-Station	2,976.05	525.35	2,450.70	17.65%
Electronic Data Processing & Word Processing Machines	0.01	0.01	1.5	100%
Office Equipment	0.21	0.13	0.08	62.23%
Electrical Installation	2.69	0.83	1.86	30.98%
Workshop and testing equipment	17.17	0.43	16.73	2.53%
Intangibles	4.17	0.82	3.35	19.73%
Total	3,288.87	566.37	2,722.50	17.22%







Appendix 10 - PPTL: Fixed Asset Summary as of 30th September 2021(INR Mn)

Asset Type	Gross Block	Depreciation	Net Block	% of Asset depreciated
Land – Free Hold	41.39		41.39	0%
Transmission	15,274.99	2,070.34	13,204.65	13.55%
Sub-Station and Office	41.24	5.08	36.16	12.32%
Workshop and testing Equipment	0.49	0.07	0.42	14.31%
Substation	3,017.02	417.76	2,599.26	13.85%
Office Equipment	1.36	0.52	0.84	38.29%
Intangibles	96.94	12.78	84.15	13.18%
Total	18,473.42	2,506.55	15,966.87	13.57%







Appendix 11 - PWTL: Fixed Asset Summary as of 30th September 2021 (INR Mn)

Asset Type	Gross Block	Depreciation	Net Block	% of Asset depreciated
Land – Freehold	129.86	•	129.86	0%
Transmission	17,482.57	2,419.9	15,062.67	13.84%
Sub-Station	4,215.98	543.7	3,672.28	12.90%
Unified Load Despatch & Communication	30.07	5.05	25.02	16.79%
Furniture Fixtures	7.63	1.86	5.77	24.38%
Office equipment	0.09	0.08	0.01	88.89%
Electronic Data Processing & Word Processing Machines	0.05	0.05) * :	100%
Miscellaneous Assets/Equipment	0.14	0.06	0.08	42.86%
Intangibles	464.55	61.37	403.18	13.21%
Total	22,330.94	3,032.07	19,298.87	13.58%







Appendix 12 - PJTL: Fixed Asset Summary as of 30th September 2021 (INR Mn)

Asset Type	Gross Block	Depreciation	Net Block	% of Asset depreciated
Transmission	14616.77	1525.88	13090.89	10.44%
Furniture Fixture	0.18	0.06	0.12	35.04%
Office Equipment	0.12	0.07	0.05	60.26%
Electronic Data Processing & Word Processing Machines	0.29	0.28	0.01	96.50%
Intangibles	677.21	72.71	604.50	10.74%
Total	15294.57	1599.01	13695.56	10.45%









Appendix 13 - PVTL: On-going material litigations including tax disputes.

S. No.	Nature of the matter	Name of the Petitioner/ Appellant/ Complainant	Name of the defendant/ respondent	Forum	Financial claim / impact	Case Number	Brief summary of the facts	Current status of the matter and the next date of hearing
(I) STA	ATUTORY OR REG	ULATORY						
NIL								
(iI) CR	IMINAL PROCEE	DINGS	-	Of the s	TO THE LO	Fig. mile		
NIL								
(iii) O	THER PENDING L	ITIGATION		1120 18				
1	Writ Petition	Allu Sivaramakrish na & 5 Ors.	POWERGRID & 2 Ors	High Court of AP at Amaravati	Not quantifiable	WP No. 46034/20 16	WP filed to issue a writ, order or direction to POWERGRID & PVTL not to erect tower using the land of the petitioners, situated at Gonedu Village, Kirlampudi Mandal, East Godavari District for establishment of 765kV Srikakulam - Vemagiri D/C Power Transmission Line without paying suitable and adequate compensation as per the provisions contemplated under "The Right to Fair Compensation and Transparency in Land Acquisition, Rehabilitation and Resettlement Act, 2013" and consequently direct the 2nd respondent to pay the suitable and sufficient compensation by settling the cost of the lands as per the prevailing market rate and the cost of the	Listed on 01.06.2017 for admission but not reached for hearing. The matter is subjudice and to be listed for admission.





							plants and trees damaged and to pass such other order.	
2	Writ Petition	Ch. Pullaiah & Anr	POWERGRID & Anr.	High Court for the State of Telangana at Hyderabad	Not quantifiable	WP No. 37560/20 14	WP filed with a prayer to issue a Direction directing POWERGRID not to take the transmission line through the lands of the petitioners and also lay any towers/poles of 400kV Khammam-Nagarjunasagar TL in their lands in Survey Nos. 168 and 170/A situated at Daaredu Village, Khammam Rural Mandal, Khammam District without following due process of law and without paying compensation.	Heard on 29.12.2014, however, stay was not granted, and further time given to POWERGRID for filing counter. The matter is sub-judice and to be listed for hearing. Work has been completed at the location.
3	Writ Petition	PVTL	CTO & 3 Ors	High Court for the State of Telangana at Hyderabad	INR 96,280,607	WP No. 13305/20 20	WP filed by PVTL to pass an order or direction or any other proceedings one in the nature of writ of mandamus or any other appropriate writ or order or direction under Art 226 of the Constitution of India setting aside the order of the 2nd Respondent in ADC Order No 1077 and Appeal No 5/25/201819 dated 17 06 2020 and upholding the order of the 1st Respondent in imposing entry tax under the Telangana Tax on Entry of Goods Into Local Areas Act 2001 for the period 2014-15 and 2015-16 and thereby confirming a tax of INR 96,280,607 as being illegal arbitrary violative of provisions of Section 32 of Telangana Tax on Entry of Goods into	Heard on 20.08.2020 and the Hon'ble High Court was pleased to grant stay of the operation of the Assessment Order till the disposal of the WP, by Order dated 20.08.2020.





	Local Areas Act 2001 and in violation of principles of natural justice and contrary to the decisions of the Hon'ble Courts violative of Articles 14, 19 and 265 of the Constitution of India.







Appendix 14 - PKATL: On-going material litigation matters including tax disputes.

Sr. No.	Nature of the matter	Name of the Petitioner/	Name of the defendant/	Forum	Financial claim /	Case	Brief summary of the facts of the matter	Current status of the matter and the next
		Appellant/ Complainant	respondent		impact	Number		date of hearing
i) STA	TUTORY OR REG	ULATORY			THE REAL PROPERTY.			
1	Regulatory	POWERGRID KALA AMB Transmission Limited	PTC India Limited	CERC	INR 160,000,000	604/MP/ 2020	Application for (i) Amendment under section 18 of the of the Electricity Act, 2003 of transmission licence no. 30/Transmission/2014/CERC dated 04.09.2014 of NRSS XXXI(A) Transmission Limited under section 14 of the Electricity Act, 2003 and CERC (Procedure, Terms and conditions for grant of transmission licence and other related matters) Regulations, 2009 so as to incorporate additional scope for establishment of scheme "125MVAr Bus Reactor at Kala Amb Substation" on BOOM basis. (ii) Allowing PKATL liberty to approach the CERC for determination of transmission charges for the aforementioned additional scope in Transmission License in accordance with Section 61, 62 of the	Matter was last listed on 26.03.2021. CERC directed to file ROP compliance in two weeks. ROP complied dated 12.04.2021. Matter is listed on 17.09.2021





Sr. No.	Nature of the matter	Name of the Petitioner/ Appellant/ Complainant	Name of the defendant/ respondent	Forum	Financial claim / impact	Case Number	Brief summary of the facts of the matter	Current status of the matter and the next date of hearing
							Electricity Act, 2003 and as per Regulation 8 (2) of the Transmission License Regulations.	
(ii)	CRIMINAL PRO	CEEDINGS	ELIE WALL		P. A. S.			SECURIO DE SECURIO
NIL								
(iii)	OTHER PENDIN	G LITIGATION	Carlo II	2 1 1 1	and the same			
NIL								

Appendix 15 - PPTL: On-going material litigation matters including tax disputes.

Sr. No.	Nature of the matter	Name of the Petitioner/ Appellant/ Complainant	Name of the defendant/ respondent	Forum	Financial claim / impact	Case Number	Brief summary of the facts of the matter	Current status of the matter and the next date of hearing
(i) STA	TUTORY OR R	EGULATORY	-					NAME OF TAXABLE PARTY.





Sr. No.	Nature of the matter	Name of the Petitioner/ Appellant/ Complainant	Name of the defendant/ respondent	Forum	Financial claim / impact	Case Number	Brief summary of the facts of the matter	Current status of the matter and the next date of hearing
(II) CF	RIMINAL PROCE	EDINGS						
(iii) O	THER PENDING	LITIGATION	the second	E 11 (2.45)	10.50.20	7 H.J.		
1	Civil (Land Matter) 19.04.2017	Ishwar annasaheb Kalunke and four others	Power Grid Corporation of India	Civil Court, Ambajoga	Not quantifiable	RCS No. 74/2017	The petitioner filed a civil case saying that the land allotted to POWERGRID was in their possession, therefore their possession should be regularized, and they should not be ousted.	The case is pending for evidence on last hearing was on 23.09.2021. Next date of hearing is 30.10.2021 for evidence.
2	Civil (Mines & Minerals Act) 22.02.2018	Power Grid Corporation of India	State of Maharashtra & ors	High Court of Judicature at Bombay, Bench at Nagpur	INR 2,578,870	WP No. 1032 of 2018	POWERGRID challenged the Order of Tehsildar, Mahagaon to pay fine amounting to INR 2,137,500 and royalty of INR 190,000 for 475 brass murum by the first order and further directing to pay an amount of INR 251,370	Stay has been granted by Hon'ble Court on 24.02.2018. The last date of hearing is 11.07.2021 and next tentative date of hearing has not been notified yet.





Sr. No.	Nature of the matter	Name of the Petitioner/ Appellant/ Complainant	Name of the defendant/ respondent	Forum	Financial claim / impact	Case Number	Brief summary of the facts of the matter	Current status of the matter and the next date of hearing
3	Civil (Land Matter) 19.07.2017	Ishwar annasaheb Kalunke and four others	Power Grid Corporation of India	District Court, Ambajoga i	Not quantifiable	RCS No. 39/2017	The petitioner filed a civil case saying that the land allotted to POWERGRID was in their possession, therefore their possession should be regularized, and they should not be ousted.	The case is pending for evidence on last hearing was on 27.09.2021. Next date of hearing is 30.10.2021 for arguments.
4	Civil (Land Matter) 08.08.2018	Phulchand Bhikaji Kalunke	Power Grid Corporation of India	Civil Judge Junior Division, Ambajoga i	INR 6,000	RCS No. 198 of 2018	The petitioner filed this case challenging the Land allotted to POWERGRID for 765 KV Parli Substation.	The case was pending at argument stage on last date of hearing on 16.08.2021. Next date of hearing on 14.10.2021.
5	Civil (Land Matter) 08.08.2018	Devanand	Power Grid Corporation of India	Civil Judge Junior Division, Ambajoga i	INR 6,000	RCS No. 201 of 2018	The petitioner filed this case challenging the Land allotted to POWERGRID for 765 KV Parli Substation.	The case was pending at argument on the exhibit pending last date of hearing 29.09.2021. The next date of hearing is 26.11.2021





Sr. No.	Nature of the matter	Name of the Petitioner/ Appellant/ Complainant	Name of the defendant/ respondent	Forum	Financial claim / impact	Case Number	Brief summary of the facts of the matter	Current status of the matter and the next date of hearing
6	Civil (Land Matter) 07.02.2017	Mahadeo Nivrutti Kalunke	State of Maharashtra	High Court of Judicature at Bombay, Bench at Aurangab ad	Not quantifiable	WP No. 8238 of 2016	The petitioner filed instant petition demanding regularisation of possession over Land allotted to POWERGRID New Parli Substaion.	Last date of hearing is 06.04.2020. The matter is sub-judice and the next date of hearing has not been notified yet.
7	CIVIL (Land Compensati on/Tree & Crop Compensati on) 13.02.2020	Rekhsingh Dasu Rathore + 27 Other Matters	Deputy Manager, POWERGRID & 3 ors	District Magistrat e, Yavatmal	INR 7,305,000	Case No. 1 of 2020	The Petitioner filed instant case alleging that the land compensation for Tower Erection over petitioner's land during the construction of 765 kV D/C Warora Parli Transmission Line has not been appropriately paid as per 2017 Government Resolution.	Last date of hearing was 23.08.2021. Next date of Hearing has not been notified yet.
8	CIVIL (Land Compensati on/Tree & Crop Compensati on) 31.08.2020	Vishambhar Deorao Kaange + 43 Ors	SDO, Umred & POWERGRID.	District Magistrat e, Yavatmal	INR 36,744,566	Revenue Case 471 of 2020	In the instant case, the farmer filed appeal against order dated 28.01.2020 passed by Ld. SDM assessment of compensation. The farmer filed appeals for enhancement of compensation.	Last date of hearing was 26.08.2021. Next date of hearing is 01.10.2021





Sr. No.	Nature of the matter	Name of the Petitioner/ Appellant/ Complainant	Name of the defendant/ respondent	Forum	Financial claim / impact	Case Number	Brief summary of the facts of the matter	Current status of the matter and the next date of hearing
9	CIVIL (Land Compensati on/Tree & Crop Compensati on) 14.10.2020	Prahlad Ganpat Dawalbaje + 6 Ors	SDO, Umred & POWERGRID.	District Magistrat e, Yavatmal	INR 5,940,735	Revenue Case 476 of 2020	In the instant case, the farmer filed appeal against order dated 28.01.2020 passed by Ld. SDM for assessment of land compensation. The farmer filed appeals for enhancement of compensation.	Last date of hearing was 26.08.2021. Next date of hearing is 01.10.2021
10	CIVIL (Land Compensati on) 26.10.2020	Bhagwat Tukaram Bhise	Chief Manager, Powergrid Parli Transmission Line	Civil Judge, Senior Division, Ambajoga	INR 1,668,930 plus 18% interest from 29.10.2017 till payment	Special Civil Suit 39 of 2020	In the instant case, the petitioner claimed that POWERGRID has not paid land compensation erection of two leg of towers in petitioner's land and has only paid compensation for the damages done to tree & crops. Therefore, the petitioner filed instant case suit claiming land compensation for erection of two legs of tower during the construction of 765 kV Parli- Solapur D/C Transmission Line.	Last date of hearing was 16.08.2021. Next date of hearing is 14.10.2021.
11	CIVIL (Land Compensati on) 07.08.2021	Ranjeet Krushnarao Kadam	POWERGRID and 49 others	SDO, Umred & POWERGR ID	INR 35,776,570	Revenue Case 669 of 2020	In the instant case, the farmer has filed appeal against order dated 28.01.2020 passed by Ld. SDM for assessment of land compensation. The farmer has filed appeals for enhancement of compensation.	Last date of hearing was 26.08.2021. The reply has been filed by PPTL. The next date of hearing is 22.10.2021





Sr. No.	Nature of the matter	Name of the Petitioner/ Appellant/ Complainant	Name of the defendant/ respondent	Forum	Financial claim / impact	Case Number	Brief summary of the facts of the matter	Current status of the matter and the next date of hearing
12	CIVIL (Land Compensati on/Tree & Crop Compensati on) 14.11.2018	Ishwar son of Annasaheb Kalunke and four others	Chief Manager, Powergrid Corporation of India Limited	Additional Collector, Ambajoga i	NIL	Appeal No 1822 of 2018	In the instant case the claimant has sought the order of the SDM dated 18.09.2018 whereby the claim of appellant to maintain their possession was dismissed.	Arguments in the matter has been filed on 23.09.2021. The next date of hearing is yet to be notified.

Appendix 16 - PWTL: On-going material litigation matters including tax disputes.

Sr. No.	Nature of the matter	Name of the Petitioner/ Appellant/ Complainant	Name of the defendant/ respondent	Forum	Financial claim / impact	Case Number	Brief summary of the facts of the matter	Current status of the matter and the next date of hearing
500	ATUTORY/REGU	JLATORY		1	190 .17		阿里尼亚 一张美国	
(II) CI	RIMINAL PROCE	EDINGS						N-Proposition of the Control of the
NIL								
(iii) O	THER PENDING	LITIGATION						





Sr. No.	Nature of the matter	Name of the Petitioner/ Appellant/ Complainant	Name of the defendant/ respondent	Forum	Financial claim / impact	Case Number	Brief summary of the facts of the matter	Current status of the matter and the next date of hearing
1	Revenue Case	POWERGRID CORPORATION OF INDIA LIMITED	Tehsildar, Warora	Tehsildar, Warora	INR 3,314,410	Revenue Case No. 1/2018	On 10.01.2018, Ld. Tahsildar, Warora has issued an order that the PWTL has done construction for commercial use without obtaining the permission from the change of use from the agricultural purpose to non-agricultural purpose. As per said order, the Naib-Tahsildar, Warora committed error in imposing N.A. taxes of INR 745,740 without imposing penalty and therefore, Ld. Tehsildar has reviewed order and imposed 40 times penalty of INR 3,314,400 in addition to non-agricultural taxes. The said order was challenged by POWERGRID on 06.03.2018, by filing an appeal before the Sub-Divisional Officer Warora, under section 247 of Maharashtra Land Revenue Code, 1966. The main contention on behalf of the undersigned corporation was that, as per Section 44A of the Maharashtra Land Revenue Code, if the land is used for bonafide industrial use than there is no requirement of conversion of land. Further, the explanation to section 44-A of	Vide Order dated 17.07.2018, Sub-Divisional Officer, Warora has partially accepted the Contentions of the POWERGRID and remanded the matter back to Tehsildar to pass a final order as to Non- Agriculture Tax keeping in view of the grounds raised by POWERGRID. Therefore, in view of the directions of the Ld. SDM, Warora, Tehsildar had put the matter for hearing on 4th September, 2018. On that day written arguments had been submitted by POWERGRID. The





Sr. No.	Nature of the matter	Name of the Petitioner/ Appellant/ Complainant	Name of the defendant/ respondent	Forum	Financial claim / impact	Case Number	Brief summary of the facts of the matter	Current status of the matter and the next date of hearing
2	Compensation for Damages	Smt. Anubai & 3 Ors	POWERGRID & 3 Ors.	District Court,	INR 900,000	MJC No. 4 of 2017	Maharashtra Land Revenue Code clearly states that the power project is a bonafide use of land for industrial purpose. Thereafter, vide order dated 17.07.2018, Hon'ble Appellate Authority under Maharashtra Land Revenue Code has partially allowed the appeal and remanded the matter to the Tahsildar, Warora for decision on the points submitted by the objector. The instant case relates to 400 kV D/C LILO Wardha- Parli Transmission Line.	matter was further listed for oral arguments on 24th September, 2018, and Oral arguments were done by POWERGRID on that date. No order has been passed by Court on that date. The case was last listed on 04.09.2021.
	to Crops	3 513	a 3 o.s.	Wardha			The petitioner has filed instant suit claiming compensation for damages to crops during erection of transmission Line.	Powergrid has filed its reply. Next date of hearing is 09.10.2021 for arguments.
3	Possession & Compensation for damages to Crops	Suresh Nehare & 5 Ors.	Shankar Nehare & 4 ors	Civil Judge Junior Division Division, Wardha	Not quantifiable	RCS N. 266 of 2017	The instant case relates to 400 kV D/C LILO Wardha - Parli Transmission Line. The petitioner has filed instant suit claiming for declaration of partition & possession of survey no. 138 of muza nimsada, The- Deoli, Dist- Wardha. The petitioner has also claimed the	The case was last listed on 04.09.2021 Powergrid has filed its reply. Next date of hearing is 11.10.2021 for framing of issues.





Sr. No.	Nature of the matter	Name of the Petitioner/ Appellant/ Complainant	Name of the defendant/ respondent	Forum	Financial claim / impact	Case Number	Brief summary of the facts of the matter	Current status of the matter and the next date of hearing
							compensation amount received from POWERGRID for erection of transmission Line has not been districurted between petitioner & defendant no. 1.	
4	Writ Petition	Umesh Dhamdar and others	Union of India & Others	Hon'ble High Court of MP, Jabalpur	Not quantifiable	W. P. No. 3381/2018	The petitioner has filed a writ petition against the POWERGRID challenging the order passed by the District Magistrate, Chhindwara dated 18.05.2017 & to set aside the order & also to determine the compensation as per the guidelines dated 15.10.2015, towards the damage caused during the construction of 765 K.V Double Circuit Gadarwara STPS(M.P) to Warora (MH) TL.	Case is pending, Next date of hearing not updated yet.
5	Writ Petition	Damodar & Ors	UOI & Other	Before Hon'ble High Court of MP, Jabalpur	Not quantifiable	W.P. No. 3385/2018	The petitioner filed a writ petition against the POWERGRID challenging the validity of Notice dated 20.01.2017 issued by the POWERGRID and to quash & set aside the said notice.	Case is pending, Next date of hearing not updated yet.
6	Civil Case - Injunction	Sudhir Durugkar	POWERGRID	Before Civil	Not quantifiable	RCS No. 335/2018	Case was pertaining to 765 KV Gadarwara-Warora T/L. filed with prayer to grant temporary injunction against the	Case is pending, Next date of hearing is 29.10.2021





Sr. No.	Nature of the matter	Name of the Petitioner/ Appellant/ Complainant	Name of the defendant/ respondent	Forum	Financial claim / impact	Case Number	Brief summary of the facts of the matter	Current status of the matter and the next date of hearing
				Court, Nagpur			construction of T/L by POWERGRID in the land of petitioner till the time POWERGRID pay him compensation as per market rate.	
7	Writ Petition	Hemraj Singh & Others	Power Grid Corporation of India Ltd.	Hon'ble High Court of MP, Jabalpur	Not quantifiable	W. P. No. 27860/2019	POWERGRID installed 765 K.V.D.C Line for supply of electricity to the State of Maharashtra on the land of the petitioner & notices dated 15.06.2016 &21.01.2017 were issued only for the payment of the compensation for the removed Sugarcane crops. Hence the present petition before the Hon'ble H.C. Jabalpur, stating that as the transmission of 765 KVDC electricity line & the ROW approached has covered 67 mtr. Width area as approaching road so constant danger of electrocution to the petitioner & his family hence prayed before the Hon'ble court to Command POWERGRID to properly calculate & value the land of petitioner affected by the ROW & make proper compensation for it within specified time.	Case is pending, Next date of hearing not updated yet.





Sr. No.	Nature of the matter	Name of the Petitioner/ Appellant/ Complainant	Name of the defendant/ respondent	Forum	Financial claim / impact	Case Number	Brief summary of the facts of the matter	Current status of the matter and the next date of hearing
8	Writ Petition	Rajbhashan Rajput	POWERGRID & Others	Before Hon'ble High Court of M.P, Jabalpur	Not	WP NO. 17544/2020	The petitioner filed petition for the compensation for the deprivation of land secured in respect of Right of Way for transmission lines installed during the installation work carried out 765 KV DC high tension line in District Narsinghpur. The petitioner prayed to properly calculate and value the land of petitioner affected by ROW and make proper compensation. The Petitioner asked for Interim Injunction from court to prevent the respondents from transmitting the electricity from the said lines. No injunction granted by Court.	Case is pending, Next date of hearing is awaited.
9	Writ Petition	Mithilesh Lodhi	PWTL and Others	Hon'ble High Court of MP, Jabalpur	Not quantifiable	W. P. No. 3975/2021	The petitioner files petition for the compensation for the deprivation of land secured in respect of Right of Way for transmission lines installed during the installation work carried out 765 KV DC high tension line in District Narsinghpur. The petitioner prays to properly calculate and value the land of petitioner affected by ROW and make proper compensation. The Petitioner asked for Interim Injunction from court to prevent the	Case is pending, Next date of hearing is awaited.





Sr. No.	Nature of the matter	Name of the Petitioner/ Appellant/ Complainant	Name of the defendant/ respondent	Forum	Financial claim / impact	Case Number	Brief summary of the facts of the matter	Current status of the matter and the next date of hearing
							respondents from transmitting the electricity from the said lines. No injunction granted by Court.	
10	Writ Petition	Saroj Tignath	PWTL and Others	Hon'ble High Court of MP, Jabalpur	Not quantifiable	W. P. No. 3972/2021	The petitioner files petition for the compensation for the deprivation of land secured in respect of Right of Way for transmission lines installed during the installation work carried out 765 KV DC high tension line in District Narsinghpur. The petitioner prays to properly calculate and value the land of petitioner affected by ROW and make proper compensation. The Petitioner asked for Interim Injunction from court to prevent the respondents from transmitting the electricity from the said lines. No injunction granted by Court.	Case is pending, Next date of hearing is 11.08.2021
11	Writ Petition	Hiralal Singh	PWTL and Others	Hon'ble High Court of MP, Jabalpur	Not quantifiable	W. P. No. 5221/2021	The petitioner files petition for the compensation for the deprivation of land secured in respect of Right of Way for transmission lines installed during the installation work carried out 765 KV DC	Case is pending, Nex date of hearing i awaited

high tension line in District Narsinghpur.





Sr. No.	Nature of the matter	Name of the Petitioner/ Appellant/	Name of the defendant/ respondent	Forum	Financial claim / impact	Case Number	Brief summary of the facts of the matter	Current status of the matter and the next date of hearing
12	Writ Petition	Tekchand Mehra	PWTL and Others	Hon'ble High Court of MP, Jabalpur	Not Quantifiable	W. P. No. 5416/2021	The petitioner prays to properly calculate and value the land of petitioner affected by ROW and make proper compensation. The Petitioner asked for Interim Injunction from court to prevent the respondents from transmitting the electricity from the said lines. No injunction granted by Court. The petitioner files petition for the compensation for the deprivation of land secured in respect of Right of Way for transmission lines installed during the installation work carried out 765 KV DC high tension line in District Narsinghpur. The petitioner prays to properly calculate and value the land of petitioner affected by ROW and make proper compensation. The Petitioner asked for Interim Injunction from court to prevent the respondents from transmitting the electricity from the said lines. No injunction granted by Court.	Case is pending, Next date of hearing is awaited





Sr. No.	Nature of the matter	Name of the Petitioner/ Appellant/ Complainant	Name of the defendant/ respondent	Forum	Financial claim / impact	Case Number	Brief summary of the facts of the matter	Current status of the matter and the next date of hearing
13	Writ Appeal	Madhulata Patel	PWTL and Others	Hon'ble High Court of MP, Jabalpur	Not Quantifiable	W. P. No. 735/2021	The petitioner files petition for the compensation for the deprivation of land secured in respect of Right of Way for transmission lines installed during the installation work carried out 765 KV DC high tension line in District Narsinghpur. The petitioner prays to properly calculate and value the land of petitioner affected by ROW and make proper compensation. The Petitioner asked for Interim Injunction from court to prevent the respondents from transmitting the electricity from the said lines. No injunction granted by Court. The present petitioners have filed writ before Hon'ble High Court of MP, Jabalpur bench as WP 2638/2020 for the enhancement of compensation. The said WP was disposed off vide order dated 07.02.2020 and remanded the matter to District Collector, Narsinghpur for deciding the case of petitioner for grant of ROW Compensation as per guidelines dated 15.10.2015. The collector rejected the claim of the petitoiner vide order dated	Case is pending, Next date of hearing is awaited.





Sr. No.	Nature of the matter	Name of the Petitioner/ Appellant/ Complainant	Name of the defendant/ respondent	Forum	Financial claim / impact	Case Number	Brief summary of the facts of the matter	Current status of the matter and the next date of hearing
14	Contempt Petition	Sh. Name Singh	Sh. K. Shrikant Thr. CMD POWERGRID & 3 Ors.	Hon'ble High Court of M.P, Jabalpur	Not Quantifiable	CONC. No. 341/2021	17.12.2020. The petitioner again filed writ vide WP No. 7558/2020 against the order dated 17.12.2020 passed by District Collector, Narsinghpur. The said WP was disposed off by the Hon'ble High Court of MP, Jabalpur bench vide order dated 12.07.2021 stating that petitioner have remedy to state his claim before District Judge. The present writ appeal is filed against the order dated 12.07.2021. Hon'ble High Court of MP, Jabalpur directed Collector, Narsinghpur to decide representation of petitioners regarding payment of Compensation within 60 days, and no order was passed against POWERGRID to be complied. As per contempt petition Collector failed to comply the order within 60 days, and therefore petitioner moved with contempt petition against District Collector and also made POWERGRID a formal party in the petition.	Case is pending, Next date of hearing is awaited.





Sr. No	Nature of the matter	Name of the Petitioner/ Appellant/ Complainant	Name of the defendant/ respondent	Forum	Financial claim / impact	Case Number	Brief summary of the facts of the matter	Current status of the matter and the next date of hearing
15	Contempt Petition	Sh. Surat Singh	Sh. K. Shrikant Thr. CMD POWERGRID & 3 Ors.	Hon'ble High Court of M.P, Jabalpur	Not Quantifiable	CONC. No. 343/2021	Hon'ble High Court of MP, Jabalpur directed Collector, Narsinghpur to decide representation of petitioners regarding payment of Compensation within 60 days, and no order was passed against POWERGRID to be complied. As per contempt petition Collector failed to comply the order within 60 days, and therefore petitioner moved with contempt petition against District Collector and also made POWERGRID a formal party in the petition.	Case is pending, Next date of hearing is awaited.
16	Contempt Petition	Parath Singh	Sh. K. Shrikant Thr. CMD POWERGRID & 3 Ors.	Hon'ble High Court of M.P, Jabalpur	Not Quantifiable	CONC. No. 352/2021	Hon'ble High Court of MP, Jabalpur directed Collector, Narsinghpur to decide representation of petitioners regarding payment of Compensation within 60 days, and no order was passed against POWERGRID to be complied. As per contempt petition Collector failed to comply the order within 60 days, and therefore petitioner moved with contempt petition against District Collector and also made POWERGRID a formal party in the petition.	Case is pending, Next date of hearing is awaited.





Sr. No.	Nature of the matter	Name of the Petitioner/ Appellant/ Complainant	Name of the defendant/ respondent	Forum	Financial claim / impact	Case Number	Brief summary of the facts of the matter	Current status of the matter and the next date of hearing
17	Contempt Petition	Bheemraj Singh	Sh. K. Shrikant Thr. CMD POWERGRID & 3 Ors.	Hon'ble High Court of M.P, Jabalpur	Not Quantifiable	CONC. No. 356/2021	Hon'ble High Court of MP, Jabalpur directed Collector, Narsinghpur to decide representation of petitioners regarding payment of Compensation within 60 days, and no order was passed against POWERGRID to be complied. As per contempt petition Collector failed to comply the order within 60 days, and therefore petitioner moved with contempt petition against District Collector and also made POWERGRID a formal party in the petition.	Case is pending, Next date of hearing is awaited.
18	Contempt Petition	Rajesh Singh	Sh. K. Shrikant Thr. CMD POWERGRID & 3 Ors.	Hon'ble High Court of M.P, Jabalpur	Not Quantifiable	CONC. No. 357/2021	Hon'ble High Court of MP, Jabalpur directed Collector, Narsinghpur to decide representation of petitioners regarding payment of Compensation within 60 days, and no order was passed against POWERGRID to be complied. As per contempt petition Collector failed to comply the order within 60 days, and therefore petitioner moved with contempt petition against District	Case is pending, Next date of hearing is awaited.





Sr. No.	Nature of the matter	Name of the Petitioner/ Appellant/ Complainant	Name of the defendant/ respondent	Forum	Financial claim / impact	Case Number	Brief summary of the facts of the matter	Current status of the matter and the next date of hearing
							Collector and also made POWERGRID a formal party in the petition.	
19	Contempt Petition	Prabha Bai	Sh. K. Shrikant Thr. CMD POWERGRID & 3 Ors.	Hon'ble High Court of M.P, Jabalpur	Not Quantifiable	Conc. No. 973/2021	Hon'ble High Court of MP, Jabalpur directed Collector, Narsinghpur to decide representation of petitioners regarding payment of Compensation within 60 days, and no order was passed against POWERGRID to be complied. As per contempt petition Collector failed to comply the order within 60 days, and therefore petitioner moved with contempt petition against District Collector and also made POWERGRID a formal party in the petition.	Case is pending, Next date of hearing is awaited.
20	Contempt Petition	Gajraj Singh	Sh. K. Shrikant Thr. CMD POWERGRID & 3 Ors.	Hon'ble High Court of M.P, Jabalpur	Not Quantifiable	Conc. No. 974/2021	Hon'ble High Court of MP, Jabalpur directed Collector, Narsinghpur to decide representation of petitioners regarding payment of Compensation within 60 days, and no order was passed against POWERGRID to be complied. As per contempt petition Collector failed to comply the order within 60 days, and therefore petitioner moved with contempt petition against District	Case is pending, Next date of hearing is awaited.





Sr. No.	Nature of the matter	Name of the Petitioner/ Appellant/ Complainant	Name of the defendant/ respondent	Forum	Financial claim / impact	Case Number	Brief summary of the facts of the matter	Current status of the matter and the next date of hearing
							Collector and also made POWERGRID a formal party in the petition.	
21	Contempt Petition	Jhalkan Singh	Sh. K. Shrikant Thr. CMD POWERGRID & 3 Ors.	Hon'ble High Court of M.P, Jabalpur	Not Quantifiable	Conc. No. 975/2021	Hon'ble High Court of MP, Jabalpur directed Collector, Narsinghpur to decide representation of petitioners regarding payment of Compensation within 60 days, and no order was passed against POWERGRID to be complied. As per contempt petition Collector failed to comply the order within 60 days, and therefore petitioner moved with contempt petition against District Collector and also made POWERGRID a formal party in the petition.	Case is pending, Next date of hearing is awaited.
22	Contempt Petition	Sukhram Thakur	Sh. K. Shrikant Thr. CMD POWERGRID & 3 Ors.	Before Hon'ble High Court of M.P, Jabalpur	Not Quantifiable	Conc. No. 976/2021	Hon'ble High Court of MP, Jabalpur directed Collector, Narsinghpur to decide representation of petitioners regarding payment of Compensation within 60 days, and no order was passed against POWERGRID to be complied. As per contempt petition Collector failed to comply the order within 60 days, and therefore petitioner moved with contempt petition against District	Case is pending, Next date of hearing is awaited.





Sr. No.	Nature of the matter	Name of the Petitioner/ Appellant/ Complainant	Name of the defendant/ respondent	Forum	Financial claim / impact	Case Number	Brief summary of the facts of the matter	Current status of the matter and the next date of hearing
		Complainant					Collector and also made POWERGRID a formal party in the petition.	
23	Contempt Petition	Vijay Singh	Sh. K. Shrikant Thr. CMD POWERGRID & 3 Ors.	Hon'ble High Court of M.P, Jabalpur	Not Quantifiable	Conc. No. 977/2021	Hon'ble High Court of MP, Jabalpur directed Collector, Narsinghpur to decide representation of petitioners regarding payment of Compensation within 60 days, and no order was passed against POWERGRID to be complied. As per contempt petition Collector failed to comply the order within 60 days, and therefore petitioner moved with contempt petition against District Collector and also made POWERGRID a formal party in the petition.	Case is pending, Next date of hearing is awaited.
24	Contempt Petition	Hemraj Singh	Sh. K. Shrikant Thr. CMD POWERGRID & 3 Ors.	Hon'ble High Court of M.P, Jabalpur	Not Quantifiable	Conc. No. 978/2021	Hon'ble High Court of MP, Jabalpur directed Collector, Narsinghpur to decide representation of petitioners regarding payment of Compensation within 60 days, and no order was passed against POWERGRID to be complied. As per contempt petition Collector failed to comply the order within 60 days, and therefore petitioner moved with contempt petition against District	Case is pending, Next date of hearing is awaited.





Sr. No.	Nature of the matter	Name of the Petitioner/ Appellant/ Complainant	Name of the defendant/ respondent	Forum	Financial claim / impact	Case Number	Brief summary of the facts of the matter	Current status of the matter and the next date of hearing
							Collector and also made POWERGRID a formal party in the petition.	
25	Contempt Petition	Prakash Singh Kurmi	Sh. K. Shrikant Thr. CMD POWERGRID & 3 Ors.	Hon'ble High Court of M.P, Jabalpur	Not Quantifiable	Conc. No. 979/2021	Hon'ble High Court of MP, Jabalpur directed Collector, Narsinghpur to decide representation of petitioners regarding payment of Compensation within 60 days, and no order was passed against POWERGRID to be complied. As per contempt petition Collector failed to comply the order within 60 days, and therefore petitioner moved with contempt petition against District Collector and also made POWERGRID a formal party in the petition.	Case is pending, Next date of hearing is awaited.





Sr. No.	Nature of the matter	Name of the Petitioner/ Appellant/ Complainant	Name of the defendant/ respondent	Forum	Financial claim / impact	Case Number	Brief summary of the facts of the matter	Current status of the matter and the next date of hearing
26	Contempt Petition	Uttam Singh	Sh. K. Shrikant Thr. CMD POWERGRID & 3 Ors.	Hon'ble High Court of M.P, Jabalpur	Not Quantifiable	Conc. No. 980/2021	Hon'ble High Court of MP, Jabalpur directed Collector, Narsinghpur to decide representation of petitioners regarding payment of Compensation within 60 days, and no order was passed against POWERGRID to be complied. As per contempt petition Collector failed to comply the order within 60 days, and therefore petitioner moved with contempt petition against District Collector and also made POWERGRID a formal party in the petition.	Case is pending, Next date of hearing is awaited.
27	Contempt Petition	Anil Pratap Singh	Sh. K. Shrikant Thr. CMD POWERGRID & 3 Ors.	Hon'ble High Court of M.P, Jabalpur	Not Quantifiable	Conc. No. 981/2021	Hon'ble High Court of MP, Jabalpur directed Collector, Narsinghpur to decide representation of petitioners regarding payment of Compensation within 60 days, and no order was passed against POWERGRID to be complied. As per contempt petition Collector failed to comply the order within 60 days, and therefore petitioner moved with contempt petition against District Collector and also made POWERGRID a formal party in the petition.	Case is pending, Next date of hearing is awaited.





Sr. No	Nature of the matter	Name of the Petitioner/ Appellant/ Complainant	Name of the defendant/ respondent	Forum	Financial claim / impact	Case Number	Brief summary of the facts of the matter	Current status of the matter and the next date of hearing
28	Contempt Petition	Jawahar Singh	Sh. K. Shrikant Thr. CMD POWERGRID & 3 Ors.	Hon'ble High Court of M.P, Jabalpur	Not Quantifiable	Conc. No. 982/2021	Hon'ble High Court of MP, Jabalpur directed Collector, Narsinghpur to decide representation of petitioners regarding payment of Compensation within 60 days, and no order was passed against POWERGRID to be complied. As per contempt petition Collector failed to comply the order within 60 days, and therefore petitioner moved with contempt petition against District Collector and also made POWERGRID a formal party in the petition.	Case is pending, Next date of hearing is awaited.
29	Contempt Petition	Ambika Prasad	Sh. K. Shrikant Thr. CMD POWERGRID & 3 Ors.	Hon'ble High Court of M.P, Jabalpur	Not Quantifiable	Conc. No. 983/2021	Hon'ble High Court of MP, Jabalpur directed Collector, Narsinghpur to decide representation of petitioners regarding payment of Compensation within 60 days, and no order was passed against POWERGRID to be complied. As per contempt petition Collector failed to comply the order within 60 days, and therefore petitioner moved with contempt petition against District Collector and also made POWERGRID a formal party in the petition.	Case is pending, Next date of hearing is awaited.





Sr. No.	Nature of the matter	Name of the Petitioner/ Appellant/ Complainant	Name of the defendant/ respondent	Forum	Financial claim / impact	Case Number	Brief summary of the facts of the matter	Current status of the matter and the next date of hearing
30	Contempt Petition	Malkhan Singh	Sh. K. Shrikant Thr. CMD POWERGRID & 3 Ors.	Hon'ble High Court of M.P, Jabalpur	Not Quantifiable	Conc. No. 985/2021	Hon'ble High Court of MP, Jabalpur directed Collector, Narsinghpur to decide representation of petitioners regarding payment of Compensation within 60 days, and no order was passed against POWERGRID to be complied. As per contempt petition Collector failed to comply the order within 60 days, and therefore petitioner moved with contempt petition against District Collector and also made POWERGRID a formal party in the petition.	Case is pending, Next date of hearing is awaited.
31	Contempt Petition	Sahablal Singh	Sh. K. Shrikant Thr. CMD POWERGRID & 3 Ors.	Hon'ble High Court of M.P, Jabalpur	Not Quantifiable	Conc. No. 986/2021	Hon'ble High Court of MP, Jabalpur directed Collector, Narsinghpur to decide representation of petitioners regarding payment of Compensation within 60 days, and no order was passed against POWERGRID to be complied. As per contempt petition Collector failed to comply the order within 60 days, and therefore petitioner moved with contempt petition against District Collector and also made POWERGRID a formal party in the petition.	Case is pending, Next date of hearing is awaited.





Sr. No.	Nature of the matter	Name of the Petitioner/ Appellant/ Complainant	Name of the defendant/ respondent	Forum	Financial claim / impact	Case Number	Brief summary of the facts of the matter	Current status of the matter and the next date of hearing
32	Contempt Petition	Arvind Khangar	Sh. K. Shrikant Thr. CMD POWERGRID & 3 Ors.	Hon'ble High Court of M.P, Jabalpur	Not Quantifiable	Conc. No. 987/2021	Hon'ble High Court of MP, Jabalpur directed Collector, Narsinghpur to decide representation of petitioners regarding payment of Compensation within 60 days, and no order was passed against POWERGRID to be complied. As per contempt petition Collector failed to comply the order within 60 days, and therefore petitioner moved with contempt petition against District Collector and also made POWERGRID a formal party in the petition.	Case is pending, Next date of hearing is awaited.
33	Contempt Petition	Jitendra Kaurav	Sh. K. Shrikant Thr. CMD POWERGRID & 3 Ors.	Hon'ble High Court of M.P, Jabalpur	Not Quantifiable	Conc. No. 988/2021	Hon'ble High Court of MP, Jabalpur directed Collector, Narsinghpur to decide representation of petitioners regarding payment of Compensation within 60 days, and no order was passed against POWERGRID to be complied. As per contempt petition Collector failed to comply the order within 60 days, and therefore petitioner moved with contempt petition against District Collector and also made POWERGRID a formal party in the petition.	Case is pending, Next date of hearing is awaited.





Sr. No.	Nature of the matter	Name of the Petitioner/ Appellant/ Complainant	Name of the defendant/ respondent	Forum	Financial claim / impact	Case Number	Brief summary of the facts of the matter	Current status of the matter and the next date of hearing
34	Contempt Petition	Abhishek Kaurav	Sh. K. Shrikant Thr. CMD POWERGRID & 3 Ors.	Hon'ble High Court of M.P, Jabalpur	Not Quantifiable	Conc. No. 989/2021	Hon'ble High Court of MP, Jabalpur directed Collector, Narsinghpur to decide representation of petitioners regarding payment of Compensation within 60 days, and no order was passed against POWERGRID to be complied. As per contempt petition Collector failed to comply the order within 60 days, and therefore petitioner moved with contempt petition against District Collector and also made POWERGRID a formal party in the petition.	Case is pending, Next date of hearing is awaited.
35	Contempt Petition	Uma Bai	Sh. K. Shrikant Thr. CMD POWERGRID & 3 Ors.	Hon'ble High Court of M.P, Jabalpur	Not Quantifiable	Conc. No. 990/2021	Hon'ble High Court of MP, Jabalpur directed Collector, Narsinghpur to decide representation of petitioners regarding payment of Compensation within 60 days, and no order was passed against POWERGRID to be complied. As per contempt petition Collector failed to comply the order within 60 days, and therefore petitioner moved with contempt petition against District Collector and also made POWERGRID a formal party in the petition.	Case is pending, Next date of hearing is awaited.





Sr. No.	Nature of the matter	Name of the Petitioner/ Appellant/ Complainant	Name of the defendant/ respondent	Forum	Financial claim / impact	Case Number	Brief summary of the facts of the matter	Current status of the matter and the next date of hearing
36	Contempt Petition	Chandra Pal Singh	Sh. K. Shrikant Thr. CMD POWERGRID & 3 Ors.	Hon'ble High Court of M.P, Jabalpur	Not Quantifiable	Conc. No. 991/2021	Hon'ble High Court of MP, Jabalpur directed Collector, Narsinghpur to decide representation of petitioners regarding payment of Compensation within 60 days, and no order was passed against POWERGRID to be complied. As per contempt petition Collector failed to comply the order within 60 days, and therefore petitioner moved with contempt petition against District Collector and also made POWERGRID a formal party in the petition.	Case is pending, Next date of hearing is awaited.
37	Contempt Petition	Uttam Singh Kaurav	Sh. K. Shrikant Thr. CMD POWERGRID & 3 Ors.	Hon'ble High Court of M.P, Jabalpur	Not Quantifiable	Conc. No. 992/2021	Hon'ble High Court of MP, Jabalpur directed Collector, Narsinghpur to decide representation of petitioners regarding payment of Compensation within 60 days, and no order was passed against POWERGRID to be complied. As per contempt petition Collector failed to comply the order within 60 days, and therefore petitioner moved with contempt petition against District Collector and also made POWERGRID a formal party in the petition.	Case is pending, Next date of hearing is awaited.





Sr. No.	Nature of the matter	Name of the Petitioner/ Appellant/ Complainant	Name of the defendant/ respondent	Forum	Financial claim / impact	Case Number	Brief summary of the facts of the matter	Current status of the matter and the next date of hearing
38	Contempt Petition	Neeraj Kumar Kaurav	Sh. K. Shrikant Thr. CMD POWERGRID & 3 Ors.	Hon'ble High Court of M.P, Jabalpur	Not Quantifiable	Conc. No. 993/2021	Hon'ble High Court of MP, Jabalpur directed Collector, Narsinghpur to decide representation of petitioners regarding payment of Compensation within 60 days, and no order was passed against POWERGRID to be complied. As per contempt petition Collector failed to comply the order within 60 days, and therefore petitioner moved with contempt petition against District Collector and also made POWERGRID a formal party in the petition.	Case is pending, Next date of hearing is awaited.
39	Contempt Petition	Shivendra Singh	Sh. K. Shrikant Thr. CMD POWERGRID & 3 Ors.	Hon'ble High Court of M.P, Jabalpur	Not Quantifiable	Conc. No. 994/2021	Hon'ble High Court of MP, Jabalpur directed Collector, Narsinghpur to decide representation of petitioners regarding payment of Compensation within 60 days, and no order was passed against POWERGRID to be complied. As per contempt petition Collector failed to comply the order within 60 days, and therefore petitioner moved with contempt petition against District Collector and also made POWERGRID a formal party in the petition.	Case is pending, Next date of hearing is awaited.





Sr. No.	Nature of the matter	Name of the Petitioner/ Appellant/ Complainant	Name of the defendant/ respondent	Forum	Financial claim / impact	Case Number	Brief summary of the facts of the matter	Current status of the matter and the next date of hearing
40	Contempt Petition	Kanti Bai	Sh. K. Shrikant Thr. CMD POWERGRID & 3 Ors.	Hon'ble High Court of M.P, Jabalpur	Not Quantifiable	Conc. No. 995/2021	Hon'ble High Court of MP, Jabalpur directed Collector, Narsinghpur to decide representation of petitioners regarding payment of Compensation within 60 days, and no order was passed against POWERGRID to be complied. As per contempt petition Collector failed to comply the order within 60 days, and therefore petitioner moved with contempt petition against District Collector and also made POWERGRID a formal party in the petition.	Case is pending, Next date of hearing is awaited.
41	Contempt Petition	Mradula Devi	Sh. Sanjay Gupta GM, POWERGRID and 2 others	Hon'ble High Court of M.P, Jabalpur	Not Quantifiable	Conc. No. 1216/2021	Hon'ble High Court of MP, Jabalpur directed Collector, Narsinghpur to decide representation of petitioners regarding payment of Compensation within 60 days, and no order was passed against POWERGRID to be complied. As per contempt petition Collector failed to comply the order within 60 days, and therefore petitioner moved with contempt petition against District Collector and also made POWERGRID a formal party in the petition.	Case is pending, Next date of hearing is 20.10.2021





Sr. No.	Nature of the matter	Name of the Petitioner/ Appellant/ Complainant	Name of the defendant/ respondent	Forum	Financial claim / impact	Case Number	Brief summary of the facts of the matter	Current status of the matter and the next date of hearing
42	Contempt Petition	Niraj Singh	Sh. Sanjay Gupta GM, POWERGRID and 2 others	Hon'ble High Court of M.P, Jabalpur	Not Quantifiable	Conc. No. 1217/2021	Hon'ble High Court of MP, Jabalpur directed Collector, Narsinghpur to decide representation of petitioners regarding payment of Compensation within 60 days, and no order was passed against POWERGRID to be complied. As per contempt petition Collector failed to comply the order within 60 days, and therefore petitioner moved with contempt petition against District Collector and also made POWERGRID a formal party in the petition.	Case is pending, Next date of hearing is 20.10.2021.
43	Contempt Petition	Sumitra Mahajan	Sh. Sanjay Gupta GM, POWERGRID and 2 others	Hon'ble High Court of M.P, Jabalpur	Not Quantifiable	Conc. No. 1218/2021	Hon'ble High Court of MP, Jabalpur directed Collector, Narsinghpur to decide representation of petitioners regarding payment of Compensation within 60 days, and no order was passed against POWERGRID to be complied. As per contempt petition Collector failed to comply the order within 60 days, and therefore petitioner moved with contempt petition against District Collector and also made POWERGRID a formal party in the petition.	Case is pending, Next date of hearing is 20.10.2021





Sr. No.	Nature of the matter	Name of the Petitioner/ Appellant/ Complainant	Name of the defendant/ respondent	Forum	Financial claim / impact	Case Number	Brief summary of the facts of the matter	Current status of the matter and the next date of hearing
44	Contempt Petition	Ram Singh	Sh. K Shrikant, CMD POWERGRID and 3 others	Hon'ble High Court of M.P, Jabalpur	Not Quantifiable	Conc. No. 1219/2021	Hon'ble High Court of MP, Jabalpur directed Collector, Narsinghpur to decide representation of petitioners regarding payment of Compensation within 60 days, and no order was passed against POWERGRID to be complied. As per contempt petition Collector failed to comply the order within 60 days, and therefore petitioner moved with contempt petition against District Collector and also made POWERGRID a formal party in the petition.	Case is pending, Next date of hearing is 20.10.2021
45	Contempt Petition	Nandita Mahajan	Sh. Sanjay Gupta GM, POWERGRID and 2 others	Hon'ble High Court of M.P, Jabalpur	Not Quantifiable	Conc. No. 1220/2021	Hon'ble High Court of MP, Jabalpur directed Collector, Narsinghpur to decide representation of petitioners regarding payment of Compensation within 60 days, and no order was passed against POWERGRID to be complied. As per contempt petition Collector failed to comply the order within 60 days, and therefore petitioner moved with contempt petition against District Collector and also made POWERGRID a formal party in the petition.	Case is pending, Next date of hearing is 20.10.2021





Sr. No.	Nature of the matter	Name of the Petitioner/ Appellant/ Complainant	Name of the defendant/ respondent	Forum	Financial claim / impact	Case Number	Brief summary of the facts of the matter	Current status of the matter and the next date of hearing
46	Contempt Petition	Rajni Rajput	Sh. Sanjay Gupta GM, POWERGRID and 2 others	Hon'ble High Court of M.P, Jabalpur	Not Quantifiable	Conc. No. 1221/2021	Hon'ble High Court of MP, Jabalpur directed Collector, Narsinghpur to decide representation of petitioners regarding payment of Compensation within 60 days, and no order was passed against POWERGRID to be complied. As per contempt petition Collector failed to comply the order within 60 days, and therefore petitioner moved with contempt petition against District Collector and also made POWERGRID a formal party in the petition.	Case is pending, Next date of hearing is awaited.
47	Contempt Petition	Pratap Singh	Sh. K Shrikant, CMD POWERGRID and 3 others	Hon'ble High Court of M.P, Jabalpur	Not Quantifiable	Conc. No. 1223/2021	Hon'ble High Court of MP, Jabalpur directed Collector, Narsinghpur to decide representation of petitioners regarding payment of Compensation within 60 days, and no order was passed against POWERGRID to be complied. As per contempt petition Collector failed to comply the order within 60 days, and therefore petitioner moved with contempt petition against District Collector and also made POWERGRID a formal party in the petition.	Case is pending, Next date of hearing 21.10.2021







Appendix 17 - PJTL: On-going material litigation matters including tax disputes.

Sr. No.	Nature of the matter	Name of the Petitioner/ Appellant/ Complainant	Name of the defendant/ respondent	Forum	Financial claim / impact	Case Number	Brief summary of the facts of the matter	Current status of the matter and the next date of hearing
1	REGULATORY	POWERGRID Jabalpur Transmission Limited	Maharashtra State Electricity Distribution	CERC	INR 766.4 Mn Capital Cost resulting into increase in Transmissio n Tariff by 6.38 percent	610/MP/2 020	Petition filed for claiming time overrun of 9 days and increase in transmission Tariff due to cost increment on account of force majeure and change in law	Matter was last listed on 17.09.2021 and CERC vide its order dated 17.09.2021 reserved the order in the matter.
(ii) CR	MINAL PROCEED	INGS	E STATE					





Sr. No.	Nature of the matter	Name of the Petitioner/ Appellant/ Complainant	Name of the defendant/ respondent	Forum	Financial claim / impact	Case Number	Brief summary of the facts of the matter	Current status of the matter and the next date of hearing
1	Writ Petition	Soni Seva Siksha Smiti	POWERGRID	Hon'ble High Court of MP, Jabalpur	Not Quantified	WP NO. 3940/201 8	Case is filed against construction of 765 KV Vindhyachal Jabalpur Pooling T/L for injunction against the construction work by POWERGRID.	Case is pending, Next date of hearing not updated yet.
2	Writ Petition	Ajaykumar Pandey	UOI & Ors	Hon'ble High Court of MP, Jabalpur	Not Quantified	W.P. No. 15430/20 17	Case pertaining to 765 KV D/C Jabalpur T/L filed by Shri Ajay Kumar Pandey for enhancement of Compensation for damages caused during the construction of POWERGRID T/L.	Case is pending, Next date of hearing not updated yet.
3	Writ Petition	Ram Gopal Patel	State of MP & Ors.	Hon'ble High Court of MP, Jabalpur	Not Quantified	WP No. 17865/20 17	Case is pertaining to 765 KV DC Jabalpur Pooing Part- IV filed by Shri Ram Gopal Patel. Prayer for Compensation for damages caused during construction by POWERGRID in the subject land of Petitioner.	Case is pending, Next date of hearing not updated yet.





Sr. No.	Nature of the matter	Name of the Petitioner/ Appellant/ Complainant	Name of the defendant/ respondent	Forum	Financial claim / impact	Case Number	Brief summary of the facts of the matter	Current status of the matter and the next date of hearing
4	Civil Case - Compensation	Rama Agarwal	POWERGRID & Ors	1st Civil Judge, Patan	Not Quantified	RCS A 01/2018	Case filed for payment of compensation for loss of tree and crop in the land of petitioner during the construction activities by POWERGRID.	Case is pending. Next date of hearing is on 08.10.2021
5	Contempt Petition	Saguna Bai	Sh. Anant Dubey, DGM, POWERGRID	Hon'ble High Court of M.P, Jabalpur	Not Quantified	CONC No. 2924/201 9	The Contempt petition filed by the petitioner against the POWERGRID, for the non-compliance of the order dated 09.01.2019 in W.P. 11095/2019, Directing POWERGRID to ascertain compensation & pay thereafter to the petitioner within a period of four weeks. Hence this contempt petition before the Hon'ble High Court, Jabalpur.	Case is pending, Next date of hearing not updated yet.
6	Writ Petition	Ghanshyam Singh Chouhan	UOI & Ors.	Hon'ble High Court of M.P, Jabalpur	Not Quantified	WP No. 6677/202 0,	Petitioner has filed the present petition against the POWERGRID alleging for illegal installation of Electric tower for 132 KV election line on the petitioner land no. 596/3 & without acquisition of lands as per due process of law, therefore the petitioner on dated 03.02.2020 submitted an application before the collector & also before the Land Acquisition officer & POWERGRID bound to comply the provision	Case is pending, Next date of hearing is 01.10.2021.





Sr. No.	Nature of the matter	Name of the Petitioner/ Appellant/ Complainant	Name of the defendant/ respondent	Forum	Financial claim / impact	Case Number	Brief summary of the facts of the matter	Current status of the matter and the next date of hearing
7	Writ Petition	POWERGRID Jabalpur Transmission Limited	State of MP & MKS Minerals	High Court of MP, Jabalpur	Not Quantified	WP No. 22044/2 21	of Right to Fair Compensation & Transparency in Land Acquisition, Rehabilitation & resettlement Rule. And hence prayed before the Hon'ble court H C, Jabalpur that to direct POWERGRID to pay petitioner suitable amount of compensation i.e., 3 times of market value for the land acquired by the POWERGRID. The present writ petition is filed against the impugned order dated 31.08.2021 passed by Hon'ble collector while hearing the representation submitted by M/S MKS Minerals, wherein he passed the order exparte, without hearing the present petitioner. The collector also directed the Regional Officer, Mining Department for the report of the land in question. The present petition is filed to set aside the order dated 31.08.2021 and also to consider the reply dated 10.08.2021 filed by petitioner company	Case is pending, Next date of hearing not updated yet.

LITIGATION PENDING AGAINST THE TRUSTEE

- 1. Hubtown Limited (the "Plaintiff") had filed a case before the High Court of Bombay against the Trustee and its directors (the "Defendants") for having informed the bankers of the Plaintiff regarding the defaults committed by the Plaintiff. The Trustee has stated that the Plaintiff is a guarantor for the debt for which the Trustee is acting as a debenture trustee and in case of defaults, the relevant documents authorize the Trustee to share information about such default to CIBIL/RBI and other creditors. The aggregate amount claimed is ₹ 3,000 million. The matter is currently pending in the Court for settlement.
- 2. SBI Cap Trustee (the "Plaintiff") had filed a suit before the City Civil Court, Bangalore against the Trustee and others (the "Defendants") requiring sale of pledged shares for a particular price by SREI Fund/Investors, for whom the Trustee was acting as the share pledge trustee. The Plaintiff was acting for a consortium of lenders and has residual interest. The aggregate claim amount is Rs. 1,550.3 million. The Branch Manager of SBI along with their counsel submitted to the Court that they are willing to explore settlement. The Court referred the matter for preconciliation efforts. In the afternoon session, our Advocate appeared before the Conciliator. Advocate briefly explained the dispute to the Conciliator. The Plaintiff informed the Conciliator that if Trinity provides the details of the loan transaction and a statement of accounts in relation to the same, this information would help them resolve the dispute quickly. The case is listed next on 30.09.2021 for further conciliation. As no representative was present on behalf of the Company, the Court has recorded that there is no settlement between the parties. The case has been adjourned to October 27, 2021 for the parties to proceed with the litigation. The matter is pending. The matter has now been adjourned to 16.11.2021 for framing of Issues, 23.11.2021 for filing of list of witnesses, 23.11.2021 for filing of affidavit of evidence by SBI, 07.12.2021 for cross examination of witnesses of SBI, 14.12.2021 for filing of affidavit of evidence by Trinity and 21.12.2021 for cross examination of witnesses of Trinity.
- 3. Balmer Lawrie and Company Limited and another (the "Plaintiffs") had filed a petition before the Calcutta High Court against the Trustee and certain others (the "Defendants") challenging the validity of the sale transaction of 1,48,20,000 shares in Transafe Services Limited by the Defendant to the Plaintiff. The Plaintiffs have inter alia sought (a) the recovery of consideration received by the Defendants for the allegedly void contract being ₹ 237.12 million and (b) interest at the rate of 18% per annum on the decretal amount. The success of the Petitioner against the Trustee in the instant petition being agitated is remote. The matter is currently pending.
- 4. Loancore Servicing Solutions Private Limited (the "Petitioner") had filed a Company petition no. 293/59/ND/2019 before the National Company Law Tribunal ("NCLT"), Principal Bench at New Delhi against the Religare Enterprise Limited and others including the Trustee (the "Respondents") alleging that the Respondents sold the shares of the Religare Enterprise Limited under the dominion and control of the Petitioners to Respondent no. 3-5. It is further alleged that the Trustee appropriated the shares and had transferred them to the Respondents nos. 3 to 5. It is furthermore alleged that the pledged shares had been sold to consciously deprive the Petitioner of its rights and to facilitate an illegal takeover of Respondent

- no. 1 by the Trustee through Respondent no.5 acting in concert. The alleged damages claim amount is ₹ 700 million is against the Respondent nos. 2 to 5. The NCLT has refused to pass any interim orders as asked by the Petitioner. The Petitioners has failed to produce any evidence or otherwise establish that it has any form of contractual privity or other relationship of any manner with the Trustee and therefore has absolutely no locus to make any claims against the Trustee. The success of the Petitioner against the Trustee in the instant petition being agitated is remote. However, as the petition is pending before the NCLT, Delhi. The next date of hearing is November 17, 2021. No hearing took place on last occasion.
- 5. Future Corporate Resources Limited (FCRL) In the matter of FCRL ESOP Trust, SEBI Adjudicating Officer has passed an order dated the February 3, 2021, on the ground of insider trading against eight persons including FCRL Employees Trust of which ITSL is a trustee. FCRL along with FCRL Employee Welfare Trust has been jointly and severally directed to disgorge an amount of ₹ 2, 75, 68,650/-. ITSL has submitted that ITSL as a trustee has acted on the instructions of the committee and not liable for insider trading and has not gained or received any amount. ITSL and FCRL Employee Welfare Trust are separate. All the said persons have filed an appeal before SAT against the said SEBI Order dated the February 3, 2021. SAT has given the next date of hearing in the month of November on November 9, 2021. The matter is sub-judice.